Statistics in focus

POPULATION AND SOCIAL CONDITIONS

THEME 3 - 7/2000

Contents

Different models of funding social protection3

Gross and net earnings of employees in manufacturing industry (in ECU)......6



Manuscript completed on: 12.05.2000 ISSN 1024-4352 Catalogue number: CA-NK-00-007-EN-C Price in Luxembourg per single copy (excl. VAT): EUR 6

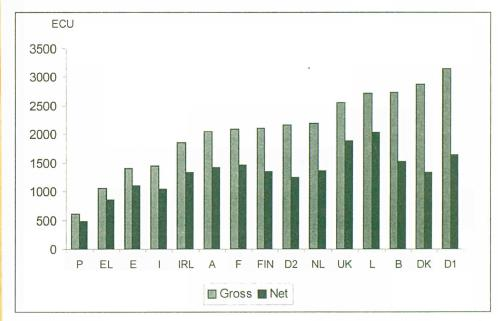
© European Communities, 2000

Net earnings in the European Union – 1998

Ana NOBRE

Differences in earnings between EU countries tend to be reduced after deductions of taxes and social security contributions

Net earnings represent that part of remuneration that employees can actually spend. Compared with gross earnings, net earnings do not include either social security contributions or taxes but include family allowances. The net earnings depend on the family situation. The statistics on net earnings presented here consider four family types: a single employee with an average salary, a couple without children with two average salaries, a couple with two children and one average salary.



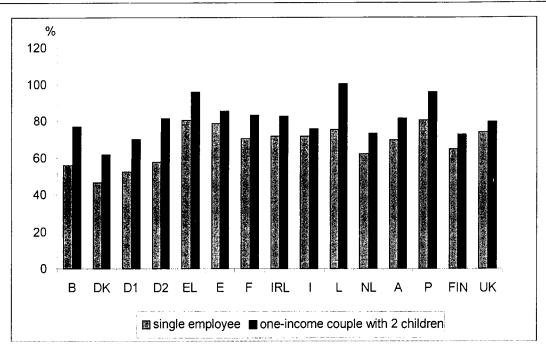
NL: 1994, I: 1995

Figure 1: Monthly gross and net earnings of a single employee in manufacturing industry, 1998

In 1998, the average gross monthly earnings of a single employee in manufacturing industry ranged from 3156 ECU in Germany (old Länder) to 603 ECU in Portugal, that is a ratio of 5 to 1. In terms of net earnings, i.e. after deduction of taxes and social security contributions, this ratio is 3 to 1: 1645 ECU for Germany and 486 ECU for Portugal. In terms of PPS, the ratio is only 2 to 1 (see page 5).

Figures for the **Federal Republic of Germany** as it existed until 3rd October 1990 (preunification) and the new Länder of Germany (including East Berlin) are presented separately as **D1** (old Länder) **and D2** (new Länder).

In 1998, net earnings represented 47% to 81% of the gross earnings in the EU for a single worker with an average salary



NL: 1994, I: 1995

Figure 2: Net earnings as proportion of gross earnings, in manufacturing industry 1998

Salary deductions (total taxes and social security contributions) vary between the EU countries. In 1998, the lowest deductions were in Greece and Portugal for a single employee in manufacturing industry. There, the net earnings represented 81% of the gross earnings, while in Denmark and Germany (old Länder) they represented 47% and 52% respectively.

In the case of a couple with two children and two average salaries, Luxembourg was the country where this type of family has the lowest deductions, followed by Greece and Ireland. A couple with two salaries without children has the highest net earnings compared with the gross earning in Greece (84.3%) and in Ireland (80.2%). In Denmark the same family pays more than 50% in taxes and social security contributions

The smallest gap between gross and net earnings is for a one-income couple with children. In Luxembourg in this type of family the gross and net earnings are similar, because the social security contributions paid by employees are compensated by family allowances. A similar situation exists in Greece and Portugal where the net earnings represented 96% of the gross earnings in 1998.

Portugal and Italy are the only countries where net earnings expressed as a percentage of gross earnings are higher for a single employee than for a two-income couple with two children.

The highest share of taxes and social security contributions are in those countries with the highest gross earnings. As a consequence, net earnings differ less between countries than gross earnings.

Net earnings in families with children and one salary were increased significantly by family allowances in Greece (more than 15%) and in Austria (12%), Portugal (11%) and Luxembourg (10%).

In Italy and Ireland however, a one-income couple with two children would set net earnings rise by only 2% and 4% respectively, as a result of allowances.

Only in Greece can couples without children benefit from family allowances, which are equivalent to 5% of the gross earnings.



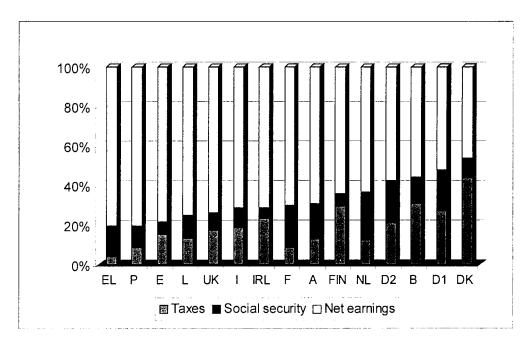
Income taxes paid: major disparities among the EU countries

The level of personal income tax paid differs considerably among the EU countries. In 1998, single employees with average earnings in manufacturing industry paid the highest taxes in Denmark (44%) followed by Belgium (31%) and Finland (30%). By contrast, in Greece the income tax paid by single employees was at 4%.

The family situation has a considerable effect on the percentage of taxes paid. Among couples with two children, those with two wage-earners usually pay more taxes than those with only one. However this tendency is not observed in Ireland, Austria, Finland and United Kingdom.

In 1998, a one-income couple with two children paid almost no taxes in France (0.3%) and Luxembourg (0%), while an unmarried employee paid 8% in France or 13,0% in Luxembourg. In Greece, Austria, the United Kingdom and Finland the taxes paid were almost the same in both family circumstances, but couples could profit from family benefit allowances.

It is in France and Luxembourg that having children has the strongest effect in reducing taxes for families with two earnings. In the other countries the presence of children is not a factor contributing to a significant reduction in the taxes in the families where both members of the couple have a salary.



NL: 1994, 1:1995

Figure 3: Proportion of income tax and social security contributions for a single employee in manufacturing industry, 1998



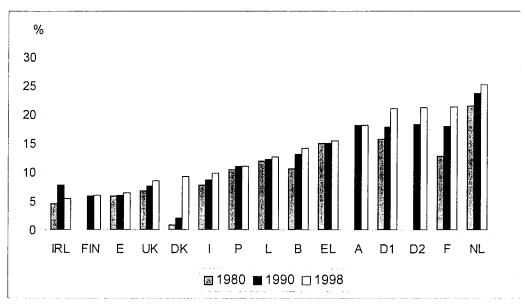
Different models of funding social protection

The proportion of social security contributions paid by employees varies considerably between the EU countries. Spain, Ireland and Finland are the countries where in 1998 employees paid the lowest social security contributions (about 6%). The highest social security contributions were paid in France and Germany, where a single employee in manufacturing industry contributed 21% of his gross salary, followed by Austria with 18%.

The level of social security contributions does not depend on the family situation in the families examined above.

Between 1980 and 1998, the proportion of social security contributions in all countries remained stable or rose slightly. Ireland was the only country where a noticeable reduction between 1990 and 1998 of the proportion of social security contributions paid by the employees was detected (figure 4).

In Denmark, a new contribution called "Labour market contribution" was introduced in 1994 to finance sickness, unemployment and vocational training insurance; it explains the increase in social security contributions between 1990 and 1998 in this Member State.



NL: 1994, I: 1995, instead of 1998

Figure 4: Employee's social security contributions in manufacturing industry (%)

According to ESSPROS (European System of integrated Social protection statistics), in 1997 for EU-15 as a whole, the main sources funding the social protection system were social contributions which accounted for 62.4% of total receipts, followed by tax-funded general government contributions (32.4%). Social contributions are paid partly by employers and partly by the protected persons (employees, self-employed, pensioners and others).

The systems for funding social protection vary considerably between countries. In some countries with lower social security contributions (either on the employee's side or the employer's) the social protection system is financed mainly through taxes (for example Ireland and Denmark).

Looking at manufacturing industry, The Netherlands, France, Germany and Austria show the highest proportion of employee's social security contributions. According to ESSPROS which covers social security contributions in any activities and are paid by employers, employees, pensioners, etc., The Netherlands, France and Germany are also among countries where the proportion of the funding derived from social contributions is high.

Further information on this topic may be found in Statistics in Focus, Theme 3 - 2/2000 "Social protection in Europe").



Table 1: Average monthly earnings of employees in manufacturing industry, 1998

	В	DK	D1	D2	EL	E	F	IRL		L	NL	Α	P	FIN	UK
						Singl	le work	er, avei	rage sa	lary					
Gross earnings (PPS)	2761	2266	2989	2048	1285	1724	1994	1895	1821	2682	2069	1957	845	1862	2272
Taxes(%)	30.6	43.6	26.9	21.2	3.8	15.1	8.5	23.1	18.6	13.0	11.8	12.8	8.5	28.0	17.5
Social security(%)	13.5	9.9	21.0	21.2	15.6	6.4	20.8	5.4	9.9	12.0	23.6	17.8	11.0	7.6	8.7
Family allowances(%)															
Net earnings(%)	55.9	46.6	52.1	57.6	80.6	78.5	70.7	71.5	71.5	75.0	61.9	69.4	80.5	64.3	73.8
Net earnings (PPS)	1521	1248	1488	1124	1083	1344	1360	1334	1303	1969	1280	1344	681	1147	1591
					Sin	gle wor	ker, 80	% of th	e avera	ge sala	ry				
Gross earnings (PPS)	2209	1813	2391	1638	1028	1379	1595	1516	1457	2146	1655	1566	676	1489	1818
Taxes(%)	27.6	41.3	23.5	17.6	3.2	13.4	6.7	17.4	16.3	9.2	6.2	9.8	6.5	26.0	16.2
Social security(%)	13.5	10.2	21.0	21.2	15.6	6.4	20.8	5.1	9.9	12.0	26.2	17.8	11.0	6.0	8.3
Family allowances(%)															
Net earnings(%)	58.9	48.4	55.5	61.2	81.2	80.2	72.5	77.5	7 3.8	78.8	65.3	72.4	82.5	68.0	75.5
Net earnings (PPS)	1302	878	13.27	1002	834	1106	1157	1175	1075	1691	1081	1134	558	1009	1372
					Sing	jle worl	ker, 125	5% of th	ne avera	age sala	ary				
Gross earnings (PPS)	3452	2833	3737	2560	1606	2155	2493	2368	2277	3353	2586	2447	1057	2327	2840
Taxes(%)	34.0	46.8	30.7	24.5	4.2	17.0	10.9	27.7	21.0	17.4	17.4	15.3	11.5	32.4	18.6
Social security(%)	13.5	9.6	19.4	21.2	15.6	6.4	19.7	5.7	9.9	12.0	20.4	17.8	11.0	6.0	8.9
Family allowances(%)		0.0				.		• • • • • • • • • • • • • • • • • • • •	0.0					0.0	
Net earnings(%)	52.7	43.6	49.9	54.3	80.2	76.6	69.4	66.6	69.1	70.6	59.0	66.9	77.5	61.6	72.4
Net earnings (PPS)	1818	1236	1863	1390	1287	1651	1729	1578	1574	2366	1526	1637	819	1429	2057
					Coupl	e witho	ut child	dren, tw	o aver	age sala	aries				
Gross earnings (PPS)	5179	4385	5209	3781	2570	3447	3988	3578	3314	4697	3739	3643	1691	3570	4088
Taxes(%)	31.0	43.3	25.0	20.0	4.9	15.1	8.5	14.5	22.9	9.3	9.3	12.0	17.5	27.5	16.1
Social security(%)	13.5	10.0	21.0	21.2	15.6	6.4	20.8	5.3	10.0	12.0	24.7	17.8	11.0	7.6	8.5
Family allowances(%)	10.0	10.0	21.0	21.2	5.0	0.1	20.0	0.0	10.0	12.0	4 -7.7	17.0	11.0	,.0	0.0
Net earnings(%)	55.5	46.7	54.0	61.3	84.5	78.5	70.7	80.2	67.1	78.6	63.5	70.3	71.5	64.9	75.4
Net earnings (PPS)	2877	2050	2814	2319	2171	2706	2819	2867	2225	3694	2375	2559	1209	2318	3080
,															
					•	with t		dren, tv	vo aver	age sal	aries				
Gross earnings (PPS)	5179	4385	5209	3781	2570	3447	3988	3578	3314	4697	3739	3643	1691	3570	4088
Taxes(%)	29.7	43.3	24.7	19.7	4.9	14.0	5.3	14.5	22.3	5.0	9.8	12.0	16.5	27.5	16.1
Social security(%)	13.5	10.0	21.0	21.2	15.6	6.4	20.8	5.3	10.0	12.0	25.9	17.8	11.0	7.6	8.5
Family allowances(%)	4.2	3.9	4.1	5.6	7.5		2.5	2.3		6.9	3.9	7.0	5.8	4.8	3.0
Net earnings(%)	61.0	50.6	58.4	64.7	87.0	79.6	76.4	82.5	67.7	90.0	65.7	77.3	7 8.3	69.7	78.4
Net earnings (PPS)	3161	2219	3040	2447	2235	2744	3048	2950	2244	4225	2455	2815	1323	2489	3203
					С	ouple v	vith two	childr	en, one	salary					
Gross earnings (PPS)	2761	2382	2989	2048	1285	1724	1994	2169	2030	2682	2069	2165	845	1989	2463
Taxes(%)	17.3	36.1	16.1	7.6	3.8	8.5	0.4	15.5	16.9	0.0	6.6	12.7	4.5	28.9	16.6
Social security(%)	13.5	9.7	21.0	21.2	15.6	6.4	20.8	5.6	9.9	12.0	24.7	17.8	11.0	7.7	8.8
Family allowances(%)	7.9	7.1	7.1	10.3	15.0		4.9	3.8	2.3	12.1	7.0	11.8	11.5	8.6	5.0
Net earnings(%)	77.0	61.4	70.0	81.5	95.6	85.1	83.8	82.7	75.5	100.1	73.0	81.4	96.0	72.1	79.6
Net earnings (PPS)	2127	1462	2091	1669	1228	1467	1671	1794	1533	2685	1510	1762	812	1434	1959

NL: 1994, I: 1995

The levels of gross and net earnings are expressed in PPS (Purchasing Power Standard) to allow the elimination of differences in price levels between countries. PPS are obtained by means of a conversion rate called Purchasing Power Parity (PPPs). The PPPs are the rates of currency conversion that equalise the purchasing power of different currencies. This means, that a given sum of money, when converted into different currencies at the PPP rates, will allow to buy the same basket of goods and services in all countries.



Table 2: Gross earnings of employees in manufacturing industry (ECU)

	B	DK	D1	D2	EL	E	F	IRL		Α	P	FIN	UK
						Sing	jle worke	r					
1996	2636	2748	3123	2093	995	1331	2064	1672	2692	2028	580	2108	1815
1997	2638	2739	3078	2103	1095	1360	2051	1866	2681	2009	595	2104	2234
1998	2723	2875	3156	2163	1061	1405	2099	1865	2716	2053	603	2175	2558
					Single w	orker, 80	% of the	average s	alary				
1996	2108	2198	2499	1674	796	1065	1651	1337	2154	1622	464	1686	1452
1997	2110	2191	2462	1683	876	1088	1641	1493	2144	1607	476	1683	1788
1998	2179	2300	2524	1730	849	1124	1679	1492	2173	1643	483	1740	2047
	:				Single w	orker, 125	% of the	average	salary				
1996	3294	3434	3904	2616	1244	1664	2580	2090	3366	2534	724	2635	2268
1997	3298	3424	3848	2629	1369	1700	2563	2333	3351	2512	744	2630	2793
1998	3404	3594	3945	2703	1327	1756	2624	2330	3395	2567	754	2719	3198
				Co	uple with	out child	ren, two	averages	salaries				
1996	4927	5306	5406	3867	1990	2662	4128	3133	4654	3778	1159	4040	3256
1997	4939	5298	5354	3881	2191	2720	4101	3380	4691	3741	1190	4030	4025
1998	5109	5562	5499	3992	2122	2810	4198	3520	4757	3822	1207	4171	4603
				Co	uple with	two child	iren, two	averages	salaries				
1996	4927	5306	5406	3867	1990	2662	4128	3133	4654	3778	1159	4040	3256
1997	4939	5298	5354	3881	2191	2720	4101	3380	4691	3741	1190	4030	4025
1998	5109	5562	5499	3992	2122	2810	4198	3520	4757	3822	1207	4171	4603
					Couple	e with two	childre	n, one sal	ary				
1996	2636	2910	3123	2093	995	1331	2064	1881	2692	2239	580	2257	1974
1997	2638	2893	3078	2103	1095	1360	2051	2100	2681	2218	595	2257	2426
1998	2723	3022	3156	2163	1061	1405	2099	2134	2716	2272	603	2324	2773

Table 3: Net earnings of employees in manufacturing industry (ECU)

	В	DK	D1	D2	EL	E	F	IRL	L	Α	Р	FIN	UK
			·			Sing	jie worke	er					
1996	1488	1307	1656	1235	806	1048	1440	1148	1970	1438	472	1324	1329
1997	1481	1291	1603	1212	884	1068	1438	1309	1951	1401	479	1357	1631
1998	1522	1338	1645	1245	856	1103	1484	1333	2038	1426	486	1399	1888
					Single w	vorker, 80	% of the	averages	salary				
1996	1270	1087	1409	1049	650	860	1181	995	1663	1196	387	1117	1089
1997	1254	1075	1365	1030	712	873	1180	1133	1649	1169	393	1144	1336
1998	1284	1114	1400	1058	689	902	1218	1156	1712	1190	398	1179	1545
					Single w	orker, 12	5% of the	average	salary				
1996	1783	1523	1922	1457	1000	1280	1764	1333	2308	1740	561	1577	1628
1997	1747	1510	1911	1427	1098	1302	1764	1520	2283	1687	576	1620	1999
1998	1793	1568	1967	1467	1063	1345	1820	1552	2397	1718	585	1669	2316
i				С	ouple with	hout child	lren, two	averages	salaries				
1996	2636	2536	2974	2329	1784	2095	2879	2202	3601	2711	829	2561	2438
1997	2761	2508	2892	2283	1851	2137	2876	2458	3603	2639	839	2624	3000
1998	2837	2600	2971	2449	1793	2206	2968	2821	3741	2685	863	2708	3468
				Co	ouple with	two child	dren, two	averages	salaries				
1996	2925	2735	3199	2553	1733	2117	3113	2276	4145	2988	868	2768	2540
1997	3050	2711	3133	2524	1906	2159	3112	2475	4140	2909	918	2826	3121
1998	3118	2815	3210	2584	1846	2237	3208	2902	4279	2954	944	2908	3606
					Coupl	e with two	o childre	n, one sa	ary				
1996	1974	1802	2211	1738	955	1131	1729	1499	2655	1873	517	1604	1563
1997	1965	1793	2166	1729	1048	1152	1708	1756	2645	1819	570	1636	1910
1998	2098	1854	2207	1762	1015	1196	1759	1765	2719	1848	579	1675	2206

> ESSENTIAL INFORMATION - METHODOLOGICAL NOTES

Net earnings are calculated from gross earnings, after deduction of taxes and social security contributions payable by employees and, where appropriate, after addition of family allowances.

The calculations of net earnings are based on the average earnings of the total number of employees in the manufacturing industry.

Gross earnings comprise the remuneration in cash paid on a regular basis. The data has been adjusted to take account of bonuses not paid regularly in each pay period.

Taxes include taxes on earned income. They are calculated on the assumption that gross earnings represent the only source of income and there are no special grounds for tax relief other than those associated with the family situation laid down in the standard cases selected. Indirect taxes are thus not taken into account.

Social security contributions are calculated on the basis of the employee contribution rates laid down by law or collective agreement and which are deducted by the employer.

Family allowances are those for dependent children taken together with other allowances for which the worker is entitled, irrespective of who pays them. Social welfare benefits are not included in these allowances.

Figures for the **Federal Republic of Germany** as it existed until 3rd October 1990 (pre-unification) and the new Länder of Germany (including East Berlin) are presented separately as **D1** (old Länder) **and D2** (new Länder) owing to the difference in the level of earnings between the former Federal territory and the new Länder and East Berlin.

Until further notice, data for Sweden are not available.

In the absence of a survey on net earnings Eurostat has tried, in co-operation with the appropriate statistical services in the Member States, to quantify as accurately as possible by means of estimates the levels of and trends in the net earnings of manual workers and starting - 1992 - of total employees in the manufacturing industry (NACE D).

The data presented here form the outcome of calculations based on gross average earnings taken from Eurostat harmonised earnings statistics. Certain assumptions have been made and thus the figures must be interpreted with caution. The calculations do not take into account the existence of other taxes or social benefits.

Data for manual workers by gender are also available. These statistics with complete methodology may be consulted from Eurostat's New Cronos database accessible via Eurostat datashops.

The Statistics in Focus on *Net earnings in the European Union 1998* was produced with the help of Mrs. Malgorzata Dziembala, a doctoral student from the University of Economics in Katowice, Poland.



Further information:

Language required: ☐ DE ☐ EN ☐ FR

Databases

New Cronos, Domain Earning

BELGIQUE/BELGIË	DANMARK	DEUTSCHLAND	ESPAÑA	FRANCE	ITALIA – Roma
urostat Data Shop ruxelles/Brussel lanistat Belgique	DANMARKS STATISTIK Bibliotek og Information Eurostat Data Shop	STATISTISCHES BUNDESAMT Eurostat Data Shop Berlin Otto-Braun-Straße 70-72	INE Eurostat Data Shop Paseo de la Castellana, 183 Oficina 009	INSEE Info Service Eurostat Data Shop 195, rue de Bercy	ISTAT Centro di Informazione Statistic Sede di Roma, Eurostat Data Sh
4 Rue du Commerce	Sejrøgade 11 DK-2100 KØBENHAVN Ø	D-10178 BERLIN Tel. (49-30) 23 24 64 27/28	Entrada por Estébanez Calderón E-28046 MADRID	Tour Gamma A F-75582 PARIS CEDEX 12	Via Cesare Balbo, 11a I-00184 ROMA
ndelsstraat 124 1000 BRUXELLES / BRUSSEL	Tel. (45-39) 17 30 30	Fax (49-30) 23 24 64 30	Tel. (34-91) 583 91 67	Tel. (33-1) 53 17 88 44	Tel. (39-06) 46 73 31 02/06
(32-2) 234 67 50 x (32-2) 234 67 51	Fax (45-39) 17 30 03 E-Mail: bib@dst.dk	E-Mail: datashop@statistik-bund.de	Fax (34-91) 579 71 20 E-Mail: datashop.eurostat@ine.es	Fax (33-1) 53 17 88 22 E-Mail: datashop@insee.fr	Fax (39-06) 46 73 31 01/07 E-Mail: dipdiff@istat.it
Mail: datashop@planistat.be	2 man on Godin	Table 1 of the latest			
ITALIA – Milano	LUXEMBOURG	NEDERLAND	NORGE	PORTUGAL	SCHWEIZ/SUISSE/SVIZZE
AT	Eurostat Data Shop Luxembourg	STATISTICS NETHERLANDS	Statistics Norway	Eurostat Data Shop Lisboa	Statistisches Amt des Kantons
icio Regionale per la Lombardia rostat Data Shop	BP 453 L-2014 LUXEMBOURG	Eurostat Data Shop-Voorburg po box 4000	Library and Information Centre Eurostat Data Shop	INE/Serviço de Difusão Av. António José de Almeida, 2	Zürich, Eurostat Data Shop Bleicherweg 5
Fieno 3 123 MILANO	4, rue A. Weicker L-2721 LUXEMBOURG	2270 JM VOORBURG Nederland	Kongens gate 6 P. b. 8131, dep.	P-1000-043 LISBOA Tel. (351-21) 842 61 00	CH-8090 Zürich Tel. (41-1) 225 12 12
(39-02) 8061 32460	Tel. (352) 43 35 22 51	Tel. (31-70) 337 49 00	N-0033 OSLO	Fax (351-21) 842 63 64	Fax (41-1) 225 12 99
(39-02) 8061 32304 nail: mileuro@tin.it	Fax (352) 43 35 22 221 E-Mail: dslux@eurostat.datashop.lu	Fax (31-70) 337 59 84 E-Mail: datashop@cbs.nl	Tel. (47-22) 86 46 43 Fax (47-22) 86 45 04	E-Mail: data.shop@ine.pt	E-Mail: datashop@zh.ch Internetadresse:
iai. mieurowin.it	L-Wall, dsidx@ediostal.datashop.id	L-Wall. datashop@cos.hi	E-Mail: datashop@ssb.no		http://www.zh.ch/statistik
SUOMI/FINLAND	SVERIGE	UNITED KINGDOM	UNITED KINGDOM	UNITED STATES OF AMERICA	7
ostat Data Shop Helsinki	STATISTICS SWEDEN	Eurostat Data Shop	Eurostat Data Shop	HAVER ANALYTICS	
stokirjasto tiosoite: PL 2B	Information service Eurostat Data Shop	Enquiries & advice and publications	Electronic Data Extractions, Enquiries & advice - R.CADE	Eurostat Data Shop 60 East 42nd Street	
rntiosoite: Työpajakatu 13 B, 2 krs	Karlavägen 100 - Box 24 300	Office for National Statistics	Unit 1L Mountjoy Research Centre	Suite 3310	
-00022 Tilastokeskus (358-9) 17 34 22 21	S-104 51 STOCKHOLM Tel. (46-8) 50 69 48 01	Customers & Electronic Services Unit 1 Drummond Gate - B1/05	University of Durham UK - DURHAM DH1 3SW	USA-NEW YORK, NY 10165 Tel. (1-212) 986 93 00	
(358-9) 17 34 22 79 osti datashop.tilastokeskus@tilastokesku:	Fax (46-8) 50 69 48 99	UK-LONDON SW1V 2QQ	Tel: (44-191) 374 7350 Fax: (44-191) 384 4971	Fax (1-212) 986 58 57 E-Mail: eurodata@haver.com	
netadresse: //www.tilastokeskus.fi/tk/kk/datashop.htm	URL: http://www.scb.se/info/datashop/		E-Mail: r-cade@dur.ac.uk	E-Iviali. eurodata@naver.com	
	eudatasnop.asp	E-Mail. eurostat.datashop@ons.gov.uk	URL; http://www-rcade.dur.ac.uk		
dia Support Eurostat (for profes th Building Office A3/48 • L-2920 L	sional journalists only). uxembourg • Tel. (352) 4301 33408 • Fax	(352) 4301 32649 • e-mail: eurostat-media	asupport@cec.eu.int		
ease visit our web site	at www.europa.eu.int/comr	ice for Official Publication	s of the European Comm		
ease visit our web site a list of worldwide sales (lie Mercier – L-2985 Luxembourg (352) 2929 42118 Fax (352) 2929 rnet Address http://eur-op.eu.in/	outlets is available at the Off BELGIQUE/BE PORTUGAL – PORTUGAL – EESTI – HRVA	ice for Official Publication: :LGIÉ – DANMARK – DEUTSCHLAND – SUOMI/FINLAND – SVERIGE – UNITEC :TSKA – MAGYARORSZÁG – MALTA – I	s of the European Comm GREECE/ELLADA – ESPAÑA – FRAI D KINGDOM – ISLAND – NORGE – SC POLSKA – ROMÂNIA – RUSSIA – SLO	unities. ICE – IRELAND – ITALIA – LUXEMBOU CHWEIZ/SUISSE/SVIZZERA – BALGARIJ VAKIA – SLOVENIA – TÜRKIYE – AUST	IA – CESKÁ REPUBLIKA – CYPR
list of worldwide sales (ue Mercier – L-2985 Luxembourg . (352) 2929 42118 Fax (352) 2929 arnet Address http://eur-op.eu.int/ nail: info.info@cec.eu.int	outlets is available at the Off BELGIQUE/BE PORTUGAL – EESTI – HRVA ISRAÊL – JAPA	ice for Official Publication: ILGIË – DANMARK – DEUTSCHLAND – SUOMI/FINLAND – SVERIGE – UNITED	s of the European Comm GREECE/ELLADA - ESPAÑA - FRAI D KINGDOM - ISLAND - NORGE - SU POLSKA - ROMÂNIA - RUSSIA - SLO H KOREA - THAILAND - UNITED STA Please send me a fi	unities. ICE – IRELAND – ITALIA – LUXEMBOU HWEIZISUISSE/SVIZZERA – BALGARIJ IVAKIA – SLOVENIA – TÜRKIYE – AUST TES OF AMERICA ee copy of 'Eurostat Mini-Gu	IA - CESKÁ REPUBLIKA - CYPR RALIA - CANADA - EGYPT - INI
ease visit our web site a list of worldwide sales (ie Mercier – L-2985 Luxembourg (352) 2929 42118 Fax (352) 2929 smet Address http://eur-op.eu.int/ iail: info.info@cec.eu.int	outlets is available at the Off BELGIQUE/BE PORTUGAL – PORTUGAL – EESTI – HRVA	ice for Official Publication: :LGIÉ – DANMARK – DEUTSCHLAND – SUOMI/FINLAND – SVERIGE – UNITEC :TSKA – MAGYARORSZÁG – MALTA – I	s of the European Comm GREECE/ELLADA – ESPAÑA – FRAI D KINGDOM – ISLAND – NORGE – ST POLSKA – ROMÂNIA – RUSSIA – SLC H KOREA – THAILAND – UNITED STA Please send me a fr containing a selectic Language required:	unities. ICE - IRELAND - ITALIA - LUXEMBOU CHWEIZ/SUISSES/SIZZERA - BALGARIJ VAKIA - SLOVENIA - TÜRKIYE - AUST TES OF AMERICA EE COPY OF 'Eurostat Mini-Gu on of Eurostat products and s DE	IA – CESKÁ REPUBLIKA – CYPR RALIA – CANADA – EGYPT – INI Jide' (catalogue services)
ease visit our web site ist of worldwide sales of the Mercier – L-2985 Luxembourg (352) 2929 42118 Fax (352) 2925 rotet Address http://eur-op.eu.int/ail: info.info@cec.eu.int	putlets is available at the Off 142709 Portugal – EESTI – HRVA ISRAÉL – JAPA O Statistics in focus (from 1.*	ice for Official Publication: LGIË – DANMARK – DEUTSCHLAND – SUOMI/FINLAND – SVERIGE – UNITEC LTSKA – MAGYARORSZÄG – MALTA – I AN – MALAYSIA – PHILIPPINES – SOUT	s of the European Comm GREECE/ELLADA - ESPAÑA - FRAIO POLSKA - ROMÂNIA - RUSSIA - SLC H KOREA - THAILAND - UNITED STA Please send me a fr containing a selectic Language required: I would like a free su	unities. ICE - IRELAND - ITALIA - LUXEMBOU SHWEIZ/SUISSES/SIZZERA - BALGARIJ VAKIA - SLOVENIA - TÜRKIYE - AUST TES OF AMERICA ee copy of 'Eurostat Mini-Gu on of Eurostat products and s	IA - CESKÁ REPUBLIKA - CYPR RALIA - CANADA - EGYPT - IN Jide' (catalogue services)
ease visit our web site ist of worldwide sales of the Mercier – L-2985 Luxembourg (352) 2929 42118 Fax (352) 2925 rotet Address http://eur-op.eu.int/ail: info.info@cec.eu.int	outlets is available at the Off 142709 14709 16r/general/s-ad.htm BELGIQUE/BE PORTUGAL - EESTI - HRVA ISRAÉL - JAPA BERGIQUE/BE PORTUGAL - EESTI - HRVA ISRAÉL - JAPA	ice for Official Publication: LGIË – DANMARK – DEUTSCHLAND – SUOMI/FINLAND – SVERIGE – UNITEC LTSKA – MAGYARORSZÄG – MALTA – I AN – MALAYSIA – PHILIPPINES – SOUT	s of the European Comm GREECE/ELLADA – ESPAÑA – FRAI O KINGDOM – ISLAND – NORGE – ST POLISKA – ROMÂNIA – RUSSIA – SLC H KOREA – THAILAND – UNITED STA Please send me a fr containing a selectic Language required: I would like a free su letter on Eurostat pr	unities. ICE - IRELAND - ITALIA - LUXEMBOU CHWEIZ/SUISSESSIVIZZERA - BALGARIJ NAKIA - SLOVENIA - TÜRKIYE - AUST TES OF AMERICA ee copy of 'Eurostat Mini-Gu on of Eurostat products and s	IA - CESKÁ REPUBLIKA - CYPR RALIA - CANADA - EGYPT - IN Jide' (catalogue services)
ease visit our web site as ist of worldwide sales of the Mercier – L-2985 Luxembourg (352) 2929 42118 Fax (352) 2929 and Address http://eur-op.eu.in/lail:info.info@cec.eu.int Ord Ould like to subscribe to the Data Shop and sales.	putlets is available at the Off 142709 Portugal – EESTI – HRVA ISRAÉL – JAPA O Statistics in focus (from 1.*	ice for Official Publication: LIGIÉ – DANMARK – DEUTSCHLAND – SUDMIFINLAND – SVERIGE – UNITA TSKA – MAGYARORSZÁG – MAITA – AN – MALAYSIA – PHILIPPINES – SOUT 1.2000 to 31.12.2000): ove)	s of the European Comm GREECE/ELLADA - ESPAÑA - FRAI D KINGDOM - ISLAND - NORGE - SI POLSKA - ROMÂNIA - RUSSIA - SLC H KOREA - THAILAND - UNITED STA Please send me a fr containing a selectic Language required: I would like a free su letter on Eurostat pr Language required:	unities. ICE - IRELAND - ITALIA - LUXEMBOU CHWEIZ/SUISSE/SVIZZERA - BALGARIJ VAKIA - SLOVENIA - TÜRKIYE - AUST TES OF AMERICA ee copy of 'Eurostat Mini-Gu on of Eurostat products and s DE	IA - CESKÁ REPUBLIKA - CYPF RALIA - CANADA - EGYPT - IN Jide' (catalogue services)
st of worldwide sales of the sa	putlets is available at the Off 142709 142709 1471	ice for Official Publication: LIGIÉ – DANMARK – DEUTSCHLAND – SUDMIFINLAND – SVERIGE – UNITA TSKA – MAGYARORSZÁG – MAITA – AN – MALAYSIA – PHILIPPINES – SOUT 1.2000 to 31.12.2000): ove)	s of the European Comm GREECE/ELLADA - ESPAÑA - FRAI D KINGDOM - ISLAND - NORGE - SO POLSKA - ROMÂNIA - RUSSIA - SLO H KOREA - THAILAND - UNITED STA Please send me a fr containing a selection Language required: I would like a free so letter on Eurostat pr Language required: Mr	unities. ICE - IRELAND - ITALIA - LUXEMBOU CHWEIZ/SUISSE/SVIZZERA - BALGARIJ VAKIA - SLOVENIA - TÜRKIYE - AUST TES OF AMERICA ee copy of 'Eurostat Mini-Gu on of Eurostat products and s DE	IA - CESKÁ REPUBLIKA - CYPF RALIA - CANADA - EGYPT - IN Jide' (catalogue services)
ease visit our web site ist of worldwide sales of the Mercier – L-2985 Luxembourg (352) 2929 42118 Fax (352) 2929 42118 Fax (352) 2929 in the Address http://eur-op.eu.int/ail: info.info@cec.eu.int Ord ould like to subscribe to the Data Shop and sale Formula 1: All 9 the Paper:	putlets is available at the Off 142709 142709 15719 16720 1	ice for Official Publication: LIGIÉ – DANMARK – DEUTSCHLAND – SUDMIFINLAND – SVERIGE – UNITA TSKA – MAGYARORSZÁG – MAITA – AN – MALAYSIA – PHILIPPINES – SOUT 1.2000 to 31.12.2000): ove)	s of the European Comm GREECE/ELLADA - ESPAÑA - FRAI O KINGDOM - ISLAND - NORGE - SO POLSKA - ROMÂNIA - RUSSIA - SLC H KOREA - THAILAND - UNITED STA Please send me a fr containing a selectic Language required: I would like a free so letter on Eurostat pr Language required: Mr	unities. ICE - IRELAND - ITALIA - LUXEMBOU CHWEIZ/SUISSE/SVIZZERA - BALGARIJ NAKIA - SLOVENIA - TÜRKIYE - AUST TES OF AMERICA ee copy of 'Eurostat Mini-Gu on of Eurostat products and s DE	IA – CESKÁ REPUBLIKA – CYPF RALIA – CANADA – EGYPT – IN Jide' (catalogue Services)
ease visit our web site a sits of worldwide sales of the Mercier – L-2985 Luxembourg (352) 2929 42118 Fax (352) 29	putlets is available at the Off 142709 Introduction of the Introd	ice for Official Publication: LIGIÉ – DANMARK – DEUTSCHLAND – SUDMIFINLAND – SVERIGE – UNITA TSKA – MAGYARORSZÁG – MAITA – AN – MALAYSIA – PHILIPPINES – SOUT 1.2000 to 31.12.2000): ove)	s of the European Comm GREECE/ELLADA - ESPAÑA - FRAI O KINGDOM - ISLAND - NORGE - St POLISKA - ROMÂNIA - RUSSIA - SLC H KOREA - THAILAND - UNITED STA Please send me a fr containing a selectic Language required: I would like a free su letter on Eurostat pr Language required: Mr	unities. ICE - IRELAND - ITALIA - LUXEMBOU CHWEIZ/SUISSE/SVIZZERA - BALGARI, VAKIA - SLOVENIA - TÜRKIYE - AUST TES OF AMERICA ee copy of 'Eurostat Mini-Gu on of Eurostat products and s DE	IA – CESKÁ REPUBLIKA – CYPR RALIA – CANADA – EGYPT – IN Jide' (catalogue services)
ease visit our web site is st of worldwide sales of the Mercier – L-2985 Luxembourg (352) 2929 42118 Fax (352) 2929 interest Address http://eur-op.eu.int/ail: info.info@cec.eu.int Orac Ould like to subscribe to the Data Shop and sale formula 1: All 9 the Paper: Paper: Paper + PDF:	putlets is available at the Off 142709 Frigeneral/s-ad.htm Der form O Statistics in focus (from 1.1 ales office addresses see above emes (approximately 140 issue EUR 360 EUR 264 EUR 432	ice for Official Publication: LIGIÉ – DANMARK – DEUTSC-HIAND – SUOMIJFINLAND – SVERIGE – MAITA – SVENA – MAGYARORSZÁG – MAITA – AN – MALAYSIA – PHILIPPINES – SOUT 1.2000 to 31.12.2000): ove) ues)	s of the European Comm GREECE/ELLADA — ESPAÑA — FRAI D KINGDOM — ISLAND — NORGE — SI POLISKA — ROMÂNIA — RUSSIA — SLC H KOREA — THAILAND — UNITED STA Please send me a fr containing a selectic Language required: I would like a free su letter on Eurostat pr Language required: Mr	unities. ICE - IRELAND - ITALIA - LUXEMBOU CHWEIZ/SUISSESVIZZERA - BALGARIJ VAKIA - SLOVENIA - TÜRKIYE - AUST TES OF AMERICA ee copy of 'Eurostat Mini-Gu on of Eurostat products and s DE	IA – CESKÁ REPUBLIKA – CYPR RALIA – CANADA – EGYPT – IN iide' (catalogue services) erences', the informatio
ase visit our web site is st of worldwide sales of Mercier – L-2985 Luxembourg (352) 2929 42118 Fax (352) 2929 inter Address http://eur-op.eu.int/ait:info.info@cec.eu.int Orac Ould like to subscribe to the Data Shop and sale in Paper: Paper: Paper + PDF:	putlets is available at the Off 142709 Introduction of the Introd	ice for Official Publication: LIGIÉ – DANMARK – DEUTSC-HIAND – SUOMIJFINLAND – SVERIGE – MAITA – SVEN – MAGYARORSZÁG – MAITA – AN – MALAYSIA – PHILIPPINES – SOUT 1.2000 to 31.12.2000): ove) ues)	s of the European Comm GREECE/ELLADA - ESPAÑA - FRAIO GRINGDOM - ISLAND - NORGE - SO POLSKA - ROMÂNIA - RUSSIA - SLC H KOREA - THAILAND - UNITED STA Please send me a fr containing a selection Language required: I would like a free so letter on Eurostat pr Language required: Mr	unities. ICE _ IRELAND _ ITALIA _ LUXEMBOU CHWEIZ/SUISSE/SVIZZERA _ BALGARIJ VAXIA _ SLOVENIA _ TÜRKIYE _ AUST TES OF AMERICA ee copy of 'Eurostat Mini-Gu on of Eurostat products and s	A - CESKÁ REPUBLIKA - CYPF RALIA - CANADA - EGYPT - IN Jide' (catalogue Services)
ease visit our web site a sits of worldwide sales of the Mercier – L-2985 Luxembourg (352) 2929 42118 Fax (352) 2929 42118 Fax (352) 2929 and Address http://eur-op.eu.inflail: info.info@cec.eu.int Orac Orac ould like to subscribe to the Data Shop and sale formula 1: All 9 the Paper: Paper: Paper + PDF: Language requires	putlets is available at the Off 142709 Introduction of the Introduction of Statistics in focus (from 1.7 Interpretable of St	ice for Official Publication: LIGIÉ – DANMARK – DEUTSCHLAND – SUDMIFINLAND – SVERIGE – UNITE L SYAN – MAGYARORSZÁG – MALTA – AN – MALAYSIA – PHILIPPINES – SOUT 1.2000 to 31.12.2000): ove) ues)	s of the European Comm GREECE/ELLADA - ESPAÑA - FRAIO GRINGDOM - ISLAND - NORGE - SO POLSKA - ROMÂNIA - RUSSIA - SLC H KOREA - THAILAND - UNITED STA Please send me a fr containing a selection Language required: I would like a free so letter on Eurostat pr Language required: Mr	unities. ICE _ IRELAND _ ITALIA _ LUXEMBOU CHWEIZ/SUISSE/SVIZZERA _ BALGARIJ VAXIA _ SLOVENIA _ TÜRKIYE _ AUST TES OF AMERICA ee copy of 'Eurostat Mini-Gu on of Eurostat products and s	IA – CESKÁ REPUBLIKA – CYPR RALIA – CANADA – EGYPT – IN Jide' (catalogue services) erences', the informatio
ease visit our web site ist of worldwide sales of e Mercier – L-2985 Luxembourg (352) 2929 42118 Fax (352) 2929 42118 Fax (352) 2929 finet Address http://eur-op.eu.int/ail: info.info@cec.eu.int Ord Ould like to subscribe to the Data Shop and sale formula 1: All 9 the Paper: Paper: Paper: Paper + PDF: Language required.	Dutlets is available at the Off 142709 Introduction of the following seven is available at the Off BELGIQUE/BE PORTUGAL - EESTI - HRVA ISRAÉL - JAP/ BESTI - HRVA ISRAÉL - JAP/ BESTI - HRVA ISRAÉL - JAP/ BESTI - HRVA ISRAÉL - JAP/ ISRAÉL - JAP/ BESTI - HRVA ISRAÉL - JAP/ ISRAÉL - JAP/ ISRAÉL - JAP/ BESTI - HRVA ISRAÉL - JAP/ ISRAÉL - JAP/ BESTI - HRVA ISRAÉL - JAP/ ISRAÉL - JAP/ BESTI - HRVA ISRAÉL - JAP/ ISRAÉL - JAP/ BESTI - HRVA ISRAÉL - JAP/ ISRAÉL - JAP/ BESTI - HRVA ISRAÉL - JAP/ BESTI - HRVA ISRAÉL - JAP/ ISRAÉL - JAP/ BESTI - HRVA ISRAÉL - JAP/ ISRAÉL - JAP/ BESTI - HRVA ISRAÉL - JAP/ ISRAÉL - JAP/ BESTI - HRVA ISRAÉL - JAP/ ISRAÉL - JAP/ BESTI - HRVA ISRAÉL - JAP/ ISRAÉL - JAP/ BESTI - HRVA ISRAÉL - JAP/ ISRAÉL - JAP/ BESTI - HRVA ISRAÉL - JAP/ ISRAÉL - JAP/ BESTI - HRVA ISRAÉL - JAP/ ISRAÉL - JAP/ BESTI - HRVA ISRAÉL - JAP/ ISRAÉL - JAP/ BESTI - HRVA ISRAÉL - JAP/ ISRAÉL - JAP/ ISRAÉL - JAP/ BESTI - HRVA ISRAÉL - JAP/ ISRAÉL - JAP/ BESTI - HRVA ISRAÉL - JAP/ ISRAÉL - JAP/ BESTI - HRVA ISRAÉL - JAP/ BESTI - HRVA ISRAÉL - JAP/ ISRAÉ	ice for Official Publication: LIGIÉ – DANMARK – DEUTSCHLAND – SUDMIFINLAND – SVERIGE – UNITE L SYAN – MAGYARORSZÁG – MALTA – AN – MALAYSIA – PHILIPPINES – SOUT 1.2000 to 31.12.2000): ove) ues)	s of the European Comm GREECE/ELLADA - ESPAÑA - FRAI O KINGDOM - ISLAND - NORGE - SI POLISKA - ROMÂNIA - RUSSIA - SLC H KOREA - THAILAND - UNITED STA Please send me a fr containing a selectic Language required: I would like a free si letter on Eurostat pr Language required: Mr	unities. ICE - IRELAND - ITALIA - LUXEMBOU CHWEIZISUISSE/SVIZZERA - BALGARI, VAKIA - SLOVENIA - TÜRKIYE - AUST TES OF AMERICA ee copy of 'Eurostat Mini-Gu on of Eurostat products and s	IA – CESKÁ REPUBLIKA – CYPR RALIA – CANADA – EGYPT – INI iide' (catalogue services) erences', the information
ease visit our web site ist of worldwide sales of e Mercier – L-2985 Luxembourg (352) 2929 42118 Fax (352) 2929 42118 Fax (352) 2929 finet Address http://eur-op.eu.int/ail: info.info@cec.eu.int Ord Ould like to subscribe to the Data Shop and sale formula 1: All 9 the Paper: Paper: Paper: Paper + PDF: Language required Formula 2: One or	Dutlets is available at the Off 142709 Introduction of the following seven is available at the Off BELGIQUE/BE PORTUGAL - EESTI - HRVA ISRAÉL - JAP/ BESTI - HRVA ISRAÉL - JAP/ BESTI - HRVA ISRAÉL - JAP/ ISRAÉL - JAP/ BESTI - HRVA ISRAÉL - JAP/ ISRAÉL - J	ice for Official Publication: LGIÉ – DANMARK – DEUTSCHLAND – SUGMIFINLAND – SVERIGE – UNITE TISKIA – MAGYARORSZÁG – MALTA – AN – MALAYSIA – PHILIPPINES – SOUT 1.2000 to 31.12.2000): ove) ues) FR themes:	s of the European Comm GREECE/ELLADA - ESPAÑA - FRAI O KINGDOM - ISLAND - NORGE - SI POLISKA - ROMÂNIA - RUSSIA - SLC H KOREA - THAILAND - UNITED STA Please send me a fr containing a selectic Language required: I would like a free si letter on Eurostat pr Language required: Mr	unities. ICE - IRELAND - ITALIA - LUXEMBOU CHWEIZISUISSE/SVIZZERA - BALGARI, VAKIA - SLOVENIA - TÜRKIYE - AUST TES OF AMERICA ee copy of 'Eurostat Mini-Gu on of Eurostat products and s	IA – CESKÁ REPUBLIKA – CYPR RALIA – CANADA – EGYPT – INI iide' (catalogue services) erences', the information
ease visit our web site a list of worldwide sales of the Mercier – L-2985 Luxembourg (352) 2929 42118 Fax (352) 2929 treet Address http://eur-op.eu.int/aii: info.info@cec.eu.int Oracle Could like to subscribe to the Data Shop and sale formula 1: All 9 the Paper: Paper: Paper + PDF: Language requirements of Paper: Paper: Cone or Theme 1 'Gen	putlets is available at the Off 42709	ice for Official Publication: LGIÉ – DANMARK – DEUTSCHLAND – SUGMIFINLAND – SVERIGE – UNITE TISKIA – MAGYARORSZÁG – MALTA – AN – MALAYSIA – PHILIPPINES – SOUT 1.2000 to 31.12.2000): ove) ues) FR themes:	s of the European Comm GREECE/ELLADA - ESPAÑA - FRAIO PONGE - ST POLSKA - ROMÂNIA - RUSSIA - SLC H KOREA - THAILAND - UNITED STA Please send me a fr containing a selectic Language required: I would like a free su letter on Eurostat pr Language required: Mr	unities. ICE - IRELAND - ITALIA - LUXEMBOU CHWEIZ/SUISSESSIVIZZERA - BALGARIJ MAKIA - SLOVENIA - TÜRKIYE - AUST TES OF AMERICA DE COPY OF 'Eurostat Mini-Gu on of Eurostat products and s DE RN FR Ubscription to 'Statistical References DE RN FR MS S) Forename: Department: Town: Fax:	IA – CESKÁ REPUBLIKA – CYPR RALIA – CANADA – EGYPT – IN Jide' (catalogue services) erences', the informatio
ease visit our web site and list of worldwide sales of the Mercier – L-2985 Luxembourg (252) 2929 42118 Fax (352)	putlets is available at the Off 142709 Frigeneral/s-ad.htm Der form O Statistics in focus (from 1.7 Place addresses see above (approximately 140 issues (EUR 360) EUR 264 EUR 432 Lired: DE EN Der Common (EUR 432) Demore of the following seven is common (EUR 360) EUR 432 Demore of the following seven is common (EUR 360) EUR 432 Demore of the following seven is common (EUR 360) EUR 432 Demore of the following seven is common (EUR 360) EUR 432 Demore of the following seven is common (EUR 360) EUR 432 Demore of the following seven is common (EUR 360) EUR 432 Demore of the following seven is common (EUR 360) EUR 360 EUR 432 Demore of the following seven is common (EUR 30) EUR 360 EUR 432	ice for Official Publication: LIGIÉ – DANMARK – DEUTSCHLAND – SUDMIJFINLAND – SVERIGE – UNITA AN – MALAYSIA – PHILIPPINES – SOUT 1.2000 to 31.12.2000): ove) ues) FR themes:	s of the European Comm GREECE/ELLADA - ESPAÑA - FRAIO PONGE - ST POLSKA - ROMÂNIA - RUSSIA - SLC H KOREA - THAILAND - UNITED STA Please send me a fr containing a selectic Language required: I would like a free su letter on Eurostat pr Language required: Mr	unities. ICE - IRELAND - ITALIA - LUXEMBOU CHWEIZISUISSE/SVIZZERA - BALGARI, VAKIA - SLOVENIA - TÜRKIYE - AUST TES OF AMERICA ee copy of 'Eurostat Mini-Gu on of Eurostat products and s	IA – CESKÁ REPUBLIKA – CYPR RALIA – CANADA – EGYPT – IN Jide' (catalogue services) erences', the informatio
ease visit our web site and list of worldwide sales of the Mercier – L-2985 Luxembourg (352) 2929 42118 Fax (352)	putlets is available at the Off 42709	ice for Official Publication: LIGIÉ – DANMARK – DEUTSCHLAND – SUDMIJFINLAND – SVERIGE – UNITA AN – MALAYSIA – PHILIPPINES – SOUT 1.2000 to 31.12.2000): ove) ues) FR themes:	s of the European Comm GREECE/ELLADA - ESPAÑA - FRAIO KINGDOM - ISLAND - NORGE - SY POLISKA - ROMÂNIA - RUSSIA - SLC H KOREA - THAILAND - UNITED STA Please send me a fr containing a selectic Language required: I would like a free su letter on Eurostat pr Language required: Mr	unities. ICE - IRELAND - ITALIA - LUXEMBOU CHWEIZ/SUISSE/SVIZZERA - BALGARI, NAKIA - SLOVENIA - TÜRKIYE - AUST TES OF AMERICA ee copy of 'Eurostat Mini-Gu on of Eurostat products and s	IA – CESKÁ REPUBLIKA – CYPR RALIA – CANADA – EGYPT – IN Jide' (catalogue services) erences', the informatio
ease visit our web site and list of worldwide sales of the Mercier – L-2985 Luxembourg (352) 2929 42118 Fax (352)	putlets is available at the Off BELGIOUE/BE PORTUGAL - INTERPORTED O Statistics in focus (from 1.1 Bels office addresses see above and server and server at the statistics of the following seven and server and finance of the following and finance of the following server and server and services Dutlets is available at the Off BELGIOUE/BE PORTUGAL - JAPA BELGIOU	ice for Official Publication: LIGIÉ – DANMARK – DEUTSCHLAND – SUDMIJFINLAND – SVERIGE – UNITA AN – MALAYSIA – PHILIPPINES – SOUT 1.2000 to 31.12.2000): ove) ues) FR themes:	s of the European Comm GREECE/ELLADA - ESPAÑA - FRAIO KINGDOM - ISLAND - NORGE - ST POLISKA - ROMÂNIA - RUSSIA - SLC H KOREA - THAILAND - UNITED STA Please send me a fr containing a selectic Language required: I would like a free su letter on Eurostat pr Language required: Mr	unities. ICE - IRELAND - ITALIA - LUXEMBOU CHWEIZ/SUISSE/SVIZZERA - BALGARI, NAKIA - SLOVENIA - TÜRKIYE - AUST TES OF AMERICA ee copy of 'Eurostat Mini-Gu on of Eurostat products and s	IA – CESKÁ REPUBLIKA – CYPR RALIA – CANADA – EGYPT – INI iide' (catalogue services) erences', the information
ease visit our web site and list of worldwide sales of the Mercier – L-2985 Luxembourg (352) 2929 42118 Fax (352) 2929 42118 42118 4218	putlets is available at the Off 42709	ice for Official Publication: LIGIÉ – DANMARK – DEUTSCHLAND – SUDMIJFINLAND – SVERIGE – UNITA AN – MALAYSIA – PHILIPPINES – SOUT 1.2000 to 31.12.2000): ove) ues) FR themes:	s of the European Comm GREECE/ELLADA — ESPAÑA — FRAIO KINGDOM — ISLAND — NORGE — SYPOLSKA — ROMÂNIA — RUSSIA — SLC H KOREA — THAILAND — UNITED STA Please send me a fr containing a selectic Language required: I would like a free so letter on Eurostat pr Language required: Mr	unities. ICE - IRELAND - ITALIA - LUXEMBOU CHWEIZ/SUISSE/SVIZZERA - BALGARI JOAKIA - SLOVENIA - TÜRKIYE - AUST TES OF AMERICA ee copy of 'Eurostat Mini-Gu on of Eurostat products and s	IA – CESKÁ REPUBLIKA – CYPR RALIA – CANADA – EGYPT – INI iide' (catalogue services) erences', the information
ease visit our web site and its of worldwide sales of the Merciar – L-2985 Luxembourg (352) 2929 42118 Fax (352) 2929 42118 42118 4218	putlets is available at the Off BELGIQUE/BE PORTUGAL - EESTI - HRV# ISRAÉL - JAP/ O Statistics in focus (from 1.* ales office addresses see abores (approximately 140 issues EUR 360 EUR 264 EUR 432 Lired: DE EN more of the following seven in the statistics of the statistics of the following seven in the statistics of the following seven in the statistics of the following seven in the statistics of the st	ice for Official Publication: LIGIÉ – DANMARK – DEUTSCHLAND – SUDMIJFINLAND – SVERIGE – UNITA AN – MALAYSIA – PHILIPPINES – SOUT 1.2000 to 31.12.2000): ove) ues) FR themes:	s of the European Comm GREECE/ELLADA — ESPAÑA — FRAIO MINGDOM — ISLAND — NORGE — SYPOLSKA — ROMÂNIA — RUSSIA — SLC H KOREA — THAILAND — UNITED STA Please send me a fr containing a selectic Language required: I would like a free su letter on Eurostat pr Language required: Mr	unities. ICE - IRELAND - ITALIA - LUXEMBOU CHWEIZ/SUISSE/SVIZZERA - BALGARI JANKIA - SLOVENIA - TÜRKIYE - AUST TES OF AMERICA ee copy of 'Eurostat Mini-Gu on of Eurostat products and s	ia – CESKÁ REPUBLIKA – CYPR RALIA – CANADA – EGYPT – INI iide' (catalogue services) erences', the information
ease visit our web site and its of worldwide sales of the Merciar – L-2985 Luxembourg (352) 2929 42118 Fax (352) 2	putlets is available at the Off 42709	ice for Official Publication: LIGIÉ — DANMARK — DEUTSCHLAND — SUOMIFINLAND — SVERIGE — UNITED TISKA — MAGYARORSZÁG — MALTA — I AN — MALAYSIA — PHILIPPINES — SOUT 1.2000 to 31.12.2000): ove) ues) FR themes: ombined: EUR 54	s of the European Comm GREECE/ELLADA — ESPAÑA — FRAIO KINGDOM — ISLAND — NORGE — SYPOLSKA — ROMÂNIA — RUSSIA — SLC H KOREA — THAILAND — UNITED STA Please send me a fr containing a selectic Language required: I would like a free su letter on Eurostat pr Language required: Mr	unities. ICE - IRELAND - ITALIA - LUXEMBOU CHWEIZ/SUISSE/SVIZZERA - BALGARI JOAKIA - SLOVENIA - TÜRKIYE - AUST TES OF AMERICA ee copy of 'Eurostat Mini-Gu on of Eurostat products and s	is – CESKÁ REPUBLIKA – CYPR RALIA – CANADA – EGYPT – IN iide' (catalogue services) erences', the informatio

reimbursement will not be possible.