Statistics

in focus

POPULATION AND SOCIAL CONDITIONS

THEME 3 - 4/1999

Contents

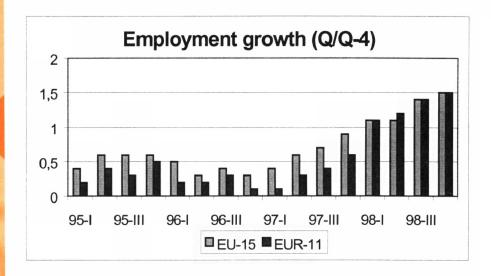
Explanatory text and methodological notes	 2
Tables	

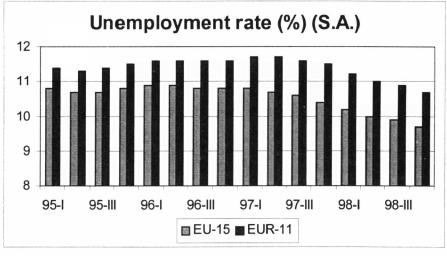
This is first edition of a new series of Statistics in Focus dedicated to the Labour Market

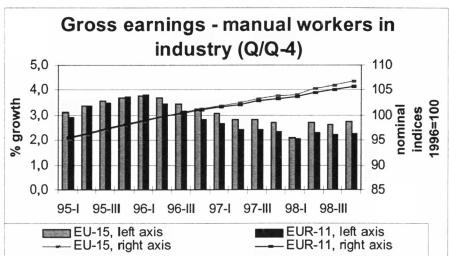


Manuscript completed on: 19.3.99 ISSN 1024-4352 Catalogue number: CA-NK-99-004-EN-C Price in Luxembourg per single copy (excl. VAT): EUR 6

1998 ▲ 1.5% EMPLOYMENT GROWTH IN THE E.U.







Quarterly Employment

The number of those employed in the European Union (EU-15) in the last quarter of 1998 rose by approximately 2.3 millions, an increase of 1.5% on the previous year. The rise is similar in the Eurozone representing around 1.7 million extra jobs. There is a particular strong rise in the rate of employment in Luxembourg (4.7%), Portugal (4.3%) and Spain (3.3%), France corresponds to the community average whereas the United Kingdom (1.1%), Italy (0.9%), Austria (0.6%) and Germany (0.5%) are below this average.

The increase in employment has been continually accelerating since the second quarter of 1997 and has averaged 0.5% per year. The United Kingdom was already experiencing rising employment which explains why the rates of increase are higher for EU-15 than for the Euro-zone. However this difference has decreased throughout 1998 and at the end of 1998 the United Kingdom's rate of employment increase has slowed.

Quarterly Unemployment

In the last quarter of 1998, European Union unemployment rates decreased noticeably compared ro the same quarter a year earlier. For the Euro-zone the unemployment rate (ILO definition) decreased by 0.8 points in one year and is at 10.7% for the last quarter, that is to say 13.7 million persons. The EU-15 rate of 9.7% (16.4 million persons) is slightly lower because of the comparatively low rate of unemployment in the United Kingdom and has decreased by 0.7 points.

Over the previous year the largest reductions have been seen in Spain, Portugal, Ireland, Sweden and Finland with -2.0 points, -2.0 points; -1.7 points, -1.6 points and -1.1 points respectively.

Whilst Spain remains the Member State with the highest unemployment rate in the last quarter of 1998 (18.2%), Portugal (4.4%) along with Luxembourg (2.7%), the Netherlands (3.6%), Austria (4.4%), and Denmark (4.7%) makes up the group of countries with low unemployment rates. In Germany the unemployment rate dropped by 1.0 points and stands at 9.1%, in France the rate dropped by 0.5 points and stands at 11.8%. Italy and the United Kingdom have seen relatively stable rates throughout the past year of around 12.3% and 6.2% respectively

The unemployment rates have improved more rapidly for those aged under 25 than for the population as a whole. (-1.3 points for EU-15 and -1,7 points for the Euro-zone). Improvements in the rate of youth unemployment are also to be found in Spain, Portugal, Ireland, Sweden and Finland whose overall totals have improved rapidly, but also in France (-1.9 points).

Quarterly Earnings Indices

From the second quarter of 1997 the growth rate of earnings of manual workers in industry has remained at below 3% (compared to the respective quarter of the previous year). The fourth quarter of 1998 shows a 2.7% growth for the EU-15 whilst the growth for the Euro-zone stands at 2.2% compared to the fourth quarter of 1997. For the fourth quarter of 1998 earnings grew by 2% in Germany, 1.8% in France, 3.1% in Sweden and 3% in Finland compared to the same period a year earlier.

> ESSENTIAL INFORMATION - METHODOLOGIAL NOTES

Euro-zone: Belgium, Germany, Spain, France, Ireland, Italy, Luxembourg, Netherlands, Austria, Portugal and Finland.

Employment

Employment according to International Labour Organisation (ILO) criteria is of those people who receive a salary for their job or have retained a link to their employer even if temporarily absent (paid work); or those who have undertaken a job with a view to obtaining gain or profit (non-paid work).

In nine Member States (Germany, Spain, France, Italy, Luxembourg, Portugal, Finland, Sweden and the UK) data are according to ILO criteria. In Denmark, the Netherlands and Austria, non-paid work is not included in the quarterly data used. In the Netherlands and Austria, the data refer to the number of jobs rather than the number of people with one or more jobs. In Denmark, the data used are "full-time equivalents". In spite of these limitations, for the whole of the euro-zone and EU15, the published data can be considered a good indicator of real employment change.

Unemployment

Unemployed people according to the International Labour Organisation (ILO) criteria are those aged 15 and over who: are without work; are available to start work within the next two weeks; have actively sought employment at some time during the previous four weeks.

The unemployment rate and numbers of unemployed are estimates based on the results from the Community Labour Force Survey (LFS). Estimated rates might differ from national unemployment rates due to differences in methods and definitions of unemployment.

Earnings indices

Gross earnings cover remuneration in cash paid directly and regularly by the employer at the time of each wage payment, before tax deductions and social security contributions payable by wage earners and retained by the employer, and before fines. The indices here represent the most used earnings indices in the Member States, and because they are not harmonised, there are dissimilarities in coverage and definitions.



Employment growth rate

		/0	CIII	ange o	-0111	vait	<u> </u>	Jaii	ie qi	Jaite	ay	eai ea	11161				
	EU-15	EUR- 11	В	DK	D	EL	E	F	IRL	1	L	NL	Α	Р	FIN	S	UK
1995-l	0.4	0.2	:	2.5	-0.2	:	1.9	1.1	:	-1.6	2.2	1.4	0.4	-1.0	2.1	1.6	1.2
1995-II	0.6	0.4	:	2.4	-0.2	:	2.6	1.1	:	-0.7	2.6	1.9	0.1	-1.4	2.7	2.0	1.1
1995-III	0.6	0.3	:	1.9	-0.4	:	3.0	0.6	:	-0.3	2.7	1.8	-0.2	-2.1	2.2	1.8	1.3
1995-IV	0.6	0.5	:	1.5	-0.7	:	3.2	0.7	:	0.4	2.3	2.3	-0.7	-0.7	1.5	8.0	1.2
1996-l	0.5	0.2	:	0.7	-1.3	:	2.6	0.3	:	0.7	3.0	2.1	-1.3	0.7	1.7	0.7	1.4
1996-II	0.3	0.2	:	1.6	-1.0	:	2.6	0.2	:	0.3	2.6	2.3	-0.9	0.3	1.1	-1.1	0.9
1996-III	0.4	0.3	:	1.6	-1.2	:	3.2	0.1	:	0.3	2.8	2.5	-0.4	1.1	1.0	-1.1	0.9
1996-IV	0.3	0.1	:	1.6	-1.5	:	3.3	0.0	:	0.2	3.2	2.7	-0.1	0.6	1.7	-0.8	1.2
1997-l	0.4	0.1	:	2.2	-1.6	:	3.3	0.1	:	0.0	2.9	2.8	0.3	0.7	2.8	-1.8	1.4
1997-II	0.6	0.3	:	2.5	-1.5	:	3.0	0.4	:	0.0	3.1	2.6	0.3	2.1	3.9	-1.3	1.8
1997-III	0.7	0.4	:	2.6	-1.3	:	2.7	0.7	:	0.0	3.5	2.7	0.2	2.2	3.6	-0.7	1.8
1997-IV	0.9	0.6	:	3.4	-0.9	:	3.0	1.0	:	0.0	3.8	2.8	0.3	2.6	3.9	-0.6	1.7
1998-I	1.1	1.1	:	2.2	-0.5	:	3.3	1.3	:	0.6	3.8	2.9	0.6	4.9	2.6	0.5	1.3
1998-II	1.1	1.2	:	0.6	-0.2	:	3.6	1.6	:	0.1	4.5	2.9	8.0	5.1	2.0	1.1	1.0
1998-III	1.4	1.4	:	2.8	0.3	:	3.6	1.6	:	0.6	4.6	2.9	0.8	4.1	2.7	1.7	1.2
1998-IV	1.5	1.5	:	2.4	0.5	:	3.3	1.5	:	0.9	4.7	:	0.6	4.3	2.3	2.4	1.1

[:] At present, no quarterly data available for Belgium, Greece and Ireland.

Quarterly unemployment rate (%) (seasonally adjusted)

								· (/)									
	EU-15	EUR-11	В	DK	D	EL	E	FR	IRL	ı	L	NL	Α	Р	FIN	S	UK
1995-l	10.8	11.4	9.8	7.4	8.0	:	23.3	11.7	12.6	11.8	2.9	7.2	3.8	7.3	15.1	8.9	9.0
1995-II	10.7	11.3	9.8	7.3	8.1	9.1	22.9	11.6	12.3	11.9	2.9	7.1	3.8	7.4	15.1	8.7	8.8
1995-III	10.7	11.4	9.9	7.2	8.2	:	22.8	11.6	12.1	12.0	2.9	6.7	4.0	7.2	15.4	8.6	8.7
1995-IV	10.8	11.5	10.1	7.1	8.4	:	22.7	12.0	12.1	12.0	3.0	6.7	4.2	7.3	15.4	9.0	8.5
1996-1	10.9	11.6	10.0	7.2	8.7	:	22.6	12.3	12.0	12.0	3.1	6.5	4.4	7.3	14.8	9.1	8.4
1996-II	10.9	11.6	9.8	7.1	8.8	9.7	22.4	12.3	11.9	12.0	3.1	6.3	4.4	7.5	14.5	9.5	8.3
1996-III	10.8	11.6	9.6	6.7	8.9	:	22.0	12.4	11.6	12.0	2.9	6.3	4.3	7.3	14.7	9.7	8.1
1996-IV	10.8	11.6	9.4	6.1	9.2	:	21.7	12.4	11.0	12.0	2.8	6.1	4.3	7.1	14.2	10.0	7.9
1 997-I	10.8	11.7	9.3	5.9	9.7	:	21.3	12.4	10.6	12.2	2.6	5.6	4.3	7.1	13.5	10.3	7.4
1997-II	10.7	11.7	9.3	5.6	9.9	9.6	21.1	12.4	10.2	12.1	2.7	5.4	4.3	6.8	12.9	10.4	7.3
1997-III	10.6	11.6	9.2	5.5	10.0	:	20.7	12.4	9.6	12.1	2.8	5.1	4.4	6.9	12.2	9.7	6.9
1997-IV	10.4	11.5	9.1	5.4	10.1	:	20.2	12.3	9.0	12.1	2.9	4.6	4.4	6.4	11.9	9.1	6.6
1998-I	10.2	11.2	9.0	5.5	9.8	:	19.4	12.1	8.4	12.1	2.8	4.5	4.4	5.8	11.9	8.7	6.5
1998-II	10.0	11.0	8.8	5.2	9.5	:	19.0	11.9	7.9	12.3	2.8	4.0	4.5	4.8	11.8	8.6	6.3
1998-III	9.9	10.9	8.8	5.1	9.3	:	18.7	11.9	7.6	12.3	2.8	3.8	4.5	4.6	11.2	8.1	6.3
1998-IV	9.7	10.7	8.5	4.7	9.1	:	18.2	11.8	7.3	12.3	2.7	3.6	4.4	4.4	10.8	7.5	6.2

Gross earnings – manual workers in industry – nominal indices 1996 = 100

	95-1 93	D-II	95-111	95-17	ו-ספ	90-11	90-111	90-17	97-1	97-11	97-111	97-10	90-1	90-11	90-111	90.10
EU-15	95.23 96	5.14	97.04	97.95	98.82	99.67	100.39	101.13	101.85	102.49	103.24	103.87	103.98	105.28	105.96	106.7
EUR-11	95.37 96	3.37	97.26	98.16	99.01	99.70	100.32	100.93	101.66	102.11	102.73	103.30	103.75	104.45	105.00	105.6

Gross earnings – manual workers in industry – % change compared to same quarter a year earlier

				0110-1												
	95-I	95-II	95-III	95-IV	96-1	96-II	96-III	96-IV	97-1	97-II	97-III	97-IV	98-1	98-11	98-III	98.IV
EU-15	3.1	3.4	3.6	3.7	3.8	3.7	3.5	3.2	3.1	2.8	2.8	2.7	2.1	2.7	2.6	2.7
EUR-11	2.9	3.4	3.5	3.7	3.8	3.5	3.1	2.8	2.7	2.4	2.4	2.3	2.1	2.3	2.2	2.2

N.B. The index series for the individual Member States will fully presented in the next issue of this publication on the Labour Market

Further information:

Data bases

New Cronos

Domains: STELCI, UNEMPLOY

Language required: ☐ DE ☐ EN ☐ FR

	DANMARK	DEUTSCHLAND	ESPAÑA	FRANCE	ITALIA – Roma
urostat Data Shop ruxelles/Brussel	DANMARKS STATISTIK Bibliotek og Information	STATISTISCHES BUNDESAMT Eurostat Data Shop Berlin	INE Eurostat Data Shop Paseo de la Castellana, 183	INSEE Info Service Eurostat Data Shop	ISTAT Centro di Informazione Statistic
haussée d'Etterbeek 13	Eurostat Data Shop	Otto-Braun-Straße 70-72	Oficina 009	195, rue de Bercy	Sede di Roma, Eurostat Data S
erbeeksesteenweg 13	Sejrøgade 11	D-10178 BERLIN	Entrada por Estébanez Calderón	Tour Gamma A	Via Cesare Balbo, 11a
1049 BRUXELLES / BRUSSEL I. (32-2) 299 66 66	DK-2100 KØBENHAVN Ø Tel. (45-39) 17 30 30	Tel. (49-30) 23 24 64 27/28 Fax (49-30) 23 24 64 30	E-28046 MADRID Tel. (34-91) 583 91 67	F-75582 PARIS CEDEX 12 Tel. (33-1) 53 17 88 44	I-00184 ROMA Tel. (39-06) 46 73 31 05/02
x (32-2) 295 01 25	Fax (45-39) 17 30 03	E-Mail:	Fax (34-91) 579 71 20	Fax (33-1) 53 17 88 22	Fax (39-06) 46 73 31 07/01
mý ý ý ý minimum o ý vý vý maý mn	E-Mail: bib@dst.dk	stba-berlin.datashop@t-online.de	E-Mail: datashop.eurostat@ine.es	E-Mail: datashop@insee.fr	E-Mail: dipdiff@istat.it
ITALIA – Milano	LUXEMBOURG	NEDERLAND	NORGE	PORTUGAL	SCHWEIZ/SUISSE/SVIZZE
TAT	Eurostat Data Shop Luxembourg	STATISTICS NETHERLANDS	Statistics Norway Library and Information Centre	Eurostat Data Shop Lisboa INE/Servico de Difusão	Statistisches Amt des Kantons
entro di Informazione Statistica – ede di Milano, Eurostat Data Shop	BP 453 L-2014 LUXEMBOURG	Eurostat Data Shop-Voorburg po box 4000	Eurostat Data Shop	Av. António José de Almeida, 2	Zürich, Eurostat Data Shop Bleicherweg 5
azza della Repubblica, 22	4, rue A. Weicker	2270 JM VOORBURG	Kongens gate 6	P-1000-043 LISBOA	CH-8090 Zürich
0124 MILANO I. (39-02) 65 95 133/134	L-2721 LUXEMBOURG Tel. (352) 43 35 22 51	Nederland Tel. (31-70) 337 49 00	P. b. 8131, dep. N-0033 OSLO	Tel. (351-1) 842 61 00 Fax (351-1) 842 63 64	Tel. (41-1) 225 12 12 Fax (41-1) 225 12 99
x (39-02) 65 30 75	Fax (352) 43 35 22 221	Fax (31-70) 337 59 84	Tel. (47-22) 86 46 43	E-Mail: data.shop@ine.pt	E-Mail: datashop@zh.ch
nail: mileuro@tin.it	E-Mail: dslux@eurostat.datashop.lu	E-Mail: datashop@cbs.nl	Fax (47-22) 86 45 04 E-Mail: biblioteket@ssb.no		Internetadresse: http://www.zh.ch/statistik
SUOMI/FINLAND	SVERIGE	UNITED KINGDOM	UNITED KINGDOM	UNITED STATES OF AMERICA	
rostat Data Shop, Tilastokirjasto stiosoite: PL 2B	STATISTICS SWEDEN	Eurostat Data Shop Enquiries & advice and	Eurostat Data Shop Electronic Data Extractions,	HAVER ANALYTICS Eurostat Data Shop	
V-00022 Tilastokeskus	Eurostat Data Shop	publications	Enquiries & advice - R.CADE	60 East 42nd Street	
yntiosoite: Työpajakatu 13 B, 2 krs	Karlavägen 100	Office for National Statistics	Unit 1L Mountjoy Research Centre	Suite 3310	
lsinki . (358-9) 17 34 22 21	Box 24 300 S-104 51 STOCKHOLM	Customers & Electronic Services Unit 1 Drummond Gate - B1/05	University of Durham UK - DURHAM DH1 3SW	USA-NEW YORK, NY 10165 Tel. (1-212) 986 93 00	
x (358-9) 17 34 22 79	Tel. (46-8) 783 48 01	UK-LONDON SW1V 2QQ	Tel: (44-191) 374 7350	Fax (1-212) 986 58 57	
osti datashop tilastokeskus@tilastokeskus.f ametadresse:		Tel. (44-171) 533 56 76	Fax: (44-191) 384 4971	E-Mail: eurodata@haver.com	
://www.tilastokeskus.fi/tk/kk/datashop.html	E-Mail: infoservice@scb.se	Fax (44-171) 533 56 88 E-Mail: gloria.ryan@ons.gov.uk	E-Mail: r-cade@dur.ac.uk URL: http://www-rcade.dur.ac.uk		
dia Support Eurostat (for professi	onal journalists only):				
e Mercier – L-2985 Luxembourg 352-2929 42118 Fax 352-2929 421 rnet Address http://eur-op.eu.int/f	BELGIQUE/BE 709 PORTUGAL – ir/general/s-ad.htm EESTI – HRV/		GREECE/ELLADA - ESPAÑA - FRAI D KINGDOM - ISLAND - NORGE - SI	NCE – IRELAND – ITALIA – LUXEMBOUI CHWEIZ/SUISSE/SVIZZERA – BALGARIJ.	rg – Nederland – Österre
mail: info.info@opoce.cec.be					A – CESKÁ REPUBLIKA – CYPRI
The same of the sa	er form	PAN - MALAYSIA - PHILIPPINES - SOUT	H KOREA - THAILAND - UNITED STA Please send me a fi containing a selection		A - CESKÁ REPUBLIKA - CYPRI RALIA - CANADA - EGYPT - IND ide' (catalogue
Ord		2AN - MALAYSIA - PHILIPPINES - SOUT 1.1999 to 31.12.1999):	Please send me a from containing a selection Language required: I would like a free so letter on Eurostat pr	ree copy of 'Eurostat Mini-Gu on of Eurostat products and s DE EN FR ubscription to 'Statistical Refe oducts and services	A - CESKÁ REPUBLIKA - CYPR RALIA - CANADA - EGYPT - INI ide' (catalogue ervices)
Ord would like to subscribe to or the Data Shop and sal	er form Statistics in focus (from 1.	2AN - MALAYSIA - PHILIPPINES - SOUT 1.1999 to 31.12.1999): Dove)	Please send me a from containing a selection Language required: I would like a free so letter on Eurostat pr	TES OF AMERICA TEE copy of 'Eurostat Mini-Gu on of Eurostat products and s DE	A - CESKÁ REPUBLIKA - CYPR RALIA - CANADA - EGYPT - INI ide' (catalogue ervices)
Ord rould like to subscribe to r the Data Shop and sal Formula 1: All 9 ther	er form Statistics in focus (from 1. les office addresses see ab	2AN - MALAYSIA - PHILIPPINES - SOUT 1.1999 to 31.12.1999): Dove)	Please send me a from containing a selectic Language required: I would like a free so letter on Eurostat processed and the letter	ree copy of 'Eurostat Mini-Gu on of Eurostat products and s	A – CESKÁ REPUBLIKA – CYPR RALIA – CANADA – EGYPT – IN ide' (catalogue ervices) erences', the informatio
ovould like to subscribe to be the Data Shop and sale Formula 1: All 9 there Paper:	er form Statistics in focus (from 1. les office addresses see ab	2AN - MALAYSIA - PHILIPPINES - SOUT 1.1999 to 31.12.1999): Dove)	Please send me a from containing a selection Language required: I would like a free soletter on Eurostat procured: MR Mrs (Please use block capitals)	ree copy of 'Eurostat Mini-Gu on of Eurostat products and s on DE	A – CESKÁ REPUBLIKA – CYPR RALIA – CANADA – EGYPT – IN ide' (catalogue ervices)
vould like to subscribe to rethe Data Shop and sal Formula 1: All 9 there Paper:	er form Statistics in focus (from 1. les office addresses see ab mes (approximately 90 issues) 360 EUR 264 EUR	2AN - MALAYSIA - PHILIPPINES - SOUT 1.1999 to 31.12.1999): Dove)	Please send me a from containing a selection Language required: I would like a free soletter on Eurostat procured: MR Mrs (Please use block capitals)	ree copy of 'Eurostat Mini-Gu on of Eurostat products and s on DE	A – CESKÁ REPUBLIKA – CYPR RALIA – CANADA – EGYPT – IN ide' (catalogue ervices)
vould like to subscribe to rethe Data Shop and sall Formula 1: All 9 there Paper: Paper: Paper + PDF:	er form Statistics in focus (from 1. les office addresses see abornes (approximately 90 issues 360 EUR 264 EUR 432 EUR	2AN – MALAYSIA – PHILIPPINES – SOUT 1.1999 to 31.12.1999): 2OVe) 1es)	Please send me a from containing a selection Language required: I would like a free so letter on Eurostat procured: MR	ree copy of 'Eurostat Mini-Gu on of Eurostat products and s on DE	A – CESKÁ REPUBLIKA – CYPR RALIA – CANADA – EGYPT – IN ide' (catalogue iervices) erences', the information
vould like to subscribe to rethe Data Shop and sal Formula 1: All 9 ther Paper: Paper: Paper + PDF:	er form Statistics in focus (from 1. les office addresses see ab mes (approximately 90 issues) 360 EUR 264 EUR	2AN – MALAYSIA – PHILIPPINES – SOUT 1.1999 to 31.12.1999): 2OVe) 1es)	Please send me a from containing a selection Language required: I would like a free so letter on Eurostat processed in the Language required: MR	ree copy of 'Eurostat Mini-Gu on of Eurostat products and s DE EN FR ubscription to 'Statistical Refe oducts and services DE EN FR s) First name: Department:	A – CESKÁ REPUBLIKA – CYPR RALIA – CANADA – EGYPT – INI ide' (catalogue ervices) erences', the information
vould like to subscribe to or the Data Shop and sal Formula 1: All 9 ther Paper: Paper + PDF: Language requi	er form Statistics in focus (from 1. les office addresses see abornes (approximately 90 issues 360 EUR 264 EUR 432 EUR ired: □ DE □ EN □	1.1999 to 31.12.1999): oove) les)	Please send me a from containing a selection Language required: I would like a free so letter on Eurostat processed in the Language required: MR	ree copy of 'Eurostat Mini-Gu on of Eurostat products and s DE EN FR ubscription to 'Statistical Refe oducts and services DE EN FR s) First name: Department:	A – CESKÁ REPUBLIKA – CYPR RALIA – CANADA – EGYPT – INI ide' (catalogue ervices) erences', the information
vould like to subscribe to be the Data Shop and sald Formula 1: All 9 ther Paper: Paper: Paper + PDF: Language requires	er form Statistics in focus (from 1. les office addresses see abornes (approximately 90 issues 360 EUR 264 EUR 432 EUR	1.1999 to 31.12.1999): oove) les)	Please send me a from containing a selection Language required: I would like a free so letter on Eurostat processed in the Language required: MR	ree copy of 'Eurostat Mini-Gu on of Eurostat products and s DE EN FR ubscription to 'Statistical Refe oducts and services DE EN FR s) First name: Department:	A – CESKÁ REPUBLIKA – CYPR RALIA – CANADA – EGYPT – INI ide' (catalogue ervices) erences', the information
vould like to subscribe to or the Data Shop and sal Formula 1: All 9 ther Paper: Paper + PDF: Language requi	er form Statistics in focus (from 1. des office addresses see abornes (approximately 90 issues 360 EUR 264 EUR 432 EUR dired: DE EN Incre of the following seven	1.1999 to 31.12.1999): oove) les)	Please send me a from containing a selection of the selec	ree copy of 'Eurostat Mini-Gu on of Eurostat products and s on of Eurostat Mini-Gu on	A – CESKÁ REPUBLIKA – CYPR RALIA – CANADA – EGYPT – INI ide' (catalogue ervices) erences', the information
vould like to subscribe to or the Data Shop and sall Formula 1: All 9 ther Paper: Paper + PDF: Language requi	er form Statistics in focus (from 1. des office addresses see abornes (approximately 90 issues 360 EUR 264 EUR 432 EUR dired: DE BN Denore of the following seven aral statistics'	1.1999 to 31.12.1999): oove) les) FR themes:	Please send me a from containing a selection of the selec	ree copy of 'Eurostat Mini-Gu on of Eurostat products and s on of Eurostat Mini-Gu on	A – CESKÁ REPUBLIKA – CYPR RALIA – CANADA – EGYPT – INI ide' (catalogue ervices) erences', the information
vould like to subscribe to or the Data Shop and sal Formula 1: All 9 ther Paper: Paper + PDF: Language requi	er form Statistics in focus (from 1. les office addresses see abornes (approximately 90 issues 360 EUR 264 EUR 432 EUR ired: DE EN Innore of the following seven eral statistics' UR PDF: 30 EUR	1.1999 to 31.12.1999): oove) les) FR themes:	Please send me a from containing a selection Language required: I would like a free so letter on Eurostat processed in the selection of the s	ree copy of 'Eurostat Mini-Gu on of Eurostat products and s on of Eurostat products and s on DE	A – CESKÁ REPUBLIKA – CYPR RALIA – CANADA – EGYPT – INI ide' (catalogue ervices) erences', the information
vould like to subscribe to or the Data Shop and sal Formula 1: All 9 ther Paper: Paper + PDF: Language required Formula 2: One or not paper: 42 El	er form Statistics in focus (from 1. les office addresses see abornes (approximately 90 issues 360 EUR 264 EUR 432 EUR ired: DE EN Innore of the following seven eral statistics' UR PDF: 30 EUR Innore on and finance'	1.1999 to 31.12.1999): Dove) Jes) FR themes: Combined: 54 EUR	Please send me a from containing a selection Language required: I would like a free so letter on Eurostat processed in the selection of the s	ree copy of 'Eurostat Mini-Gu on of Eurostat products and s on of Eurostat Mini-Gu on	A – CESKÁ REPUBLIKA – CYPR RALIA – CANADA – EGYPT – INI ide' (catalogue ervices) erences', the information
would like to subscribe to or the Data Shop and sal Formula 1: All 9 ther Paper: Paper + PDF: Language required Paper: 42 Elemonto 1: Paper: 42 Elemonto 2: Paper: 42 Elemonto 1: Paper: 42 Elemonto 1	o Statistics in focus (from 1. les office addresses see abornes (approximately 90 issue 360 EUR 264 EUR 432 EUR ired: DE EN DE INDICE DE	1.1999 to 31.12.1999): Dove) Jes) FR themes: Combined: 54 EUR	Please send me a from containing a selection between the control between the	ree copy of 'Eurostat Mini-Gu on of Eurostat products and s on DE	A – CESKÁ REPUBLIKA – CYPR RALIA – CANADA – EGYPT – INI ide' (catalogue ervices) erences', the information
would like to subscribe to or the Data Shop and sal Formula 1: All 9 ther Paper: Paper + PDF: Language required: Formula 2: One or note Paper: 42 Element 1: Gene Paper: 42 Element 2: Foon Theme 3: Popu Theme 4: Indus Theme 5: Agric Theme 6: Exter	er form Statistics in focus (from 1. des office addresses see abornes (approximately 90 issues 360 EUR 264 EUR 432 EUR ired: DE EN Decrea Statistics' UR PDF: 30 EUR omy and finance' lation and social conditions stry, trade and services ulture and fisheries' nal trade'	1.1999 to 31.12.1999): Dove) Jes) FR themes: Combined: 54 EUR	Please send me a from containing a selection between the control between the	ree copy of 'Eurostat Mini-Gu on of Eurostat products and s on DE	A – CESKÁ REPUBLIKA – CYPR RALIA – CANADA – EGYPT – INI ide' (catalogue ervices) erences', the information
would like to subscribe to or the Data Shop and sal Formula 1: All 9 ther Paper: Paper + PDF: Language required Paper: 42 Element Paper: 43 Element Paper: 43 Element Paper: 44 Element Paper: 45 Element Paper: 4	er form Statistics in focus (from 1. les office addresses see abornes (approximately 90 issues 360 EUR 264 EUR 432 EUR ired: DE BN nore of the following seven eral statistics' UR PDF: 30 EUR omy and finance' lation and social conditions stry, trade and services ulture and fisheries' nal trade' onment and energy	1.1999 to 31.12.1999): Dove) FR themes: Combined: 54 EUR	Please send me a from containing a selection between the control between the containing a selection between the control between the cont	ree copy of 'Eurostat Mini-Gu on of Eurostat products and s on of Eurostat Mini-Gu on	A – CESKÁ REPUBLIKA – CYPR RALIA – CANADA – EGYPT – INI ide' (catalogue ervices) erences', the information
would like to subscribe to or the Data Shop and sal Formula 1: All 9 ther Paper: Paper + PDF: Language requi Formula 2: One or n Theme 1 'Gene Paper: 42 E Theme 2 'Econ Theme 3 'Popu Theme 4 'Indus Theme 5 'Agric Theme 8 'Envir	er form Statistics in focus (from 1. des office addresses see abornes (approximately 90 issues 360 EUR 264 EUR 432 EUR ired: DE EN Decrea Statistics' UR PDF: 30 EUR omy and finance' lation and social conditions stry, trade and services ulture and fisheries' nal trade'	1.1999 to 31.12.1999): Dove) FR themes: Combined: 54 EUR	Please send me a from containing a selection of the containing a s	ree copy of 'Eurostat Mini-Gu on of Eurostat products and s on DE	A - CESKÁ REPUBLIKA - CYPR RALIA - CANADA - EGYPT - INI ide' (catalogue ervices) erences', the information

If no number in entered, VAT will be automatically applied. Subsequent reimbursement will not be possible.