# The 13 candidate countries' trade with the EU in 2000

# Statistics

in focus

### **EXTERNAL TRADE**

THEME 6 - 8/2001

# Contents

EU's second trade partner1
Slowdown in 19992
Recovery in 20002
Poland and Turkey: the main partners2
Germany: the dominant partner in the EU3
Mainly manufactured goods3



Manuscript completed on: 7/9/2001 ISSN 1024-6878 Catalogue number: KS-NO-01-008-EN-C © European Communities, 2001

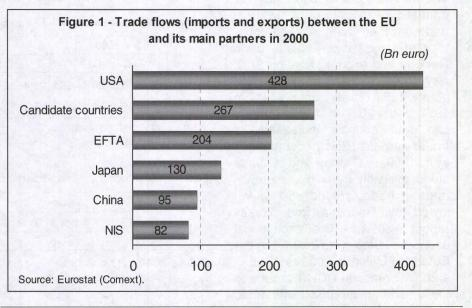
## Tim Allen

In 2000 the group of the 13 candidate countries (CC-13) was the European Union's second biggest trading partner, after the United States. For the candidate countries, the European Union was their major partner, accounting for 65% of their trade in 1999.

After a definite slowdown in 1999, trade between CC-13 and EU-15 picked up noticeably in 2000 (+26.5%).

Poland and Turkey were the Union's leading partners among the CC-13 countries. Germany was easily the candidate countries' main partner among the Member States, and has been for many years.

Trade was generally dominated by manufactured goods, especially machinery and vehicles and other manufactured articles.



### EU's second trade partner

All the candidate countries recorded positive economic growth in 2000 (+5.0%), following negative growth (-0.2%) the previous year. By way of comparison, the 13 candidate countries have a total population of 170 million, i.e. about half the EU total. GDP per capita (expressed in PPS) was 7 900 in 2000, about three times less than in the European Union.

Trade between CC-13 and EU-15 increased considerably in 2000 (+26.5%). CC-13 imports from the European Union amounted to EUR 150.3 billion, while exports totalled 117 billion euro. Between 1995 and 2000 trade between CC-13 and EU-15 rose by a factor of 2.2 (see figure 2). The European Union is now the candidate countries' leading trade partner, accounting for 65% of total trade (intra and extra) in 1999.

For the Union, the candidate countries' share of its total trade was 14% in 2000. When both trade flows (imports and exports) are considered in value terms, the candidate countries emerge as the Union's second biggest trade partner, after the United States (see figure 1). The trade flows between CC-13 and EU-15 were twice as much as between Japan and the EU and three times as much as between the Union and the NIS (see figure 1). Poland, Turkey, Hungary and the Czech Republic were all ranked among the Union's top ten trade partners in 2000.

### Slowdown in 1999

In 1999, primarily as a result of the external effects of the crisis in Russia, the conflict in Kosovo and a slowdown in demand from the EU, the candidate countries' total trade increased only slightly: +2% overall and +6% with the EU. There was virtually no change in imports from the EU, which explains the reduction in the CC-13 countries' trade deficit with the European Union in 1999.

The quarterly figures show that growth in trade between CC-13 and EU-15 picked up noticeably from the end of 1999.

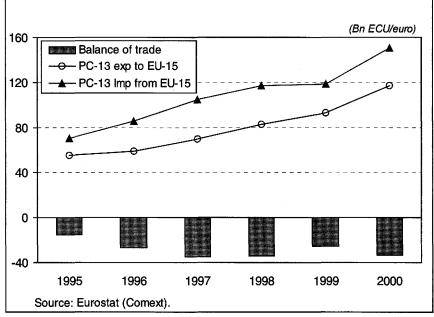
### **Recovery in 2000**

The main feature of 2000 was the dramatic recovery of growth in trade between the candidate countries and the Union. Total trade (imports and exports) rose by 27%, way ahead of the figures recorded before 1999 (for example, +14% in 1998 and +20% in 1997). Every candidate country increased its trade with the EU in comparison with 1999. Cyprus and Estonia stood out with the highest growth rates in trade (around +50%), followed by Romania and Turkey (about +30%). The exceptional economic growth enjoyed by the European Union in 2000 resulted in a 26% increase in CC-13 exports to the Union in comparison with 1999. In terms of value, CC-13 imports from the EU went up by virtually the same amount (+27%). The CC-13 trade deficit with the EU advanced in 2000 to attain a level close to the 1998 figure. The deficit declined slightly in the case of the three Baltic republics, Bulgaria and Poland. On the other hand, Turkey's deficit with the EU increased from 5.5 bn to 12.3 bn euro.

### Poland and Turkey: the main partners

Poland was the EU's leading trade partner among the candidate countries in 2000, ranking ahead of Turkey, Hungary and the Czech Re-





### Table 1 - Trade between CC-13 and EU-15: quarterly figures

(Bn euro)

	1998			1999			2000			2001			
	Q1	Q2	Q3	Q4	Q1	Q2	Q3	Q4	Q1	Q2	Q3	Q4	Q1
Exports	19.6	20.3	20.7	22.1	21.4	22.6	23.0	25.8	27.1	28.6	29.1	32.2	33.0
Imports	27.8	30.1	29	29.9	26.3	29.1	29.2	33.9	33.1	37.4	37.8	42.1	37.0

Source: Eurostat. Data reported by EU Member States.

### Table 2 - Trade of the 13 candidate countries with the EU, 2000

	Value			Var.	Var. 00/99		Var. 99/98		Var. 00/95	
	Exports	Imports	Balance	Exp.	Imp.	Exp.	Imp.	Ехр.	Imp.	
		(Bn euro)				(%	6)			
CC-13	117.0	150.3	-33.3	26	27	12	1	111	113	
Bulgaria	3.1	3.2	-0.1	36	19	• 0	11	67	56	
Cyprus	1.0	3.1	-2.1	66	31	38	11	35	54	
Estonia	3.2	3.3	-0.1	67	35	15	7	255	141	
Hungary	21.9	23.0	-1.1	24	25	13	-11	188	163	
Latvia	1.9	2.0	-0.1	34	21	20	9	68	113	
Lithuania	2.2	2.6	-0.4	33	22	5	-9	122	151	
Malta	1.0	2.8	-1.8	18	34	14	-12-	-7	38.	
Poland	23.1	33.6	-10.5	31	16	11	5	89	120	
Czech Rep.	21.4	23.8	-2.3	27	29	9	3	138	104	
Romania	7.6	8.7	-1.1	32	37	12	0	124	128	
Slovakia	7.0	6.5	0.4	17	18	11	-5	126	105	
Slovenia	6.3	8.1	-1.8	18	17	1	2	47	56	
Turkey	. 17.5	29.7	-12.3	16	- 44	11	7	89	122	

Source: Eurostat. Data reported by EU Member States.

public. These four countries alone accounted for nearly three quarters of total CC-13 trade with the EU. Slovakia, which ranked seventh after Slovenia and Romania, was

the only candidate country to post a positive trade balance with the EU in 2000 as well as in 1999.



### Germany: the dominant partner in the EU

Germany, among the 15 Member States, was easily the top trading partner for the candidate countries and has been for many years. On its own, Germany accounted for more than a third of total EU trade with CC-13. Second and third places were taken by Italy and France. Every Member State, apart from Portugal, recorded a surplus in the trade balance with the candidate countries.

### Mainly manufactured goods

Manufactured goods (SITC 5-8) were the main items of trade in 2000, covering about 90% of all trade (imports and exports). Among these, the main product group was machinery and vehicles (SITC 7), which accounted for half of all trade with the EU in manufactured goods. This group has also shown the most vigorous growth in trade (imports and exports) with the EU since 1995. Lastly, and again with reference to 2000, this group recorded the biggest CC-13 trade deficit with the European Union, primarily because of strong imports of road vehicles (SITC 78). The CC-13 countries achieved a surplus in trade with the EU in miscellaneous manufactured articles (SITC 6+8), mainly thanks to trade in clothing and furniture (SITC 84 and 82).

Trade in energy products (SITC 3) rose by more than 50% in value terms because of the increase in the price of oil. In volume terms, there was virtually no change in the amount of trade. Since energy products account for only minor part of trade between CC-13 and EU-15, there was a relatively little impact on overall trade figures in value terms.

### Table 3 - Trade of EU Member States with CC-13, 2000

Danar		Value		Var.	00/99	Var.	99/98	Var.	00/95
Repor- ter	Imports	Exports	Balance	lmp.	Exp.	lmp.	Exp.	lmp.	Exp.
		(Bn euro)				(9	%)		
EU-15	117.0	150.3	33.3	26	27	12	1	111	113
B	4.6	6.5	1.8	28	27				
DK	2.2	2.2	0.0	19	8	12	-2	106	70
<b>D</b>	50.6	57,4	6.8	20	23	12		95	101
EL	1.8	2.5	0.7	46	54	-2	2	101	116
Е	3.0	5.4	2.4	- 34	57	17	1	139	234
F	9.7	14.9	5.2	31	25	14	9	116	145
IRL	8.0	1.7	0.9	30	- 59	69	30	379	292
I .	13.3	20.4	7.1	27	32	11	-3	91	88
L	0.2	0.3	0.1	93	31				
NL	6.1	8.5	2.4	18	29	12	4	104	123
A	9.4	10.1	0,7	34	16	12	7	167	94
Ρ	0.8	0.5	-0.3	61	55	23	6	241	186
FIN	2.0	4.4	2.4	61	25	2	1	142	137
S	3.6	5.3	1.7	43	17	11	18	155	165
UK	9.0	10.3	1,3	33	39	13	5	141	116

Source: Eurostat (Comext).

### Table 4 - Trade of CC-13 with EU by product group, 2000

Var. 00/95	
. Imp.	
113	
43	
25	
23	
132	
122	
105	
150	
92	
9	

Source: Eurostat. Data reported by EU Member States.

### Table 5 - Trade balance of CC-13 with EU, by main products

	Product group SEC Boy 2	1995	1999	2000		
	Product group SITC-Rev. 3	(Bn ECU/euro)				
	Highest deficits					
78	Road vehicules	-3.60	-2.88	-6.55		
74	General industrial machinery & equipment	-3.36	-4.76	-5.19		
72	Machinery special. for particular industries	-3.62	-4.07	-4.83		
	Highest surpluses					
84	Articles of apparel and clothing accessories	7.45	10.16	11.45		
82	Furniture	1.41	2.57	3.25		
24	Cork and wood	1.15	1.83	2.03		

Source: Eurostat. Data reported by EU Member States in relation to CC-13 countries.

### > ESSENTIAL INFORMATION - METHODOLOGICAL NOTES

Groups of countries: EU: EU-15. NIS: countries of the former USSR. EFTA: Countries of the European Free trade agreement.

<u>CC-13:</u> There are thirteen applicant countries: Bulgaria (BG), Cyprus (CY), Czech Republic (CZ), Estonia (EE), Hungary (HU), Latvia (LV), Lithuania (LT), Malta (MT), Poland (PL), Romania (RO), Slovakia (SK), Slovenia (SI) and Turkey (TR).

Data source: Custom data reported by the EU Member states and stored in Eurostat Comext database. System: Special trade. Statistical values: CIF for imports and FOB for exports. In this report, 1 Bn euro= 1000 million euro



# **Further information:**

### **Reference** publications

External and intra-EU trade - monthly statistics Title Catalogue No KS-AR-01-009-EN-C

Databases

Comext, Domain EC Special Trade

To obtain information or to order publications, databases and special sets of data, please contact the Data Shop network:

Price

**EUR 20** 

BELGIQUE/BELGIË	DANMARK	DEUTSCHLAND	ESPAÑA	FRANCE	ITALIA – Roma
Eurostat Data Shop Bruxelles/Brussel Planistat Belgique Rue du Commerce 124 Handelsstraat 124 B-1000 BRUXELLES / BRUSSEL Tel. (32-2) 234 67 50 Fax (32-2) 234 67 51 E-mail: datashop@planistat.be	DANMARKS STATISTIK Bibliotek og Information Eurostat Data Shop Sejrøgade 11 DK-2100 KØ/BENHAVN Ø Tif. (45) 39 17 30 30 Fax (45) 39 17 30 03 E-mail: bib@dst.dk	STATISTISCHES BUNDESAMT Eurostat Data Shop Berlin Otto-Braun-Straße 70-72 (Eingang: Karl-Marx-Allee) D-10178 BERLIN Tel. (49) 1888 644 94 27/28 Fax (49) 1888-644 94 30 E-Mail: datashop@statistik-bund.de	INE Eurostat Data Shop Paseo de la Castellana, 183 Oficina 009 Entrada por Estébanez Calderón E-28046 MADRID Tel. (34) 91 583 91 67 Fax (34) 91 579 71 20 E-mail: datashop.eurostat@ine.es	INSEE Info Service Eurostat Data Shop 195, rue de Bercy Tour Gamma A F-75582 PARIS CEDEX 12 Tél. (33) 1 53 17 88 44 Fax (33) 1 53 17 88 22 E-mail: datashop@insee.fr	ISTAT Centro di Informazione Statistica Sede di Roma, Eurostat Data Shop Via Cesare Balbo, 11a I-00184 ROMA Tel. (39) 06 46 73 31 02/06 Fax (39) 06 46 73 31 01/07 E-mail: dipdiff@istat.it
ITALIA – Milano	LUXEMBOURG	NEDERLAND	NORGE	PORTUGAL	SCHWEIZ/SUISSE/SVIZZERA
ISTAT Ufficio Regionale per la Lombardia Eurostat Data Shop Via Fieno 3 I-20123 MILANO Tel. (39) 02 80 61 32 460 Fax (39) 02 80 61 32 304 E-mail: mileuro@tin.it	Eurostat Data Shop Luxembourg BP 453 L-2014 LUXEMBOURG 4, rue Alphonse Weicker L-2721 LUXEMBOURG Tél. (352) 43 35-2251 Fax (352) 43 35-2221 E-mail: dslux@eurostat.datashop.lu	STATISTICS NETHERLANDS Eurostat Data Shop-Voorburg Postbus 4000 2270 JM VOORBURG Nederland Tel. (31-70) 337 49 00 Fax (31-70) 337 59 84 E-mail: datashop@cbs.nl	Statistics Norway Library and Information Centre Eurostat Data Shop Kongens gate 6 Boks 8131 Dep. N-0033 OSLO Tel. (47) 21 09 46 42/43 Fax (47) 21 09 45 04 E-mail: Datashop@ssb.no	Eurostat Data Shop Lisboa INE/Serviço de Difusão Av. António José de Almeida, 2 P-1000-043 LISBOA Tel. (351) 21 842 61 00 Fax (351) 21 842 63 64 E-mail: data.shop@ine.pt	Statistisches Amt des Kantons Zürich, Eurostat Data Shop Bleicherweg 5 CH-8090 Zürich Tel. (41-1) 225 12 12 Fax (41-1) 225 12 99 E-mail: datashop@statistik.zh.ch Internet: http://www.zh.ch/statistik
SUOMI/FINLAND	SVERIGE	UNITED KINGDOM	UNITED KINGDOM	UNITED STATES OF AMERICA	
STATISTICS FINLAND Eurostat Data Shop Helsinki Tilastokirjasto PL 28 FIN-0022 Tilastokeskus Työpajakatu 18 B. 2. Keros, Helsinki P. (358-9) 17 34 22 21 F. (358-9) 17 34 22 79 Sähköpösti: da- tashop, Iilastokeskus@tilastokeskus.fi Internet: http://www.tilastokeskus.fitk/kk/datashop.html	STATISTICS SWEDEN Information service Eurostat Data Shop Karlavägen 100 - Box 24 300 S-104 51 STOCKHOLM Tfm (46-8) 50 69 48 01 Fax (46-8) 50 69 48 09 E-post infoservice@scb.se Internethttp://www.scb.se/info/datasho p/eudatashop.asp	Eurostat Data Shop Enquiries & advice and publications Office for National Statistics Customers & Electronic Services Unit 1 Drummond Gate - B1/05 LONDON SW1V 2QQ United Kingdom Tel, (44-20) 75 33 56 76 Fax (44-163) 81 27 62 E-mail: eurostat datashop@ons.gov.uk	Eurostat Data Shop Electronic Data Extractions, Enquiries & advice - R.CADE 1L. Mountjoy Research Centre University of Durham DURHAM DH1 3SW United Kingdom Tel: (44-191) 374 73 50 Fax: (44-191) 384 49 71 E-mait: <u>cade@dur.ac.uk</u> Intermet: http://www-rcade.dur.ac.uk	HAVER ANALYTICS Eurostat Data Shop 60 East 42nd Street Suite 3310 NEW YORK, NY 10165 USA Tel. (1-212) 986 93 00 Fax (1-212) 986 69 811 E-mail: eurodata@haver.com	

Media Support Eurostat (for professional journalists only): Bech Building Office A3/48 • L-2920 Luxembourg • Tel. (352) 4301 33408 • Fax (352) 4301 32649 • e-mail: eurostat-mediasupport@cec.eu.int

### For information on methodology

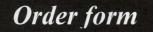
Tim Allen, Eurostat C/4, L-2920 Luxembourg, Tel. (352) 4301 35098, Fax (352) 4301 34339, E-mail: timothy.allen@cec.eu.int Eurostat thanks A. Petermann, S. Quefelec and C. Pochet for their collaboration on this report. **ORIGINAL:** French

Please visit our web site at www.europa.eu.int/comm/eurostat/ for further information!

### A list of worldwide sales outlets is available at the Office for Official Publications of the European Communities.

2 rue Mercier – L-2985 Luxembourg Tel. (352) 2929 42118 Fax (352) 2929 42709 Internet Address http://eur-op.eu.int/fr/general/s-ad.htm e-mail: info-info-opoce@cec.eu.int

BELGIQUE/BELGIË – DANMARK – DEUTSCHLAND – GREECE/ELLADA – ESPAÑA – FRANCE – IRELAND – ITALIA – LUXEMBOURG – NEDERLAND – ÖSTERREICH PORTUGAL – SUOMI/FINLAND – SVERIGE – UNITED KINGDOM – ISLAND – NORGE – SCHWEIZ/SUISSE/SVIZZERA – BALGARIJA – CESKÅ REPUBLIKA – CYPRUS EESTI – HRVATSKA – MAGYARORSZÅG – MALTA – POLSKA – ROMÅNIA – RUSSIA – SLOVAKIA – SLOVENIA – TÜRKIYE – AUSTRALIA – CANADA – EGYPT – INDIA ISRAËL - JAPAN - MALAYSIA - PHILIPPINES - SOUTH KOREA - THAILAND - UNITED STATES OF AMERICA



I would like to subscribe to Statistics in focus (from 1.1.2001 to 31.12.2001): (for the Data Shop and sales office addresses see above)

Formula 1: All 9 themes (approximately 140 issues) 

Paper: EUR 360

Language required: DE DE EN DFR

- Formula 2: One or more of the following seven themes:
  - Theme 1 'General statistics' D Paper: EUR 42
  - Theme 2 'Economy and finance'
  - Theme 3 'Population and social conditions'
  - Theme 4 'Industry, trade and services
  - Theme 5 'Agriculture and fisheries'
  - Theme 6 'External trade'
  - Theme 8 'Environment and energy D Paper: EUR 84
    - Language required: DE DE EN DFR

Statistics in focus can be downloaded (pdf file) free of charge from the Eurostat web site. You only need to register. For other solutions, contact your Data Shop.

Please send me a free copy of 'Eurostat mini-guide' (catalogue contain-ing a selection of Eurostat products and services) Language required: DE DE EN DFR

I would like a free subscription to 'Statistical References', the information letter on Eurostat products and services Language required: T EN

Lunguug		
	☐ Mrs lock capitals)	☐ Ms
Surname:	and the second	Forename:
Company:		Department:
Function:	Linen in the	and the second second second
Address:		the backward of the and the second
Post code:	2.18.18.1973	_ Town:
Country:		
Tel.:	1997 - 1997 - 1997 - 1997 - 1997 - 1997 - 1997 - 1997 - 1997 - 1997 - 1997 - 1997 - 1997 - 1997 - 1997 - 1997 -	_ Fax:
E-mail:	Personal States	

Payment on receipt of invoice, preferably by:

- Bank transfer
- Visa 🗖 Eurocard

Card No: Expires on: Please confirm your intra-Community VAT number:

If no number is entered, VAT will be automatically applied. Subsequent reimbursement will not be possible.