THE CIS – DOES THE REGIONAL HEGEMON FACILITATE MONETARY INTEGRATION?*

David G Mayes and Vesa Korhonen

University of Auckland Bank of Finland Bank of Finland

Abstract

We consider the likely economic impact and prospects for monetary integration among Belarus, Kazakhstan, the Russian Federation and Ukraine as part of the Single Economic Space they have agreed to set up. A monetary union among these countries poses three interesting issues for the structure and process of integration: they have already been members of a wider currency union that collapsed, so it is necessary to handle the problems of history; secondly the union would be of very unequal size with the Russian Federation outweighing the others taken together, so we must consider how the national interests would be balanced; lastly natural resources, particularly oil and gas pose problems for dependence and for the determination of the external exchange rate.

JEL codes: F16, E63, E42

Monetary union, CIS, economic integration

I Introduction

After the Soviet Union collapsed in 1991, eleven of the former constituent republics immediately established the Commonwealth of Independent States – the CIS – with a 12th former republic joining slightly later, while Estonia, Latvia and Lithuania went their way and became members of the European Union, and are hoping to join the euro area shortly. Succinctly, the CIS has been handling the disintegration and integration between the members, covering in principle a vast range of areas

^{*} Corresponding author David G Mayes, Bank of Finland, PO Box 160, 00101 Helsinki, Finland, email <u>david.mayes@bof.fi</u> currently Visiting Professor Department of International Business, University of Auckland, Private Bag 92019, Auckland Mail Centre Auckland 1148, New Zealand <u>d.mayes@auckland.ac.nz</u> tel +358503443453. We are grateful to the referee, Gunter Schnabl, George von Furstenburg and Iikka Korhonen for comments. The views expressed are those of the authors and may not coincide with any held by the Bank of Finland.

and issues over time. As a step of market integration, eleven CIS countries concluded a regional free trade agreement in 1994, although the regional free trade area (for goods) set up became partly confused by the emergence of some 30 bilateral free trade agreements between the CIS countries in the course of the 1990s. In addition, three countries signed an agreement in 1995 with the aim of creating a customs union (now increased to six, Kyrgyzstan and Tajikistan being the other two members and labelled the Euro-Asian Economic Community).

In 2003, four CIS countries (Russia, Belarus, Ukraine and Kazakhstan) established the Single Economic Space in principle. This involves the forming of a single market, including an objective of creating a monetary union. As this is an agreement in principle, the details of what would constitute a 'single market' are not spelt out and it is not clear that all the signatories have the same interpretation of it (Sushko, 2004). Since then, Kazakhstan has at times expressed rather strong hesitation about staying in the enterprise, while the position of Ukraine has changed to virtual rejection of the idea especially since the election of President Yushchenko at the beginning of 2005. Belarus on the other hand has developed a clear agreement in principle for monetary union with the Russian Federation, whose date for completion is reviewed annually. The Union State Treaty of 1999 gave January 1, 2008 as the date (Gulde et al., 2004). Progress seems to have stalled at present because of the difficulty in finding a balance between the recognition of the sovereign rights they each have as independent countries and the economic dominance of the Russian Federation in practice. Indeed, in January 2007, after this paper was completed, a dispute arose with Russia trying to press Belarus, to join the Federation, Gazprom doubling prices and Belarus imposing a transit tax to compensate. After a brief stop in shipments Belarus withdrew the tax and negotiations are set to resume. At present each of the four countries has its own currency and is practising a form of exchange rate targeting that is resulting in relatively stable nominal exchange rates. Although Ukraine has introduced more flexibility and expressed a longer term wish to move to inflation targeting IMF (2005b).

The situation has changed dramatically since the Russian crisis and default in 1998. Inflation is under control in all countries, although the position in Belarus is fragile exacerbated by the current dispute with the Russian Federation, and economic growth is strong. It is not clear how much of this is a recovery from an unusually depressed state and how much an improved growth path that will continue. Coupled with the trauma of the years following the collapse of the Soviet Union it is very difficult to find a basis in data that is very relevant for assessing the prospects for a sustainable monetary union. Not only that but the usual problem applies that it is necessary to take account of the Lucas critique and ask how, in the event of membership, would behaviour change to meet those new circumstances (Frankel and Rose, 1998; De Grauwe and Mongelli, 2005). This is perhaps the only area where the major disruptions of the last few years might provide useful data as they do at least show how the countries have responded to major regime change, economically, politically and socially.

II The Context for Monetary Union

There are two questions that need to be addressed in assessing the economic context for monetary union. The first is whether the loss of the nominal exchange rate as an adjustment mechanism is likely to impose significant costs on a country. These derive from a combination of whether the country is likely to be exposed to different shocks from the union as a whole, to which monetary policy responds and the way in which the country is likely to respond to shocks when inside the union. The second is the extent of the possible gains from integration. This is all forward-looking. While the OCA and related criteria, such as the convergence criteria laid down in the Maastricht Treaty for membership of the euro area, are helpful guides to spelling out the detail of what this may involve they tend to be backward-looking (Schelkle, 2001). Experience in the EU (Hughes-Hallett and Richter, 2006) suggests that this tends to underestimate the degree of future convergence and reduction in the asymmetry of shocks in behaviour and their impact. In this assessment of the suitability of the four CIS countries for monetary union on the basis of their existing characteristics, it may be helpful to compare them to both the OCA and Maastricht criteria.

There is no single accepted list of the OCA criteria following Mundell's (1961) exposition and views of their nature and impact have evolved considerably (Grubel, 2005). We therefore follow the list of 10 criteria set out by Edwards (2006), as this is one of the broader and most recent considerations. This does not imply support for any particular list.

Optimal Currency Area Criteria (Edwards, 2006)

- Factor mobility, particularly labour, across the union
- High level of trade across the union
- Different/diversified composition of output and trade across countries
- Price and wage flexibility across members of the union
- Similar inflation rates across countries
- Financial markets integrated across countries
- No 'fiscal dominance' in the individual countries
- Low and similar levels of public debt in the different countries
- Countries exposed to similar or synchronised external shocks
- Political co-ordination across countries

However, these criteria are only a guide. They are not of equal importance and forming an overall assessment involves a rather arbitrary aggregation. Their applicability also depends on what the outside option is. The scope for further gain may be small if much of the ingredients of a union are already in place (as for countries such as Estonia that are operating a long-standing currency board backed by the euro inside the EU). The likelihood of any such union taking place or being sustained is much more a political concern and we address that in a later section of the paper. Here we simply run through the economic characteristics of the four countries in this context. In particular, we do not attempt to replicate the helpful analysis in Chaplygin et al. (2006), which concentrates on the asymmetry of structure and shocks among the four countries

The most obvious issue is disparity in size. The Russian Federation is not only twice as large as its prospective partners in terms of population (145 million compared to 75 million – Belarus 10, Kazakhstan, 17, Ukraine, 48) but it has a much higher GDP per head (Figure 1), nearly double that of Belarus and getting on for three times that of Ukraine, if we take US dollar nominal values, and 40 to 50% higher even if we consider GDP per capita based on purchasing-power-parity. Kazakhstan is growing more rapidly (Figure 2) so the gap is closing. Despite the fact that the Russian Federation itself has been growing by over six percent a year recently, the other countries have been outperforming it, with the exception of Ukraine in 2005. Thus the relationship among the partners will be rather different from that in a modern currency union and would be somewhat more akin to early colonial currency unions, where the home country was dominant. Indeed in many respects it would be similar to rubleisation with an agreement to share seignorage. Given the lack of wish to recreate history, clearly a new union would have to be rather more sensitive to the position of the smaller countries as independent sovereign entities, which may not be likely.

Some other economic indicators show greater convergence. Inflation in Kazakhstan (Figure 3) has been relatively low despite economic growth of around 10 percent a year, assisted by its role as an oil producer. Performance in Ukraine has been worsening somewhat, while Belarus has seen a successful reduction from very high levels and is hoping to reach single figures. However, it is worth noting how this last adjustment has been achieved (Figure 4) as Belarus has been managing its real exchange rate over the period and thereby seeing a substantial but smooth nominal adjustment with respect to both its potential partners and with respect to the US dollar. Since the other countries have in effect been managing their exchange rates, mainly with respect to the US dollar, they have not moved markedly with respect to each other. Nevertheless, inflation in the region was still above 10 percent in 2005 and substantial macro-economic adjustment would be required to bring it to the levels prevailing in many of the other European transition economies.

Taken together therefore these factors give a relatively favourable outlook on nominal convergence if the countries continue to move in the same relative directions, provided that the adverse movement of Ukraine is temporary and the countries, Belarus in particular, do indeed get inflation down, although the fact that the share of administered prices in the countries varies considerably (from around zero in CPI in Kazakhstan to 13% in Russia and 27% Belarus according to EBRD (2005)) which could bring complications to the convergence path. However, while the consequences of a real appreciation under a fixed nominal exchange rate might be very unpleasant for Belarus, it might be a practical way of bringing the relative inflation to an end. Such fixing proved effective in a number of other former members of the Soviet Union. Furthermore the fact that three of the countries have something close to fixed exchange rates anyway suggests that the extra step of monetary union may not be very drastic economically. Governments have already decided that fixity offers greater benefits than adjustment, although it should be recognised that in Russia, Kazakhstan and Ukraine the authorities have contained the upward pressures arising from external surpluses on the nominal exchange rate, which has made disinflation elusive. Monetary union should be a much more credible peg than present arrangements.

The current account position (Figure 5) is also promising, as the Russian Federation and Kazakhstan are running substantial surpluses as a result of the strength of their raw material prices, and Ukraine and Belarus are close to balance. However, those latter balances would be ephemeral if the Russians were to charge full world prices for their oil and gas exports, and disputes with Ukraine and now Belarus over the last year or so suggest that this is an important bargaining counter that can be used in the inter-country bargaining. (Both countries are now on the way to having to pay for their Russian gas and oil imports at prices approaching the world level.) Not surprisingly given their size, the Russian Federation is much more important as a trade partner to the others than they are to it (Table 2). (Imports from the Russian Federation are 30% of the total in Ukraine, 45% in Kazakhstan and 60% in Belarus, whereas the reverse flows are only 5-8% of Russian imports, giving a total share of 20%, which is significant but not overwhelming.) Other bilateral shares did not exceed 5% in 2003.

If we consider bilateral trade balances the position is different, but this is no longer relevant in the same way once the union has been formed. The accumulation of regional claims within the union is of no different concern than within a country, although, of course, without any federal regional policy this will be accounted for by private sector claims and national structural and fiscal policies. It is

instructive that the current balance does not feature in the convergence criteria for the euro area, it is the overall ability to maintain a largely unchanged exchange rate without undue strain that is the relevant criterion. Nevertheless one serious worry in the background must be that because of the 1998 problems inter alia, the ruble appears to be undervalued (IMF, 2005a). This implies, that as time passes the base for all of the countries with respect to third currencies will tend to rise – this would be in addition to the general rise in the price level that can be expected as income per head rises relative to that in the more advanced countries.

Nevertheless, such undervaluations (and overvaluations for that matter) can be very persistent and while the ruble is towards the edge of the distribution, other transition countries, such as the Czech Republic, are similarly below the average relationship (IMF, 2005a, Box 2). This would imply that the region could suffer from the Dutch disease, although the extensive reinvestment of oil income in a fund, like that in Norway, helps reduce the pressure. The Russian oil price stabilisation fund, set up in 2004, will probably do the same and thereby go so way to stabilising the impact on the other countries. However, the IMF (2005b) also believes the hryvnia to be undervalued so the major question may relate to real exchange rate between the Russian federation and its partners. In the case of Kazakhstan, there appears to be little worry (IMF, 2006) as the tenge is in the view of the IMF even more undervalued and likely to continue to appreciate. Indeed the issue is whether there would be sufficient appreciation before any permanent fixing to the ruble. Any problems of overvaluation are thus more likely in the future than in the present, unlike the case when countries, such as the UK, tried to rejoin the gold standard after the first world war.

Figures 6 and 7 cover what have been the most contentious convergence criteria in the EU, namely, government debt and deficit ratios. Here again the position is relatively promising. The Russian default reorganised the basis for sustainable fiscal policy and with strong revenues as a result of the surge in oil and other raw materials prices, the economy has been seeing surpluses and a run down in debt. Total government debt is now approaching 10% of GDP, a small proportion of the EU 60% criterion, and the surplus in 2005 was approaching 8%. Since some of the revenue base is subject to substantial fluctuation, not expanding spending to meet the recent increases is prudent. Kazakhstan is in the same position with respect to the deficit (surplus) the government has accumulated even slightly less debt and external debt is falling rapidly. Belarus is also in a favourable government debt position, with a debt ratio of less than 10% and trivial external debt. While it has been running deficits, these are clearly within the EU guideline, and with a strong growth rate should be sustainable. The Ukrainian government debt, at well over 20%, and deficit ratios are also within the normal bounds, although their position is the weakest of the four countries. The IMF (2005a,b) has ex-

pressed concern about the fragility of the position once favourable economic conditions cease. Even so, the EU criterion is itself a decidedly arbitrary number based on the average position at the time and expected growth rates, and this may not be much of a concern.

The four countries have a substantial industrial sector (Table 1). While Belarus and Ukraine have similar shares of manufacturing to most of their western European neighbours, both the Russian Federation and Kazakhstan have much stronger natural resource sectors. This becomes obvious if we consider exports (Figure 8). The dominance of oil in Kazakhstan is obvious, substantially exceeding even the high share in Russia, even if metals, metal products and precious stones are added in. It is also clear that metals feature strongly in the export structure of the Ukrainian economy, although in the Ukrainian and also Belarusian case it is the importance of agriculture which distinguishes it from the other three countries. However, what seems surprising at first blush is the fairly strong showing of Belarus in oil products. The source of this is clear from Figure 9. Belarus has been importing oil and gas from the Russian Federation and exporting the products after refining – a reflection of the structure of its industry in the Soviet Union days.

One aspect of the difference in the economies worth pointing out is the continuing dominance of the state in Belarus, with state banks dominating the financial system and state firms much of the productive sector. The role of market mechanisms in adjustment has so far been and probably will still for some time to come be clearly small and hence 'asymmetric'.

If we move beyond trade, it is clear, Table 3, that mutual FDI by the Russian Federation and the entire CIS is small compared to Russian FDI as a whole. However, Belarus, Kazakhstan and Ukraine are clearly the most important partners among the CIS in this regard (Table 4). Thus although the sums may be relatively small they do indicate the relative importance of the relationships. With the rise in oil price, foreign exchange reserves in the Russian Federation have raced away, rising from 188\$bn to 289\$bn between January and November 2006 alone. Kazakhstan's reserves have risen even faster, from 8.1 to 15.1\$bn but this is an order magnitude smaller in absolute size. During the same period Belarus and Ukraine have had difficulty maintaining the level of reserves at around 1.4\$bn and 14.1\$bn¹

We thus see quite a wide range of disparities in economic structure among the four countries but nevertheless some clear convergence in terms of the EU's Maastricht criteria for membership of EMU. However, this does not cover the issue of asymmetry in the shocks likely to hit the four coun-

¹ Ukrainian figures relate to 2005 (all from IMF).

tries, which is a significant factor affecting the desirability of a common monetary policy. We consider this next.

2 Benefits

Chaplygin *et al.* (2006) provide a helpful analysis of how a monetary union among the Russian Federation, Belarus, Kazakhstan and Ukraine might work out. They focus in a sophisticated manner on the nature of asymmetric shocks and responses that might be expected, which tends to be the key feature of modern assessments of the potential gains/costs from integration. However, they have a strong focus on what they see as costs 'a currency union ... is likely to be expensive in terms of increased instability and lost performance.' (p.64). They are concerned that the Russian Federation is likely to be a source of supply shocks and that because of its dominant position the other three countries will have to adjust. They argue (p.63) that for the costs of forming a monetary union to be small, the within group cyclical correlations must approach unity and the shocks must have roughly equal variances. They are very clearly far from this and hence the authors conclude that 'the costs for each country will be at least one standard deviation larger than the adjustment costs which that country would have faced with floating exchange rates. A currency union will not come cheap.' (p.64).

However, there is little discussion of whether there are likely to be any compensating benefits or whether behaviour, including policy, would be different if the countries were to form a monetary union. Belarus, for example, is distinguished by monetary shocks in the past, a feature which would be likely to disappear in a monetary union. As is clear from the foregoing discussion, the structure of the four countries and their trade in particular is fairly different ('asymmetric' in the jargon of the literature) being largely dominated by inter rather than intra-industry trade. Kazakhstan is a supplier of inputs to the Russian Federation and the Russian Federation a supplier to Belarus, which gives an indication of the sequence of effect of supply shocks, while demand shocks are quite well correlated between the Russian Federation and Belarus (over 0.5 with a two quarter lag, according to Chaplygin et al. (2006)), giving a clear reflection of their close integration in a wide range of products. Chaplygin et al's innovation in looking at the correlogram of shocks over a four year interval rather than simply the contemporaneous correlation is highly informative as it gives an indication of the sequence of events.

What we see therefore is a group of structurally different countries, with more limited mutual trade than one might expect given their location and previous relationship. There is some capital mobility but, on the whole, limited labour mobility (although there have been some fairly substantial outflows from Kazakhstan to Russia (Chaplygin *et al.*, 2006, Table 3). The authors take this to imply that the mechanisms for flexible wage and price adjustment by these countries, if they join a monetary union, are limited. However, the future scope may be greater than they suggest. It is difficult to get reliable figures on the extent of migration among the four countries or indeed on migration from them to other countries, and the official figures that Chaplygin *et al.* use are likely to be a major understatement. Chaplygin *et al.* also note that there have been no fiscal transfers from one country to another to help offset any asymmetric shocks, although one might wish to argue that the pricing of oil and gas exports from the Russian Federation has represented an element of fiscal transfer and one that fluctuates in response to what would otherwise be energy shocks. However, this mechanism is now rapidly disappearing as prices are being raised to market levels.

One way of looking at the issue therefore would be to suggest that there could be substantial payoff from a closer union, with production patterns being turned towards a more efficient structure and competition being increased to heighten this improvement. Chaplygin *et al.* argue that hegemony means that rather the opposite is likely to occur. It would be difficult for the smaller states to develop new industries that would be able to compete effectively with their Russian counterparts. Furthermore, some of the major benefits that emerge for small countries, from lower interest rates may not be present if the hegemon itself does not enjoy these rates. To some extent a larger country gets a lower risk premium simply because it is large enough and diversified enough to absorb many of the shocks that hit economies. This is clearly the case for the Russian Federation with its considerable geographical spread, natural resource base and sheer economic size. In any case the importance of the Russian Federation in Belarus's trade is already so large that the scope for net trade creation will be limited.

Since the difficulties culminating in the 1998 crisis and default the economic stability and fiscal strength of the country has improved considerably and it is no longer the case that it offers a worse prospect to other countries, as it did earlier. Indeed, other than Kazakhstan, the other countries show typical signs of the weakness that all transition economies face, with revenue earning being a consequence of economic success but the costs of transition being felt up front. Several of the new EU member states are still facing the same difficulties. As IMF (2005b) notes, Ukraine has been finding that exchange rate fixity with the US dollar has not been offering a satisfactory anchor for inflation. Although allowing the rate to appreciate and move more closely with the euro has helped, finding an effective substitute anchor is still to come as full inflation targeting is still something for the future.

If monetary union itself has conditions for fiscal discipline then it could be that the agreement would act as a more credible restraint on fiscal excess than national forces. Unfortunately, the experience in the European Union gives only a limited signal in this regard. Behaviour in the convergence period was much more sustainable than that in the years that preceded it. Although there has been some clear weakening in resolve compared to the Stability and Growth Pact, nevertheless performance remains a great deal more prudent than that in the pre-convergence years (Mayes and Virén, 2007). Restraint is far less than that imposed within federations when often the lower levels of government are heavily restricted in the borrowing they can undertake and may have balanced budget requirements that are clearly enforceable. However, it is not clear that the net impact on the countries other than the Russian Federation would be negative in this regard. Nevertheless it is inherent in the term 'hegemony' that the Russian Federation could have strong bargaining power over its partners. The importance of the pricing of energy inputs has already been felt. With a strong role for the state and concentrated industry, the ability to use economic power as a negotiating device would be considerable. Hegemony is exercisable both inside and outside monetary union.

It is thus possible that in addition to the typically small gains from reduced transactions costs, lower barriers, economies of scale and increased efficiency through competitiveness, the smaller states might gain considerably from importing the financial market benefits of the Russian economy's diversification and strength, and further credibility from restraint on their ability to run up unsustainable debt. However, with the levels of efficiency estimated for Ukraine (IMF, 2005b) at two thirds of that in the Russian Federation and less than half that in neighbouring Hungary, the efficiency gains could also be large. There is bargaining power on both sides. Not only does Kazakhstan have considerable natural resources itself, which make it a desirable partner for others, but both Ukraine and Belarus have an alternative EU option as a partner, even though this is somewhat distant at present. The Russian Federation sets considerable store by having its immediate neighbours in its sphere of influence. The costs it might pay by having them in a single market and a monetary union may well be thought small in comparison.

All of these remarks are tentative and the opposite line of argument could be followed. Nevertheless there is clear scope for a change in behaviour that would result in the four countries moving increasingly towards the conditions felt necessary for an optimum currency area. Gulde *et al.* (2004), looking just at the possible monetary union between the Russian Federation and Belarus, come to a similar conclusion that the pressures entailed might result in Belarus making many of the changes necessary to have a more stable and sustainable range of economic policies. One of the problems with the credibility of any such moves (Odling-Smee, 2003) is that it is how investors view it that matters, not simply what the authorities chose to do or how they present it. There are many oppor-

tunities in the transitional period when union is not certain but Belarus is moving away from its present regime for a loss in credibility to make finding a new anchor difficult (Schipke, 2002). Schnabl (2005) argues that if anything the four countries' exchange rate regimes are diverging at present. Their weaknesses suggest that they need a joint external anchor. While until recently this might have been the US dollar, the movement towards the euro by the Russian Federation makes this more complicated.

3 Costs

The major problem for the countries is the unequal importance of the partners. It is by no means clear that a union would involve all countries at the same time, especially considering the fluctuating opinions in Ukraine where the President is currently clearly opposed. If we take therefore the most realistic possibility of the union between the Russian Federation and Belarus the major problem is to come up with a structure where both the relative size of the countries is acknowledged but the fact that they are both sovereign countries is also taken into account. Thus from the point of view of monetary policy it is clear that it should be aimed at the area as a whole in terms of its relative economic importance. Thus Belarus would be no more important in the total calculation than an oblast in the Russian Federation of equivalent size.² This does not mean that all regions in the monetary union should be given equal weight any more than it does in the EU (Mayes and Virén, 2006).

The responsiveness of 'regions' to changes in the setting of the instruments of monetary policy varies across a monetary union as it is affected by industrial and economic institutions. Furthermore it appears that responsiveness varies nonlinearly according to where the region is in the business cycle. When economies are growing rapidly (compared to trend) inflation is much more responsive to changes in economic pressure than when the economy is doing badly, when inflation is virtually invariant to fluctuations in the real economy. Hence, if parts of the whole economy are out of phase with each other in the business cycle this must be taken into account in setting policy, as simple arithmetic aggregation can be decidedly inaccurate for a nonlinear relationship. Nevertheless in a comparison of the behaviour of Belarusian and Russian Federation monetary policies Pelipas and Tochnitskaya (2006) find noticeable similarities, so this problem may turn out to have only limited importance..

 $^{^2}$ Indeed it could be a useful exercise to explore how existing Russian oblasts are affected by membership of the Federation and its single currency as an indicator of the potential position of Belarus. A similar analysis is undertaken by Coleman (2001), comparing the position of Queensland and New Zealand in an Australasian monetary union.

Thus from a purely technical point of view, when it comes to the setting of policy in a monetary union, the component regions should be treated in the same way whether they are parts of a single country or independent countries. Thus the specific needs of a small region will have little impact on the appropriate policy decision for the union as a whole. However, from a political perspective the balance of power in taking decisions over how policy is to be set needs to be a much closer reflection of the number of sovereign countries involved. Each country expects to have a say however small it is. Thus the Russian Federation could expect to be outvoted if there are several members or at least an agreement (consensus in the words of the Eurosystem) would be required if there are only two parties. Chaplygin (2006) provides a discussion of some of the issues affecting the decision.

In practice both sides of this arrangement are difficult for members. Belarus would like a more equal consideration in the setting of policy while the Russian Federation would prefer to be able to decide all issues. This is a difficult relationship where is it is difficult to find precedents. If one country is a hegemon then it will tend to wish to exert hegemony (tautology ignored). For this not to be the case the larger partner needs to be clear that decision-making will be run on the basis of respect for the rules and for its economic importance.

The most obvious issue is stability, particularly financial stability. If the stability of the junior partner is at stake will special measures be taken? For the junior partner to agree the answer has to be yes. For the senior partner to agree there has to be adequate restraint on the junior partner from taking risky decisions. While this will obviously include fiscal policy, it is not clear how far it will extend into structural policy and other factors affecting the stability of the economy. Kittlemann et al. (2006) suggest that there were alarm signals of financial instability in Russia in 2003 and 2004 (the end of their data period) but not in Ukraine after 2001, although complete regime shifts from stability to crisis are possible within the course of single year according to their models. The Stability and Growth Pact plus the arrangements for coordination of policy in the EU are a good example. The ideas of open coordination and the cooperation of countries on employment and other topics show that union needs to be far more than the monetary if the monetary union is to work. This is difficult enough to achieve with equal partners. With a bilateral union of unequal partners it is a major requirement for the hegemon to take such an altruistic approach – it needs to have a lot to gain to cede this much discretion.

The considerations also extend to the safety of the banking system and the 'lender' of last resort function. The Belarus authorities have been keen to ensure that they would retain responsibility for handling their own banks. Given that the system is dominated by state banks and that there has been a history of directed lending by Belarusbank and AgropromBank, it is not surprising that the authorities would wish to be able to continue and to handle any consequences that might emerge from the quality of lending. If a new central bank for the union were to adopt a more conventional lender of last resort role and only provide interim finance to apparently solvent institutions at above market rates, this would represent a clear change in policy and could run the risk of a wider financial crisis in Belarus. Treating the banking system as a whole would tend to encourage Russian banks to gain market share in a manner parallel to rise of foreign-owned banking in the smaller countries of the EU. While this would increase financial stability it could cause a problematic loss of sovereignty for Belarus.

It is difficult to think of any voting or power sharing arrangements that would be viewed favourably by all parties under a strong hegemony. The ideas of implementing voting systems for monetary policy where double majorities apply, which is the easiest way to protect both the large and the small, does not work sensibly for this group. In a double majority system, for a measure to be passed it must not simply be the wish of the majority of the states involved but also of a majority of the population. In heavily unequal union, as envisaged here, this may simply convey a blocking majority for the largest country. Thus the majority of states argument only works as a block in the opposite direction, preventing the major country from having its way when none of the others agree with it. This could be a recipe for a serious stalemate. Even if major decisions, such as design of the currency can be postponed when the parties disagree, being unable to agree on what to do with regard to monetary policy is not a viable option. The pace of decision making in the Eurosystem, where consensus is the form of majoritarian rule selected, has not on the whole showed signs of causing undue delay, so problems can be overcome. See Mayes (2004) for an exposition of how an unequal monetary union could be implemented.

The problem comes with systematic asymmetries of need in the timing of policy, as set out in Chalpygin et al. (2006) for the four CIS countries in the study. If one country systematically lags another in its response to shocks, policy aimed largely at the leading country could diminish the opportunities of the follower. However, such an impact would tend to alter the cyclical behaviour of the following country in anticipation of this outcome, thereby making the cycles more correlated after the event. In Crowley et al. (2006) we show that there has been considerable increasing correlation of business cycles among the main EU countries and also increasing correlation at a much wider range of frequencies. However, clear differences remain at shorter frequencies similar to that over which monetary policy has its main effect

4 Choice

The rather more active discussion between Belarus and the Russian Federation illustrates the difficulties (Gulde *et al.*, 2004). The Central Bank of the Russian Federation (CBR) would like to see a centralised set up where it sets the conditions (including a minority of Belarusian members on the decision making body and the National Bank of the Republic of Belarus (NBRB) implemented the policy in Belarus. The NBRB on the other hand sees co-ordinated monetary policy by the two central banks with equal representation on the decision making body (but a Russian Chairman to resolve disagreement). Monetary actions would be in proportion to GDP and undertaken by the two central banks in their own territories on an equal footing. (The Belarus-Russian Federation union is planned to take place in two steps. In the first instance, the Russian rouble is introduced in Belarus and Belarusian rubel withdrawn. Then the new joint currency would be issued, replacing the ruble. There must be some concern that only the first step will be completed. Clearly there are problems in how the NBRB receives its share of the seignorage in a system where the gains are routed through the CBR.)

The extent of the difficulty is revealed in President Lukashenko's reported remarks (Pravda, 2003) 'The introduction of a single currency ... effectively means a political union with Russia as well. ... Moreover, if we accept a foreign currency, no matter how the agreement is worded, we will basically assume the role of a puppet state. As the President of this country I am afraid of taking this step and will do everything I can to avoid it. As a result we are now holding difficult talks with Russia.' In other words he did not believe that a relationship would have much in the way of equality to it in practice. The Russian Federation itself has varied the message, with President Putin 'surprising' Belarus in 2002 by suggesting a speeding up in the implementation of monetary union by a year under a scheme where either the seven Belarusian oblasts were incorporated into the Russian Federation or there was a form of subsidiarity for Belarus along the lines of that in the EU (Richardson, 2003).

Thus although there may be problems with the fiscal sustainability of the Russian Federation, Gulde *et al.*, argue that if Belarus were to move to a similar standard that would be a substantial improvement. Belarus has all the disadvantages of a small market and monetary union would at least give it proper access to international financial markets.

It seems from the controversy generated by the discussions over the Single Economic Space in Ukraine that feelings have been even stronger (Sushko, 2004). There clear political divisions in the country and even though the Supreme Rada clearly approved the principle in the time of President

Kuchma in 2003, even he had described monetary union as a 'mythical project'.³ However, one might liken it to some of the ideas in the launch of the EEC with the Treaty of Rome on 1956. Many of the objectives would have been widely regarded as very intangible and not likely to be achieved within any planning horizon, even though 50 years on they are a reality. As Sushko suggests the other three countries primarily regard the arrangement as a means of getting good access to the large Russian market, whereas there are many in the Russian Federation who see it less as an economic arrangement but more as reinforcing a sphere of influence. Anatoly Chubais (2003) talked of a 'liberal empire' saying that the SES 'will be a direct step towards the establishment of the empire'.⁴ Apparently even moving as far as a customs union from the idea of a free trade area was a step too far for the Vice-Premier at the time Mykola Azarov (p.127).⁵

A clearer idea of where the balance of power is going to lie in the SES can be found in Article IV of the Treaty, relating to the single regulatory body, whose decisions will be binding on all of the parties. 'The decisions of the regulatory body will be taken by weighted vote. The number of votes of each party is to determined taking into account its economic potential'⁶ As George von Furstenburg forcefully pointed out to us in his comments on the original draft, it is inherent in the concept of hegemony that the hegemon exploits its position to its own rather than the joint benefit. The hegemony exists up to the point that the other countries can get away.

The CIS countries do have a third choice; they could move towards dollarisation or indeed euroisation. The seignorage consequences would be the same as rubleisation but the peg would be to a more reliable currency. Since the Russian Federation is itself tracking a euro/dollar basket, this would effectively cut out the middle step. Indeed, insofar as it is permitted, depositors have already shown a preference for dollar and euro assets over the domestic currency. To quite an extent dollarisation is determined by the market rather than by the authorities. For a country whose major exports or imports are priced in dollars, dollarisation could offer some greater stability.

In the longer run the euro could be a direction for both Ukraine and Belarus. While the EU has been very hostile to the current regime in Belarus, to the extent of imposing sanctions, President Lukashenko has been at pains to point out during the recent crisis with Russia (26 and 30 January, 2007)⁷ that the EU and the euro are an option that could be pursued. While that is no doubt a negotiating tactic, it has force because it is technically possible, although not under the present regime.

⁷ BELTA news agency

³ Sushko (2004) cites this as available at http://rus.for-ua.com/news/2003/03/26/152310.html.

⁴ The Russia Journal Daily: Politics, September 26, 2003.

⁵ See also http://rus.for-ua.com/news/2003/124125.html.

⁶ Taken from Sushko's (2004) translation of www.obozrevatel.com/?r=subject&t=107&id=96877&p=5.

5 Concluding remarks

It is very easy to agree with the conclusion in Gulde *et al.* (2004, p.29) 'The long-run net economic effect[s] of a proposed currency union between Belarus and Russia is not clear.' Odling-Smee (2003, p.1) puts it '... on economic grounds alone – it is not really possible to say whether Belarus will benefit from monetary union.' Indeed that remark could be applied to a lot of monetary unions, since the outcome depends on how the members choose to react both in terms of public policy and in the private sector. It represents a regime change. The ingredients for success and failure, loss and gain are all present. All one can readily do is list them and perhaps assign some tentative probabilities. However, the authors go further and suggest that either Belarus effectively has to 'rubleise' and adjust itself to the monetary policy of the Russian Federation or that the Russian Federation has to view the process of integration as something more comprehensive and be prepared to assist in the development of Belarus, including the use of fiscal transfers to offset some of the costs of change in a more federal approach. 'Anything in the middle is bound to fail.'

We can extend this analysis to a monetary union including Kazakhstan and Ukraine as well. Because the Russian Federation is so much larger than the other economies combined, it will effectively choose how the system is to be run. In any case with the energy links between the Russian Federation and Belarus and Ukraine there is already an important element of economic hegemony. Even Kazakhstan with its own resources is somewhat limited in the policies it can apply because of its location with a long border with the Russian Federation. It is easy to recall the caution of Finland in the period of the Soviet Union, even though in geographic terms Finland is completely open to the west. However, such caution did not apply to monetary policy, which had been independent right from the time that Sweden ceded Finland to Russia in 1806. While the ruble was legal tender in Finland, people tried to avoid using it because it was a weaker currency. This judgement can no longer be made with respect to the group of countries we are considering here. The Russian Federation could be a source of strength, cutting the cost of finance through reducing the risk premium and providing greater economic stability through a more diversified economy.

Gulde *et al.* (2004) argue that joining the monetary union and the knowledge that it is going to happen could act as shock therapy to ensure that the necessary changes are made in the constituent member states to enable them to compete. This argument was advanced in the case of Finnish membership of the euro area (see Pekkarinen *et al.*(1997) for the government sponsored report) and appears to have been the case in subsequent behaviour (Mayes and Suvanto, 2002). However, this view is not universally shared ex ante. Sweden, which in many respects was likely to be a better case for euro zone membership in terms of the OCA criteria laid out in Section 2, came to the oppo-

site conclusion in its report on the likely costs and benefits (Calmfors *et al.*, 1996). They argued that there was a danger that Sweden would not only get locked in to its then high rate of unemployment but that the process of integration might make it worse. Hence adjustment should occur first and membership second. It is also worth noting that such perfectly sensible economic reasons for timing get readily wrapped up in the political decision making (Mayes and Suvanto, 2006). Monetary union for Sweden is now well over the political horizon after membership was rejected in a referendum in 2004, despite the fact that the economic concerns had by then been answered. Much of what is required for monetary union is political will and no doubt this will be the main characterisation of the decision over any monetary union among the four CIS countries considered here.

For the Russian Federation there is a decision to be made about the relative economic costs and benefits of having the three partners go in a different direction compared to the level of support that may prove necessary to hold the union together in the face of economic and political shocks. The straight economic gain from a larger market reduced transaction costs and possibly competition would probably be small by comparison. The choice for the other three is more difficult. They have to make judgements about the long-run economic and foreign policy of the Russian Federation. How favourable will policy, directed to the benefit of the Russian Federation and at worst (best?) neutral with respect to the partner countries, be compared to one that treats them as independent countries, especially if they choose alliances with other groupings?

Currently policy is mainly one of a close relationship with the ruble, limiting fluctuations rather than a hard fix. It is reminiscent of the position of the EU countries in their earlier steps towards monetary union. The subsequent developments might also follow the same pattern, with some ebb and flow, but ultimately with some choosing union and some not. While economics may be the line of argument advanced to support the decision it is unlikely that very firm conclusions could be drawn.

References

- Calmfors, L, Flam, H, Gottfries, N, Matlary, J H, Jerneck, M, Lindahl, R, Berntsson, C N, Rabinowicz, E and Vredin, A, 1997. *EMU – A Swedish Perspective*, Dordrecht: Kluwer.
- Chaplygin, V, 2006. Russian and Belarus Monetary Union: Problems and Perspectives of Creation, in Vinhas de Souza, and De Lombaerde (2006).
- Chaplygin, V, Hughes-Hallett, A and Richter, C, 2006. Monetary Integration in the ex-Soviet Union: a 'Union of Four', *Economics of Transition*, vol.14(1), pp.47-68.

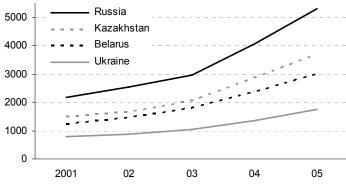
- Coleman, A, 2001. Three Perspectives on an Australasian Monetary Union, in *Future Directions for Monetary Policy in East Asia*, Sydney: Reserve Bank of Australia.
- Crowley, P, Maraun, D and Mayes, D, 2006. How Hard is the Euro Area Core: An Evaluation of Growth Cycles Using Wavelet Analysis, Bank of Finland Discussion Paper 18/2006, June.
- De Grauwe, P and Mongelli, F P, 2005. Endogeneities of Optimum Currency Areas. What Brings Countries Sharing a Single Currency Closer Together, ECB Working Paper 468, April.
- EBRD (2005) Transition Report, London: EBRD
- Edwards, S, 2006. Monetary Unions, External Shocks and Economic Performance: a Latin American Perspective, NBER Working Paper 12229, May.
- Frankel, J and Rose, A, 1998. The Endogeneity of the Optimum Currency Area Criterion, *Economic Journal*, vol.108 (449), pp.1009-25.
- Grubel, H, 2005. 'New Criteria for Optimum Currency Areas', in (Sisiar Jayasuriya, ed.) Trade Policy Reforms and Development: Essays in Honour or Peter Lloyd, Volume II, pp.180-203, Cheltenham: Edward Elgar.
- Gulde, A-M, Jafarov, E and Prokopenko, V, 2004. A Common Currency for Belarus and Russia?, IMF Working Paper WP/04/228, also version in Vinhas de Souza, and De Lombaerde (2006).
- Hughes-Hallett, A and Richter, C. (2006) 'Measuring the Degree of Convergence Among Euro Area Business Cycles', *Computational Economics*, vol.27(May), pp.229-259.
- IMF, 2005a. Russian Federation Staff Report for the 2005 Article IV Consultation, August, Washington DC.
- IMF, 2005b, Ukraine Staff Report for the 2005 Article IV Consultation, November, Washington DC.
- IMF, 2006. Kazakhstan Staff Report for the 2006 Article IV Consultation, June, Washington DC.
- Kittelmann, K, Tirpak, M, Schweickert, R and Vinhas de Souza, L, 2006. 'From Transition Crises to Macroeconomic stability? Lessons from a Crises Early Warning System for Eastern European and CIS Countries, *Comparative Economic Studies*, forthcoming
- Mayes, D, 2004. Some Lessons from Monetary Union in Europe for New Zealand, in B. Luciano and D Mayes, eds., *New Zealand and Europe, Connections and Comparisons*, European Studies, vol.21, Amsterdam: Rodopi.
- Mayes, D and Suvanto, A, 2002. Beyond the Fringe: Finland and the Choice of Currency, *Journal of Public Policy*, vol.22, pp.43-64
- Mayes, D and Suvanto, A, 2006. Experience in the Run Up to Monetary Union, Western Economic Association International, San Diego California, 2 July.
- Mayes, D and Virén, M, 2006. How Is Inflation Related to Regional Unemployment and Sectoral Income Growth Dispersion? Evidence from the EU Countries', in 'Whither EU Integration

and Cooperation?, Viessmann Research Centre on Modern Europe, Wilfrid Laurier University, April 28, forthcoming *Journal of Economic Integration*.

- Mayes, D and Virén, M, 2007. The SGP and the ECB: an Exercise in Asymmetry, forthcoming, Journal of Financial Transformation
- Mundell, R, 1961. A Theory of Optimum Currency Areas, *American Economic Review*, vol. 51, pp.657-65.
- Odling-Smee, J, 2003. Monetary Union Between Belarus and Russia: An IMF Perspective, Belarusian State University, September, available at http://www.imf.org/external/np/seeches/2003/090203.htm.
- Pekkarinen, J, 1997. *Monetary Union and Finland: EMU Expert Group*, Helsinki: Publications of the Prime Ministers Office.
- Pelipas, I and Tochnitskaya, I, 2006. Monetary Union between Belarus and Russia: Testing for Convergence of Monetary Policy, in Vinhas de Souza and De Lombaerde, P (2006).
- Pravda, 2003. Alexander Lukashencko Plays Down the Possibility of Monetary Union with Russia, 30th August, available at http://newsfromrussia.com/world/2003/08/30/49671.html.
- Richardson, T, 2003. Belarus-Russia Union: Progress report, ch. IV of 'Republic of Belarus: Selected Issues', IMF Country Paper 03/119, pp.41-7, April.
- Schelkle, W, 2001. The Optimum Currency Area Approach to European Monetary Integration: Framework of Debate or Dead End?, South Bank European Papers no 2/2001, European Institute, London South Bank University.
- Schipke, A, 2002. Belarus-Russia Monetary Union, ch. V of 'Republic of Belarus: Selected Issues', IMF Country Paper 02/22, pp.47-57, February.
- Schnabl, G, 2005. Exchange Rate Stabilization in the CIS: a Capital Market View, *Journal of Comparative Economics*, vol.33(3), pp.425-440.
- Sushko, O, 2004. The Dark Side of Integration: Ambitions of Domination in Russia's Backyard, *The Washington Quarterly*, vol.27 (2), pp.119-31.
- Vinhas de Souza, L and De Lombaerde, P, 2006. *The Periphery of the Euro Monetary and Exchange Rate Policy in CIS Countries*, Aldershot: Ashgate.

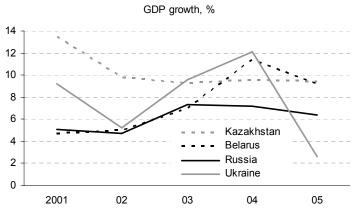


Nominal GDP per capita, USD



Sources: National statistical offices, IMF





Sources: National statistical offices, IMF

Figure 3 Inflation



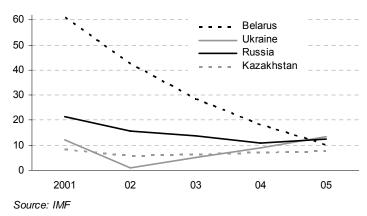
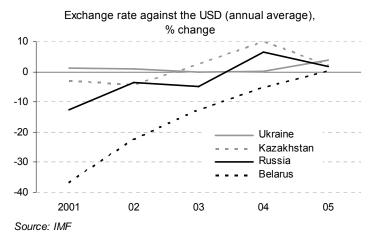


Figure 4 Exchange Rate Movements





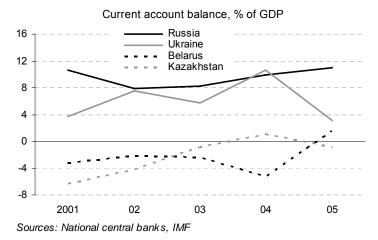


Figure 6 Debt

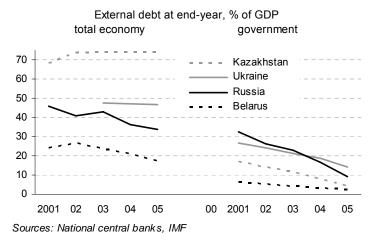
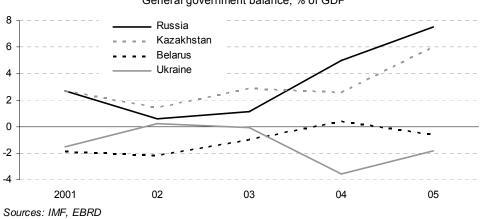


Figure 7 The government deficit (surplus) ratio



General government balance, % of GDP

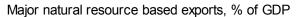
Table 1Economic Structure

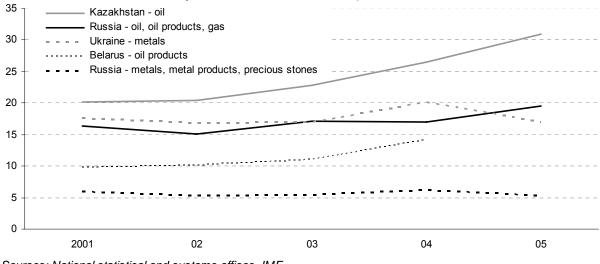
GDP structure in 2004

		Russia	Belarus	Ukraine	Kazakhstan
		% share			
Ag	riculture	5.4	9.5	10.8	7.0
Inc	lustry	27.2	26.8	28.3	29.4
-	mining and quarrying	8.5		3.6	13.6
-	manufacturing	15.6		18.6	13.3

Sources: National statistical offices, IMF

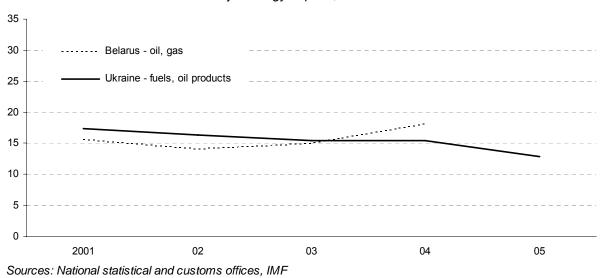
Figure 8 The Natural resource Base



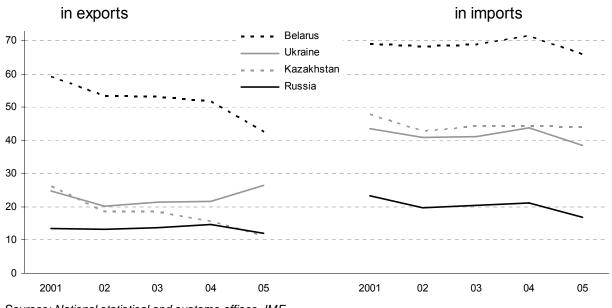


Sources: National statistical and customs offices, IMF

Figure 9 Energy Dependency



Major energy imports, % of GDP



Share of the other three countries in the country's foreign trade, %

Sources: National statistical and customs offices, IMF

Bilateral Trade as a Percentage of Total Trade (2003) Table 2

	Exporter							
Importer	Belarus	Kazakhstan	Russian Fed	Ukraine				
Belarus	-	< 5	59	5				
Kazakhstan	< 5	-	45	< 5				
Russian Fed	8	5	-	7				
Ukraine	2	< 2	28	-				

Source: Chaplygin et al. (2006)

Table 3 **FDI Flows of the Russian Federation**

TOTAL FDI.	1997 г.	1998 г.	1999 г.	2000 г.	2001 г.	2002 г.	2003 г.	2004 г.	2005 г.	1Q06
From Russia	-3 184	-1 270	-2 208	-3 177	-2 533	-3 533	-9 727	-13 782	-12 393	-5 006
To Russia	4 865	2 761	3 309	2 714	2 748	3 461	7 958	15 444	14 183	6 503
NON-CIS:										
From Russia	-2 784	-1 142	-1 690	-2 898	-2 035	-3 259	-9 033	-12 837	-11 473	-4 408
To Russia	4 854	2 754	3 304	2 708	2 746	3 657	7 913	15 409	14 104	6 503
CIS:			_							
From Russia	-400	-128	-518	-278	-498	-274	-694	-945	-920	-598
To Russia	11	7	' 6	6 6	6 3	-196	46	36	79	0
Source: Vestnik Bank	-					-	-			

Source: Vestnik Bank

	2000		20	2003		04	2005	
	Thou. USD	Per- cent	Thou. USD	Per- cent	Thou. USD	Per- cent	Thou. USD	Per- cent
Tatal	120001	of total	544141	of total	712016	of total	(20522	of total
Total	130981	100	544141	100	713016	100	620522	100
of which in the economy of:								
Azerbaijan	26	0.0	1613	0.3	2379	0.3	6734	1.1
Armenia	5	0.0	7650	1.4	1032	0.2	138185	22.3
Belarus	77238	59.0	243355	44.7	280193	39.3	102438	16.5
Georgia	133	0.1	1182	0.2	285	0.0	60	0.0
Kazakhstan	3453	2.6	27135	5.0	84104	11.8	204314	32.9
Kyrgyzstan	7	0.0	608	0.1	628	0.1	1247	0.2
Moldova	31224	23.8	372	0.1	6600	0.9	4904	0.8
Tadjikistan	-	-	18	0.0	3067	0.4	496	0.1
Turkmenistan	2934	2.3	857	0.2	1865	0.3	-	-
Uzbekistan	929	0.7	582	0.1	138547	19.4	6968	1.1
Ukraine	15032	11.5	260769	47.9	194316	27.3	155176	25.0

Table 4a. Investments of Russia in the Economy of the CIS Countries (Incl. Loans)

Table 4b Investments of the	CIS Countri	ies in the Economy	v of Russia (Incl. Loa	ns)
Table 40 my contents of the		tes in the Beonomy	j of Kussia (Inci. Loa	. 11 57

	2000		2003		2004		2005	
	Thou.	Per-	Thou.	Per-	Thou.	Per-	Thou.	Per-
	USD	cent of	USD	cent of	USD	cent of	USD	cent of
		total		total		total		total
Total investments	22375	100	889617	100	1097148	100	1665257	100
of which from countries:								
Azerbaijan	831	3.7	6234	0.7	8962	0.8	54983	3.3
Armenia	5	0.0	131	0.0	367	0.0	4541	0.3
Belarus	1007	4.5	419803	47.2	292215	26.6	447135	26.9
Georgia	207	0.9	4147	0.5	11265	1.0	7902	0.5
Kazakhstan	5632	25.2	195473	22.0	438977	40.0	732788	44.0
Kyrgyzstan	839	3.8	31117	3.5	65590	6.0	140168	8.4
Moldova	1069	4.8	124	0.0	3051	0.3	18100	1.1
Tadjikistan	27	0.1	307	0.0	2294	0.2	13843	0.8
Turkmenistan	1024	4.6	4066	0.4	2125	0.2	2288	0.1
Uzbekistan	2738	12.2	88780	10.0	131500	12.0	10639	0.6
Ukraine	8996	40.2	139435	15.7	140802	12.9	232870	14.0

Source: Rosstat.