MACROPRUDENTIAL SUPERVISION: FROM THEORY TO POLICY

DIRK SCHOENMAKER AND PETER WIERTS

Highlights

- Financial supervision focuses on the aggregate (macro-prudential) in addition to the individual (microprudential). But an agreed framework for measuring and addressing financial imbalances is lacking. We propose a holistic approach for the financial system as a whole, beyond banking.
- Building on our model of financial amplification, the financial cycle is the key variable for measuring financial imbalances.
 The cycle can be curbed by leverage restrictions that might vary across countries and sectors.
- Macroprudential supervision has been discussed since the onset of the great financial crisis, but policymakers are still slow on the ground. While the current monetary policy stance of quantitative easing may be needed to stimulate subdued growth, the risk of financial booms is increasing. We make concrete policy proposals for the design of macroprudential instruments to simplify the current framework and make it more consistent.

Dirk Schoenmaker is at Bruegel, Rotterdam School of Management, Erasmus University and CEPR, and Peter Wierts at De Nederlandsche Bank and VU University Amsterdam. This paper will be published in the *National Institute Economic Review*. The authors would like to thank Patty Duijm, Sam Langfield, Nicolas Véron and Guntram Wolff for useful comments. Views expressed are those of the authors.



1. Introduction

Prior to the global financial crisis of 2007-09, mainstream thinking on financial policy was that it was sufficient for central banks and financial supervisors to monitor the soundness of individual financial institutions. But in line with the fallacy of composition, the system as a whole behaves differently from its individual components. A case in point is the fire sale of assets during a downturn. While understandable from the risk management perspective of an individual financial institution that wants to reduce its risk, such selling makes the price decline worse, causing a vicious downward spiral [Shleifer and Vishny, 2011]. Another example is that at the top of the credit cycle, individual financial institutions look sound because measured risk is low, while the financial system becomes increasingly fragile as imbalances build up [Minsky, 1986].

That is exactly what happened in the run-up to the global financial crisis. The build-up of financial imbalances made the overall financial system fragile. A subsequent shock (in the form of the Lehmann collapse) led to the unravelling of the imbalances, exacerbated by endogenous feedback loops. The point is that (almost) nobody was watching, let alone preventing, the building up of the imbalances. Yet, Schularick and Taylor (2012) document more than a century of credit booms that turned to bust, with leverage cycles at the core of financial crises (see also the classic on financial panics by Kindleberger and Aliber, 2011). Moreover, the internal models used by banks for risk management assumed, and still assume, that risk is exogenous, while financial risk has a strong endogenous component (Danielsson, 2013).

Hanson, Kashyap and Stein (2011) and Galati and Moessner (2013, 2014) provide excellent surveys on macroprudential supervision. While there is now consensus that financial supervision has to focus on the aggregate (macroprudential), in addition to the individual (microprudential), there is no agreed macroprudential framework for measuring financial imbalances and applying policies to correct such imbalances. This paper focuses on these two open questions in the so-called time dimension of macroprudential policy. The companion paper by Barth and Wihlborg (2016) on too-big-to-fail,

addresses the cross-sectional dimension of macroprudential policy. In our paper, we argue for a sector-wide approach, beyond banking. Macroprudential policy is extra challenging in the euro area, where the single monetary policy might aggravate credit growth in certain parts of the euro area, but not in other parts.

Our preliminary conclusion is that the evolution of macroprudential policy might well follow that of monetary policy. First, the theoretical framework of inflation targeting has been developed. Next, the inflation outlook over the medium term has been measured and presented to central bank policymakers. This outlook has been used for analysing the monetary policy stance. Finally, the central bank has decided on its policy rate to 'correct' deviations from the medium term goal. Although macroprudential policy is more complicated and multi-dimensional (Goodhart, 2014), the cyclical component of macroprudential supervision could follow the monetary path.

This paper follows the same steps. Section 2 discusses the theoretical framework for macroprudential supervision. Section 3 examines emerging approaches to measurement of the financial cycle. Section 4 proposes the use of a common leverage ratio, as a new policy instrument to contain excessive credit growth across the financial system, and suggests concrete steps towards its implementation, building on current legislation and policy discussions. Section 5 examines the interaction of the proposed common leverage ratio with liquidity requirements. Section 6 concludes.

2. The theoretical framework¹

Macroprudential supervision is the missing link in the broader monetary and financial policy framework, as the global financial crisis and subsequent euro sovereign crisis painfully highlighted. In several nations including the United States, Ireland and Spain, spectacular rises in house prices were accompanied by unsustainable credit growth. The bursting of the US bubble was not a microprudential,

 $^{^{1}}$ This section draws partly upon the introduction of a VoxEU book on Macroprudentialism (Schoenmaker, 2014).

'bad loan' event, but triggered the largest crisis the world has seen since the Great Depression. The bursting of the Irish and Spanish bubbles threatened national solvency, not just bank solvency.

Central bankers and other macroeconomic policymakers stood by and watched the problems accumulating because they thought it was sufficient to conduct monetary policy and microprudential supervision. But the former is only concerned with the inflation of consumer goods, ignoring inflated asset prices. And the latter is only concerned with the soundness of individual financial institutions, using internal models that are run on the assumption that risk is exogenous. The Global Financial and euro sovereign crises showed that the financial system as a whole matters and that the unravelling of risk has endogenous feedback loops (Brunnermeier *et al*, 2009).

Figure 1 shows the new policy framework and places macroprudential supervision in the middle of monetary policy and microprudential supervision. Macroprudentialism has moved to the centre of the policy agenda (Baker, 2013) and interacts with both other policy areas. Macroprudential supervision operates at the level of the financial system and is concerned with the impact on the wider economy. Asia learned its lesson after its own crisis in the late 1990s, and introduced macroprudential policies earlier. Hong Kong, for example, has adopted an aggressive loan-to-value policy, under which the Hong Kong Monetary Authority reduces the ratio for new mortgages when house prices are rising too fast.

Central banks are returning to their roots by re-assuming a broad mandate. History teaches us that central banks have always had a dual role: maintaining price stability and financial stability (Goodhart, 2011). Accordingly, financial stability departments of central banks have been strengthened. Moreover, new structures are being put in place to facilitate proper coordination between the major players: finance ministries, central banks and financial supervisors (for details, see ASC, 2014). At the global level, the Financial Stability Board coordinates between the authorities of the major countries.

There is consensus on the broad objectives of macroprudential supervision. With respect to the time dimension, macroprudentialism should increase the resilience of the financial system against financial shocks. But then the disagreement sets in. Borio (2014b), for example, calls for modesty and

aims just to increase the resilience of the financial system against financial shocks. In contrast, Gersbach and Rochet (2014) would go further, preferring countercyclical policies to constrain financial booms, which are fuelled by credit growth.

Figure 1: Policy framework for the financial and economic system

Policy	Objective	Ultimate goal
(typical instrument)		(level of impact)
Monetary policy —	Price stability	
(short-term interest rate)		•
X		Stable and non-inflationary
		growth (economic system)
Macroprudential	Financial stability	
(LTV ratios, countercyclical buffers)		
	4	
Microprudential	Soundness of financial _	Protection of consumers
(capital ratios)	institutions	(individual institutions)

Source: Based on Schoenmaker and Wierts (2011).

With respect to the cross-sectional dimension, macroprudentialism aims to strengthen the structure of the financial system. Systemic capital surcharges for the large banks have been proposed to reduce the 'too-big-to-fail' subsidy, as Barth and Wihlborg (2016) point out. Several countries — such as Switzerland, the US, the UK, Sweden and the Netherlands — have introduced higher capital charges for their large banks. Another structural instrument is to reduce large exposures. Examples of overexposures leading to banking crises are the exposure of US money centre banks to Latin America in the 1980s, exposure of banks to housing during many crises, and the recent exposure of some western European banks to eastern Europe. In the aftermath of the euro sovereign crisis, there have been calls for the introduction of large-exposure rules when it comes to exposure to sovereign debt. From a risk

perspective, these large-exposure rules are more important than risk weights for sovereigns. In the remainder of this paper, we focus on the time dimension of macroprudential policy.

On the overall policy framework, there is a long-standing debate on how monetary and macroprudential policies should interact. Tucker (2014) stresses the role of macroprudential policy as separate from that of monetary policy. Macroprudential policy takes a more granular approach by targeting particular markets or sectors, such as housing and property markets. In contrast, Borio (2014b) argues that monetary and macroprudential policies work in tandem since monetary policy influences risk perceptions and risk appetite (the risk-taking channel). A third view is that of Stein (2013), who says that monetary policy is more pervasive because it "gets in all the cracks" of the financial system.

Finally, there is the issue of how to strike the right balance between macroprudentialism and microprudentialism? A number of authors argue that macro stability should have priority over micro soundness (Schoenmaker and Kremers, 2014; Tucker, 2014). In a more reflective mode, Borio (2014b) argues that macroprudentialism stands for an intellectual orientation or lens through which the task of achieving financial stability is understood. Prudential tools should be designed through a macro lens instead of the prevailing micro lens.

2.1 The case for countercyclical macroprudential supervision

Reinhart and Rogoff (2009) document a long history of debt financed booms and busts, with severe implications for financial stability and the real economy. There are various amplification mechanisms at work in the financial system, which are endogenous. The basic mechanism is that debt financing (leverage) is increased to maximise profits during good times, when asset values (collateral) are high and measured risk is low (Kiyotaki and Moore, 1997; Geanakoplos, 2010). A first example is banks, which expand their business with high levels of debt during good times (Adrian and Shin, 2010). Another example is housing finance, with increasingly large mortgages granted during housing booms (Almeida *et al*, 2006). Likewise, leveraged buyouts by private equity firms are subject to boom-bust

cycles and relatively large portions of debt financing (Kaplan and Strömberg, 2009). Financial markets can also be pro-cyclical when haircuts for securities financing transactions are reduced in good times and increased in bad times (Brunnermeier and Pedersen, 2009). At the turning point of the financial cycle, a small initial shock might trigger a margin and loss spiral that impedes funding and market liquidity. A similar interaction between leverage and funding liquidity also operates in the banking system (Pierret, 2015).

Although the exact form in which a speculative bubble manifests itself might differ each time, the underlying dynamics are the same. Yet, Galbraith (1993) observed dryly:

"What will not be discussed is that speculation itself or the aberrant optimism that lay behind it. Nothing is more remarkable than this: in the aftermath of speculation, the reality will all but ignored."

We develop a simple model illustrating how debt financing can amplify financial shocks (Schoenmaker and Wierts, 2015). Profit maximisation is the key driver behind the banks' choice of leverage, defined as debt over equity $L=^D\!/_E$. Individual banks trade off private return r^e versus private risk and do not internalise market failures from high leverage and maturity mismatch. Leverage will amplify the impact of the return difference between assets r^a and debt r^d on the private return:

$$r_t^e = r_t^a + (r_t^a - r_t^d)L_t \tag{1}$$

The incentive to leverage depends on the difference in the return from assets and debt, whereby banks' assets have a longer maturity than debt. Leverage thus interacts with maturity mismatch. A profit-maximising bank will maximise its leverage for a given risk, when asset returns are higher than the cost of debt (asset boom), and vice versa (asset bust). During the upswing of the financial cycle, the return differential is magnified both by rising asset prices and cheap short-term funding (Perotti and Suarez, 2011), so that financial institutions increase profits by expanding balance sheets and building up maturity mismatches. Adrian and Shin (2010) show that US investment banks did not only bring

leverage back to its initial level through balance-sheet adjustment, but even increased leverage in the run-up to the financial crisis. Similarly, ESRB (2015a) shows that leverage was pro-cyclical in the EU banking system.

Our model with profit-maximising banks driving leverage fits in a new strand of models on countercyclical macroprudential policy. Aikman *et al* (2015) develop a slightly different model, in which risk taking is driven by reputational concerns. Banks have an incentive to produce high returns – if necessary by excessive risk taking – when other banks announce high returns. They call this the 'keeping up with the Goldmans' effect. The result of their model is similar, a credit cycle with large amplifications. Acharya and Naqvi (2012) show that volume-based compensation for loan officers induces excessive risk-taking and credit creation. Gersbach and Rochet (2014) find that banks allocate too much borrowing capacity to good states and too little to bad states, because bankers aim to maximise their rents from lending, taking capital prices and prices of financial assets as given.

In our model, we use the conservative assumption in terms of behavioural response that a profitmaximising financial institution would 'only' bring leverage back to its initial level L_0 . This means that when equity increases because of excess profits in an upturn, debt is increased by the same percentage to maintain initial leverage L_0 . This leads to an expansion of the balance sheet in good times. Figure 2 illustrates the effect on a financial institution's balance sheet with leverage and feedback effect on asset prices. We assume asset price growth of 2.5 percent in period 1, and a moderate feedback effect of 0.1 in each period on the asset price growth rate in the previous period, so that it drops to zero in a few periods and the size of the balance sheet stabilises. Various levels of initial leverage $L_0 = \frac{D_0}{E_0}$ are used: $L_0 = 24 = \frac{96}{4}$; $L_0 = 9 = \frac{90}{10}$; $L_0 = 4 = \frac{80}{20}$. We also show the case of no leverage $L_0 = \frac{D_0}{E_0}$ are used: 0. The balance sheet expands very rapidly for higher levels of initial leverage, but not in the case of no leverage. Note that the example with a high leverage of 24 corresponds to the current situation for banks, in which banks have about 4 percent equity capital (unweighted) and 96 percent debt.

Similarly, the balance sheet shrinks during bad times, when the return on assets is below the return on debt. As the financial institution makes a loss, equity will decrease. To keep leverage constant, the institution has to bring back its debt. This is the infamous process of deleveraging that we experienced in the aftermath of the global financial crisis.

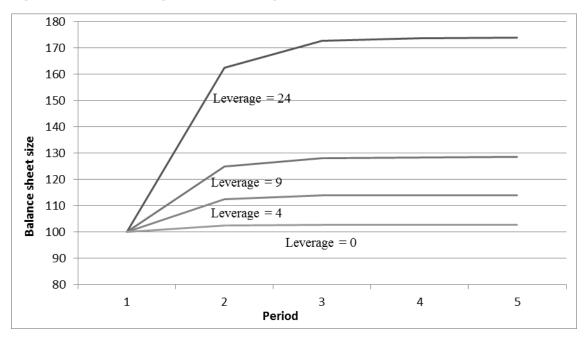


Figure 2: Balance sheet growth with leverage

Note: Assumed price growth is 2.5 per cent. The feedback effect on asset prices is 0.1 for each simulated leverage $L=D/E=0;\ 4;\ 9;\ 24.$

Source: Schoenmaker and Wierts (2015).

The key take-aways from our simple model are threefold (Schoenmaker and Wierts, 2015). First, modest levels of debt financing might already lead to relatively large expansion of the balance sheets of financial firms in upturns. Second, the feedback loop on the balance sheet is endogenous. A return differential on assets and debt of 2.5 percent combined with a leverage of 24 (which is common in banking) leads to a 75 percent expansion of the bank's balance sheet. Third, for higher initial leverage, the policy adjustment would need to be stronger to constrain excessive balance-sheet growth at financial institutions (note that the asset side of financial institutions' balance sheets approximates the

provision of finance — predominantly credit — to the private sector). Restricting maximum permissible leverage would dampen amplification of the financial cycle, as we discuss in Section 4.

2.2 Macroprudential supervision in the euro area

Special considerations apply to the euro area in the presence of the monetary and banking union. Macroprudential policy is even more important in a monetary union. With a 'one-size-fits-all' monetary policy, proactive macroprudential policies are needed to address financial imbalances at the country level. While there is clear evidence that the financial cycles differ at the country level (Merler, 2015), there is no consensus on the appropriate level of coordination. Figure 3 depicts the current division of powers. In monetary and supervisory policy, the European Central Bank (ECB) takes the lead with some contributing role for national central banks (NCBs) and national competent authorities (NCAs). In contrast, in macroprudential policy the NCAs have the first say, with the ECB in a secondary role.

Figure 3: Policy framework for the euro area

Union	Dimension	Major players	
Monetary union	Monetary	ECB with NCBs	
	Macro	NCAs with ECB	
Banking union	Micro	ECB with NCAs	

Source: Schoenmaker (2014).

Sapir (2014) and Schoenmaker (2014) argue for a strong role for the ECB. If too much is left to the national level, emerging financial imbalances might go unchecked in some countries. There is also a risk of inconsistent application of macroprudential tools, while there are strong cross-border stability

effects within a monetary and banking union. Finally, a consistent policy framework for a broader financial union suggests the alignment of the various policy tools at the same level.

3. Measuring financial imbalances

The global financial crisis has reminded us that we need to include financial sector variables in macroeconomic analysis (eg Drehmann *et al*, 2012; Borio, 2014a). The so-called financial cycle, which measures financial imbalances, is the input for defining the macroprudential policy stance. The regular publication of the financial cycle will visually raise the awareness of policymakers. We propose to start central banks' financial stability reviews with an update of the financial cycle, just as the monetary report starts with the inflation outlook. While the latter is on a monthly or quarterly basis, financial cycle dynamics are more prolonged (see below). The update could therefore follow the bi-annual rhythm of the financial stability review.

Section 3.1 discusses the choice of indicators, an important methodological issue, and the relationship with the business cycle. Section 3.2 shows the current financial cycles across the euro area, illustrating major divergence between counties.

3.1 Which indicators should be in the financial cycle?

Which financial indicators capture best the financial cycle? On the one hand, you might want to extract as much information from financial variables as possible, which is a paradise for econometricians. On the other hand, you might want to keep the number of variables as parsimonious as possible. Moreover, the choice of a few key variables, which are easily understandable, aids the policy process. It helps when policymakers understand which variables are driving the financial cycle, instead of deriving the financial cycle as an outcome from an abstract, statistical, analysis.

There is a wide spectrum of proposed indicators in the literature. Ranging from credit as a key variable (eg Schularick and Taylor, 2012; Aikman *et al*, 2015), to credit and property prices (eg Claessens

et al, 2011; Drehmann et al, 2012; Borio, 2014a) and credit, property, equity and bond prices (e.g Schüler et al, 2015). There is an emerging consensus in the literature that credit and property prices capture best the financial cycle. These variables should not be read as indicators for where the next crisis will come from, but as a general measurement of financial imbalances which makes the economy crisis-prone in the Minsky sense.

In a historical survey covering 1870 to 2008, Schularick and Taylor (2012) showed that cyclical fluctuations in credit are at the heart of the boom-bust cycle. The next question is which assets are financed by these episodes of credit expansion (and subsequent contraction). In follow-up work, Jorda, Schularick and Taylor (2015) studied bubbles in housing and equity markets over the past 140 years in 17 countries. They demonstrate that what makes some bubbles more dangerous than others is credit. When fuelled by credit booms, asset price bubbles increase financial crisis risks; upon collapse they tend to be followed by deeper recessions and slower recoveries. Credit-financed house price bubbles have emerged as a particularly dangerous phenomenon. These findings are consistent with earlier work by Reinhart and Rogoff (2009) and Claessens *et al* (2014), who also show that the vast majority of banking crises are related to house price cycles.

Credit booms fuel house prices and increase the leverage of borrowers (in particular households). This leaves households vulnerable to declines in house prices and tightening of credit conditions. When the correction occurs, households run into debt servicing problems, which cause reductions in consumption negatively impacting on economic growth as well as payment arrears on mortgages or foreclosures leading to systemic risks in the financial system.

Drehmann et al (2012) also found that credit and property prices tend to co-vary rather closely with each other, especially at low frequencies, confirming the importance of credit in the financing of construction and the purchase of property. In addition, the variability in the two series is dominated by the low-frequency components. By contrast, equity prices can be a distraction. They co-vary with the other two series far less. And much of their variability concentrates at comparatively higher frequencies.

Claessens *et al* (2011) investigate credit, housing and equity cycles. They also report strong comovements in credit and housing cycles. Credit cycles accompanied by housing cycles typically last longer and are more pronounced.

Next, Claessens *et al* (2011) find that signals from equity cycles are noisy, as these are shorter-lived and coincide less with financial crises. By contrast, Schüler *et al* (2015) include equity and bond prices in addition to credit and property assets. They claim that their composite financial cycle performs better at predicting financial crises than single or bivariate composed indicators. Nevertheless, Schüler *et al* (2015) also find that credit and house prices are characterised by medium-term cycles, while equity prices have important fluctuations both at medium and short-term cycle frequencies.

Cyclical fluctuations in benchmark bond yields can also be attributed to shorter and medium frequencies (Schüler *et al*, 2015). Bond yields are thus more relevant for the shorter frequency business cycles, which are analysed for monetary policy purposes. In order to keep monetary and macroprudential policies separate, we argue that bond yields should not be included in the financial cycle.

Finally, Borio (2014a) characterises the financial cycle in relation to the business cycle. First, the financial cycle has a stronger amplitude. Borio (2014a) finds a five times stronger fluctuation. Borio (2014a) reports an average length of 16 years, while Schüler *et al* (2015) find a length of 7.2 years. While the exact length may differ in different studies, they all indicate that the average length is longer than that of the business cycle. This reinforces the earlier argument that the financial cycle can be qualified as a medium-term phenomenon, which is best captured by credit and property prices that also have a medium-term frequency. Figure 4 illustrates the differences in the business and financial cycles in the US for the 1970-2013 period.

First oil crisis

Banking strains

Dotcom crash

Dotcom crash

0.15

Financial crisis
0.10

-0.05

Second oil crisis

Black Monday

-0.10

-0.15

Figure 4. The business and financial cycle in the US (1970-2013)

Source: Adapted from Borio (2014a). Note: The dark line traces the financial cycle measured by the combined behaviour of the component series (credit, the credit to GDP ratio and house prices). The light line traces the GDP cycle.

3.2 The financial cycle in the euro area

Moving to Europe, we are interested to see the behaviour of the financial cycle in the euro area. Do the aggregate and country cycles move in tandem? Merler (2015) investigates the financial cycle, based on the variance of credit growth and real house prices growth, for the period from 1971 till 2014. Figure 5 illustrates the aggregate financial cycle for the euro area and its sub-regions. The North comprises Germany and the Netherlands. The Centre encompasses France and Italy. The South consists of Ireland and Spain. Figure 5 clearly shows that financial cycles have differed across the euro area since the late 1990s, the start of the euro. The single monetary policy might have contributed to the divergence of the financial cycle.

Another interesting finding is that the periphery countries in the 'South' faced a strong expansion ahead of the global financial crisis, which started in 2007, while the aggregate euro-area cycle is more moderate (Merler, 2015). This reinforces the point that macroprudential policy needs to be applied at country level across Europe. Importantly, if a countercyclical macroprudential policy had been in place at the start of the euro, this might have dampened the financial cycle in the periphery countries (Jiménez et al, 2015). But we do not know the counterfactual, of course. Nevertheless, Figure 5 strongly suggests

that countercyclical macroprudential instruments are very useful and need to be differentiated across countries.

Figure 6, also taken from Merler (2015), shows the financial cycle for the six countries. Panel C for Spain and Ireland shows that the introduction of the euro seemed to coincide with the start of a big expansion phase in the financial cycle. In Ireland, there was a temporary downturn related to the dotcom bubble burst, but it was quickly reverted into an expansion phase. In Germany and the Netherlands (Panel A), the opposite happened, and both countries entered a contraction phase in the late 1990s. Contraction lasted till 2010 in Germany and longer in the Netherlands. Finally, Panel B indicates that France and Italy instead moved very closely to the euro-area financial cycle.

Figures 5 and 6 illustrate the power of visual presentation. Regular reporting in the ECB Financial Stability Review of the unfolding financial cycles in the participating countries might have alerted policymakers. The next step is an appropriate instrument to curb the cycle.

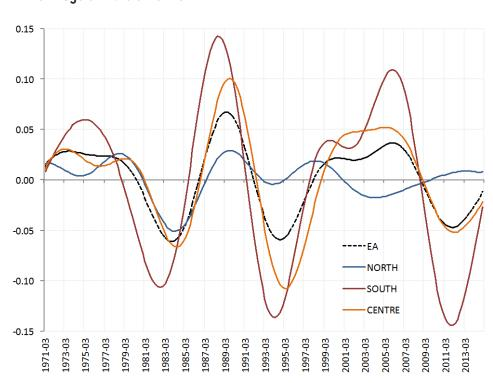
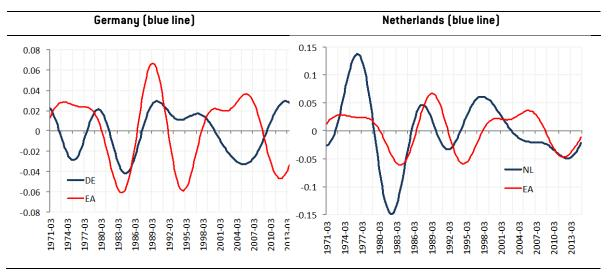


Figure 5. Financial Cycle in the euro area

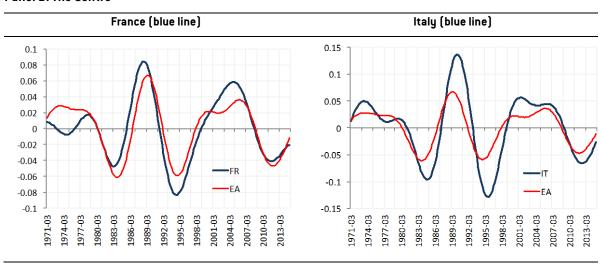
Source: Merler (2015). Note: The financial cycle is based on credit growth and growth in real house prices. EA is the euro area; North is Germany and the Netherlands; Centre is France and Italy. South is Spain and Ireland.

Figure 6. Financial Cycles – Individual countries vs. euro area (red line)

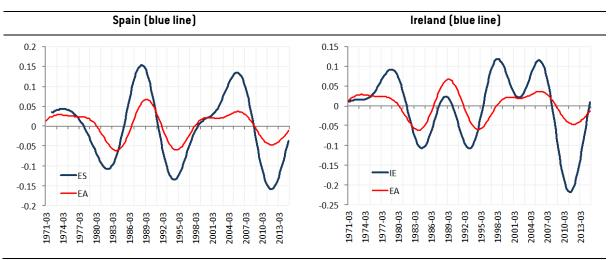
Panel A: The North



Panel B: The Centre



Panel C: The South



Source: Merler (2015).

4. Policy

The Tinbergen Rule suggests that we need a new instrument separate from monetary policy for financial stability purposes. While the underlying mechanism of amplification of the financial cycle through leverage in Section 2 is general, macroprudential policy instruments are developed in silos (Schoenmaker and Wierts, 2015). The Basel policy response with a countercyclical capital buffer and a leverage ratio is only directed at banks. By contrast, loan-to-value (LTV) ratios are borrower based and can be designed so that they apply to all financial institutions that grant mortgages.² But sectoral regulations intensify the boundary problem (Goodhart, 2008). When regulation for one sector is tightened, business will shift to other sectors with less or no requirements. Cizel *et al* (2015) find evidence for the cross-sector substitution effects of macroprudential policy.

There are several proposals for countercyclical macroprudential policy instruments to curb the financial cycle. Gersbach (2011) proposes a leverage ratio for the banking system to moderate credit cycles and to reduce the likelihood of financial crises. His banking system-wide leverage ratio is defined as;

- · total equity in the banking sector (held by non-banks) to
- total end-borrower lending (loans to non-financial firms, households, and governments), plus other non-bank assets.

As the system leverage ratio applies to the banking system as a whole, the leverage ratios for individual banks can differ according to their risk profile. An interesting feature is that Gersbach's system leverage ratio is really a macro instrument, which can be used in a time-varying manner. The aggregate leverage ratio for the next period, for example, depends on the ratio that is currently set, the state of money and credit, and on current vulnerabilities of the banking system (Gersbach, 2011). While it is impossible to specify a fixed formula for determining the aggregate leverage ratio, Gersbach stresses

² In practice, LTV caps have mostly been applied to banks, however (Cizel *et al*, 2015).

that it is essential that such policies are as systematic, transparent and accountable as traditional monetary policy rules.

More generally, several authors have studied the appropriate design of countercyclical capital buffers, as currently employed in the Basel 3 capital adequacy framework (see, for example, Drehman *et al*, 2011; Gersbach and Rochet, 2014). Aikman *et al* (2015) propose to apply anti-cyclical capital and liquidity requirements or to tie remuneration packages to long-term performance to curb the credit cycle. Importantly, the latter authors argue that these instruments should be applied across borders and sectors to prevent cross-border and cross-sector leakages.

4.1 A common leverage ratio across the financial system³

We have proposed a countercyclical leverage ratio to dampen the endogenous feedback loops in credit growth (and decline) and thus stabilise the financial cycle (Schoenmaker and Wierts, 2015). This instrument is designed in the spirit of Gersbach (2011), but applied to individual financial institutions and their transactions. This new framework differs from the traditional view on regulation of equity as a buffer against unexpected losses caused by exogenous shocks. Whereas the 'buffer view' can only motivate relatively small capital buffers, our new framework calls for much lower levels of leverage in the system to constrain excessive credit growth.

As discussed earlier, an integrated approach to regulate leverage is necessary to stabilise the financial cycle across the financial system. We therefore start with harmonising the terminology on leverage (Schoenmaker and Wierts, 2015). Under the Basel 3 capital requirements, the leverage ratio for banks is:

$$LR = \frac{Equity}{Total \ Exposure} \tag{2}$$

³ This sub-section draws upon Schoenmaker and Wierts (2015).

The leverage ratio can be applied to any type of financial institution, such as banks, special purpose vehicles (SPVs), or hedge funds. It can also be applied to collateralised transactions of different entities, such as securities financing transactions (eg repos) or mortgages. As the value of assets can vary depending on credit and market risk, the transaction is typically 'overcollateralised', whereby more assets are provided than the underlying loan (debt). This excess is called a haircut:

$$Haircut = \frac{(Assets*price) - Debt}{Assets*price} = \frac{Equity}{Assets*price}$$
 (3)

Finally, a typical indicator used in housing finance is the loan-to-value ratio:

$$LTV = \frac{Debt}{Asset * price} \tag{4}$$

Comparing the different yardsticks for leverage, we get LR = Haircut = 1 - LTV. Following Basel 3, we propose to use the leverage ratio, which is defined as a minimum equity requirement, as the basis for a system-wide regulatory leverage requirement. This common leverage ratio is equivalent to a maximum debt requirement to constrain credit.

Microprudential regulation attunes the leverage ratio for each (regulated) segment to the underlying risk for an individual institution or market. We observe a wide range of leverage ratios across the financial system from 1 percent for special purpose vehicles to 20 percent for mortgages (Schoenmaker and Wierts, 2015). We introduce our minimum common leverage ratio to stabilise the financial cycle. This macroprudential requirement should override microprudential requirements, as the former internalises the endogenous effects of leverage (Brunnermeier and Sannikov, 2014). Again in the spirit of Gersbach (2011), the countercyclical application of our common leverage ratio depends on the state of credit, ie where we are in the financial cycle. In the upswing, the common leverage ratio will be increased to slow down credit growth, while in the down-swing, the ratio will be decreased to stimulate credit growth.

In Schoenmaker and Wierts (2015), we illustrate the working of the common leverage ratio with a hypothetical example of a minimum leverage ratio requirement of 10 percent at the macro level applied to debt-based financing across the financial system (which is equivalent to a leverage of 9 in Figure 2). This 10 percent would then serve as a minimum across all debt-financed segments of the financial system, mitigating the boundary problem. In individual segments, the minimum leverage ratio could be higher if and when micro considerations require a higher minimum requirement.

4.2 What would change in practice?

Market failures and systemic risk are not unique to regulated banking. Examples include: the near collapse of hedge fund LTCM in 1998 because of excessive leverage; market-based finance and securitisation in the run-up to the financial crisis, which exacerbated the upswing of the financial cycle; the default of Lehman, a highly leveraged investment bank; the run on money market funds because of maturity mismatch (ie the perception of a nominally stable net asset value); and pro-cyclicality in the repo market (Gorton and Metrick, 2012). At the same time, macroprudential instruments have until now mostly been applied to banks, causing substitution effects (Cizel *et al*, 2015). What would be the practical implications of our proposed system-wide application of the leverage ratio?

Table 1 summarises existing instruments and ongoing discussions on the regulation of leverage. The message is that limits on leverage already exist for banks, investment funds and residential real estate. And extensions are under discussion, eg margin requirements for collateralised derivatives and securities financing transactions. But the instrument has not yet been developed from a holistic perspective: a common minimum while allowing for country- and sector-specific calibrations, to address differences in financial cycles across countries and sector-specific risks such as those related to real estate.

The first step is to compare definitions and to make them consistent, including on the impact of derivatives on synthetic leverage both for banks and investment funds (ECB, 2015a). A holistic approach

to minimum haircuts and margins in both centrally- and non-centrally cleared transactions should be developed (ESRB, 2015b). And leverage requirements for Alternative Investment Funds – including hedge funds and private equity – should be made operational given that the legal base has been created already. All this would allow for initial discussions on the top-down calibration of all instruments together.

Table 1. Macroprudential instruments for regulating leverage

Regulated	Entities		Transactions by entity (collateralised financing)		
	Banks	Investment Funds	Real Estate Transactions	Derivatives and Securities Financing Transactions	
Regulation	EU: CRR/CRD IV: Minimum leverage ratio Under discussion Macroprudential use of the leverage ratio — aligning it with the countercyclical capital buffer (ESRB, 2015a)	EU: alternative investment funds [AIFMD] Option to impose leverage requirements EU: UCITS: Borrowing up to 10% of assets allowed for	National legislation: LTV/LTI caps for residential real estate Under discussion: LTV/LTI limits for commercial real estate	Under discussion: Minimum or countercyclical margin and haircut requirements for centrally cleared transactions (ESRB, 2015b) and non-centrally cleared transactions (BCBS-IOSCO, 2015; FSB, 2014). Application should be to counterparties at transaction level, independent of how they are cleared (ECB, 2015b)	

The second step is to analyse the interaction between leverage requirements, including possible gaps and overlaps. On gaps, for example, some countries have recently started to apply monitoring requirements on 'non-securitisation' SPVs. On possible overlaps, for example, the imposition of leverage requirements on the banking sector sparked a discussion about its effects on banks' securities and financing transactions, ie their possible migration to less-regulated entities. Likewise, the combination of a leverage requirement on banks with an LTV limit for their borrowers might lead to the migration of mortgage financing to less-regulated non-banks. This could be seen as a desirable side-effect, as Europe suffers from a bank bias that increases systemic risks and reduces economic growth (Langfield and Pagano, 2016). But the point is that policymakers should be in a position to take a holistic view on introducing and withdrawing such incentives.

_

⁴ Both EMIR and the draft Securities Financing Transactions regulation do not at this stage provide for macro-prudential use of margin and haircuts by authorities. EMIR does however contain minimum standards for CCPs that aim at addressing procyclicality (ESRB, 2015b).

The third step is to incorporate the new instrument consistently in legislation. The European Commission is responsible for proposing financial sector regulation in the EU/EEA. As the Commission follows a sectoral approach, the directives and/or regulations for the various debt-financed sectors might need to be adapted and extended with a macroprudential section. As indicated, several segments are already subject to the possibility of regulation on leverage, such as banks under the Capital Requirements Regulation and Directive (CRR/CRD IV) and hedge funds and private equity under the so-called Alternative Investment Fund Managers Directive (AIFMD). Whereas the authorities can already adjust leverage requirements for alternative investment funds to address systemic risk, similar provisions are under discussion for the banking sector (ESRB, 2015a). Next, securities and derivative transactions are subject to margin calls or haircuts under the European Market Infrastructure Regulation (EMIR). These rules should be adapted to provide the authorities with the power to allow for a common and countercyclical application (ESRB, 2015b, ECB, 2015b). Importantly, ECB (2015b) argues that these tools should be applied to counterparties at transaction level so that all relevant transactions are within scope, irrespective of how they are cleared. This would mimic our preferred legal design for LTV/LTI caps and create a consistent legal approach (Table 1).

On the institutional side, the European Systemic Risk Board (ESRB) should be given an advisory role on the application of the common leverage ratio, as the ESRB is responsible for monitoring systemic risk across the EU and making recommendations when it identifies systemic threats. A building up of financial imbalances that are unsustainable would qualify as such a threat.

Moving to execution, the respective central banks — in their capacity as macroprudential authorities — need to get the powers in the newly drafted macroprudential sections of the above mentioned directives and regulations to apply the countercyclical instrument, independently from politicians. The execution of macroprudential policy is, just as monetary policy, subject to pressures from the election cycle. Moreover, these powers should also allow for a macro application of the instrument with a view to financial stability.

As suggested in Section 2, the ECB should under the Single Supervisory Mechanism (SSM) become responsible for the consistent application of macroprudential instruments within the euro area and internalisation of cross-border effects. The ECB would also be able to assess the trade-offs between the different financial policies — monetary, macroprudential and microprudential — at the same level, just like the Bank of England in the United Kingdom. While the NCBs are necessary to provide input on the financial conditions in their respective financial systems, the ECB should therefore in conjunction with the NCBs have the power to set the minimum countercyclical leverage ratio. The leverage ratio could then be differentiated across countries and sectors, because the financial cycle differs between them.

5. Interaction with liquidity

The time dimension of macroprudential policy captures systemic risk from both excessive leverage and maturity mismatch (Schoenmaker and Wierts, 2011; Galati and Moessner, 2014). This is reflected in our simple model in section 2: leverage amplifies the return differential between assets and debt, which is a function of maturity mismatch. Duijm and Wierts (2015) provide empirical evidence on the correlation between the leverage cycle, short-term funding and aggregate liquidity risk. Pierret (2015) measures the interaction between leverage and liquidity during a crisis. She finds that the interaction between the leverage ratio and market shocks (measure by the fall in the market to book value) explains access to funding.

An open issue is whether our leverage requirement needs to be complemented with a macroprudential liquidity instrument, on top of minimum liquidity requirements where they are in place (such as the Liquidity Coverage Ratio and Net Stable Funding Ratio in banking). Pierret (2015) argues that capital is the key instrument, as it not only addresses solvency risk problems but also improves funding liquidity. Likewise, Admati and Hellwig (2013) argue that the core issue is capital. Perotti and

⁵ The combination of all these financial policies would lead to a concentration of powers. Appropriate transparency and accountability mechanisms are important.

Suarez (2011) agree that capital requirements are the most important instrument, but are in favour of a complementary levy on short-term funding.⁶

In our view, the most relevant question at this stage is not whether macroprudential liquidity regulation should be introduced in banking, but whether quantitative minimum liquidity standards should be introduced for investment funds. Most investment funds rely on equity funding. But this equity funding is often of a short-term nature, as it is redeemable on demand for open-ended funds. Given that maturity mismatches are subject now to regulation in the banking sector, the incentive to build-up a maturity mismatch may shift to other sectors. The current low interest rate environment and search for yield are expected to aggravate such incentives.

6. Conclusions

There has been much debate on the need for macroprudential policy in the aftermath of the global financial crisis. Academics and policymakers have advanced various theories and models, but a consensus on the right approach has not yet emerged. Nevertheless, we call the central banking community to arms. The current monetary policy stance of quantitative easing might be needed to avert potential deflationary drifts and stimulate subdued growth, the risk of financial booms is increasing as the BIS has repeatedly warned. In the Tinbergen tradition, we propose a separate instrument to constrain excessive credit growth. The good news is that central banks are starting to measure and publish the financial cycle, which provides the necessary input for determining the macroprudential policy stance.

While there is an emerging consensus that countercyclical capital ratios are helpful, there is widespread doubt that the current 2.5 percent countercyclical buffer as part of the risk-weighted capital ratio will suffice to break a full-blown credit cycle. With an average risk weight of less than 40 percent, the 2.5 percent risk-weighted buffer translates to a countercyclical leverage buffer of less than 1 percent.

_

⁶ More generally, and somewhat beyond our topic, Perotti and Goodhart (2015) point to a long-term increase in maturity mismatch in banking. They call for a range of structural measures – including maximum LTV rates and higher stable funding ratios – to limit it.

Simulations indicate that a countercyclical leverage buffer of up to 2 percent is more appropriate to dampen an asset price shock (Schoenmaker and Wierts, 2015).

We therefore propose a bold approach based on the leverage ratio. Bold because the range of appropriate leverage ratios to constrain the financial cycle is likely to go beyond the current leverage ratio of 3 percent. We recommend to starting calibrations on an appropriate range for the leverage ratio. Our proposal is also bold because the common leverage ratio should be applied across all parts of the financial system that are highly leveraged. As banks are deleveraging, non-bank credit is growing. This warrants a system-wide approach to constrain excessive credit growth.

To stimulate (bold) action, we would like to leave the reader with a final thought. Policymakers and academics (including ourselves) love to read again and quote the classics such as Galbraith (1993) and Kindleberger and Aliber (2011) after each financial crisis. Some more attention to them in the upswing of the financial cycle might, hopefully, reduce future citations.

References

- Acharya, V. and H. Naqvi (2012) 'The Seeds of a Crisis: A Theory of Bank Liquidity and Risk-Taking Over the Business Cycle', *Journal of Financial Economics* 106, 349-366.
- Admati, A and M. Hellwig (2013) *The Bankers'New Clothes: What's Wrong with Banking and What to Do about it,*Princeton University Press, Princeton
- Advisory Scientific Committee (ASC) (2014) *Allocating Macro-Prudential Powers*, Report No. 5 of the Advisory Scientific Committee of the European Systemic Risk Board
- Aikman, D., A. Haldane, and B. Nelson (2015) 'Curbing the Credit Cycle', The Economic Journal 125, 1072-1109
- Almeida, H., M. Campello, and C. Liu (2006) 'The Financial Accelerator: Evidence from International Housing Markets', *Review of Finance* 10, 321-352
- Baker, A. (2013) 'The New Political Economy of the Macroprudential Ideational Shift', *New Political Economy* 18, 112-139
- Barth, J. and C. Wihlborg (2016) 'Too-Big-To-Fail', National Institute Economic Review, forthcoming.
- BCBS-IOSCO (2015) 'Margin Requirements for Non-Centrally Cleared Derivatives', Basel
- Borio, C. (2014a) 'The financial cycle and macroeconomics: What have we learnt?', *Journal of Banking & Finance* 45, 182-198
- Borio, C. (2014b) '(Too) great expectations for macro-prudential?', Central Banking Journal 41, 79-85
- Brunnermeier, M., A. Crockett, C. Goodhart, A. Persaud, and H. Shin (2009) 'The Fundamental Principles of Financial Regulation', Geneva Report on the World Economy, vol. 11. CEPR, London
- Brunnermeier, M. and L. Pedersen (2009) 'Market Liquidity and Funding Liquidity', *Review of Financial Studies* 22, 2201-2238
- Brunnermeier, M. and Y. Sannikov (2014) 'A Macroeconomic Model with a Financial Sector', *American Economic Review* 104, 379-421
- Cizel, J., J. Frost, A. Houben and P. Wierts (2015) 'Effective Macroprudential Policy: Cross-Sector Substitution of Price and Quantity Measures', IMF Working Paper, *forthcoming*
- Claessens, S., M. Kose, and M. Terrones (2011) 'Financial Cycles: What? How? When?', in R. Clarida and F. Giavazzi (eds), *NBER International Seminar in Macroeconomics 2010*, 303-343
- Claessens, S., M. Kose, L. Laeven, and F. Valencia (2014) *Financial Crises: Causes, Consequences, and Policy Responses*, IMF, Washington DC
- Danielsson, J. (2013) Global Financial Systems: Stability and Risk, Pearson, Harlow, UK
- Duijm, P. and P. Wierts (2015) 'The Effects of Liquidity Regulation on Bank Assets and Liabilities', *International Journal of Central Banking, forthcoming*

- Drehmann, M., C. Borio and K. Tsatsaronis (2011) 'Anchoring countercyclical capital buffers: the role of credit aggregates', *International Journal of Central Banking* 7, 189–239
- Drehmann, M., C. Borio and K. Tsatsaronis (2012) 'Characterising the Financial Cycle: Don't Lose Sight of the Medium Term!', BIS Working Papers, No. 380
- ESRB (2015a) 'Handbook on the macro-prudential use of the leverage ratio', European Systemic Risk Board, Frankfurt
- ESRB (2015b) 'ESRB Report on the Efficiency of Margining Requirements to Limit Pro-Cyclicality and the Need to Define Additional Intervention in this Policy Area', European Systemic Risk Board, Frankfurt
- ECB (2015a) 'Synthetic Leverage in the Investment Fund Sector', Financial Stability Review, Frankfurt
- ECB (2015b) 'ECB response to the European Commission's consultation on the review of the European Market Infrastructure Regulation (EMIR)', Frankfurt
- FSB (2014) 'Strengthening Oversight and Regulation of Shadow Banking Regulatory Framework for Haircuts on Non-centrally Cleared Securities Financing Transactions', Basel
- Galati, G. and R. Moessner (2013) 'Macroprudential policy—a literature review', *Journal of Economic Surveys* 27, 846-878
- Galati, G. and R. Moessner (2014) 'What do we Know about the Effects of Macroprudential Policy?', DNB Working Paper, No 440
- Galbraith, J.K. (1993) A Short History of Financial Euphoria, New York: Viking Penguin
- Geanakoplos, J. (2010) 'The Leverage Cycle', in: D. Acemoglu, K. Rogoff and M. Woodford (eds), *NBER Macroeconomic Annual 2009*, 24, 1-65
- Gersbach, H. (2011) 'A Framework for Two Macro Policy Instruments: Money and Banking Combined', CEPR Policy Insight No. 58
- Gersbach, H. and J.-Ch. Rochet (2014) 'Capital regulation and credit fluctuations', Working Paper, UZH and ETH Zurich
- Goodhart, C. (2008) 'The boundary problem in financial regulation', *National Institute Economic Review* 206, 48–55
- Goodhart, C. (2011) 'The changing role of central banks', Financial History Review 18, 135-154
- Goodhart, C. (2014) 'The use of macroprudential instruments', in: D. Schoenmaker (ed.), *Macroprudentialism*, VoxEU eBook, CEPR, London, 11-20
- Goodhart, C. and E. Perotti (2015) 'Maturity Mismatch Stretching: Banking has taken a Wrong Turn', FMG Special Paper No. 235, London School of Economics
- Gorton, G. and A. Metrick (2012) 'Securitised Banking and the Run on Repo', *Journal of Financial Economics* 102, 435-451

- Hanson, S., A. Kashyap and J. Stein (2011) 'A Macroprudential Approach to Financial Regulation', *Journal of Economic Perspectives* 25, 3-28
- Jiménez, G., S. Ongena, J.L. Peydro, and J. Saurina Salas (2015) 'Macroprudential Policy, Countercyclical Bank Capital Buffers and Credit Supply: Evidence from the Spanish Dynamic Provisioning Experiments', Working Paper, Available at http://ssrn.com/abstract=2049284
- Jorda, O., M. Schularick, and A. Taylor (2015) 'Leveraged Bubbles', Journal of Monetary Economics, forthcoming.
- Kaplan, S.N. and P. Strömberg (2009) Leveraged Buyouts and Private Equity, *Journal of Economic Perspectives* 23, 121-146
- Kindleberger, C. and R. Aliber (2011) *Manias, Panics and Crashes: A History of Financial Crises*, Sixth Edition, Basingstoke: Palgrave Macmillan
- Kiyotaki, N. and J. Moore (1997) 'Credit Cycles', Journal of Political Economy 105, 211-248
- Langfield, S. and M. Pagano (2016) 'Bank Bias in Europe: Effects on Systemic Risk and Growth, *Economic Policy*, forthcoming
- Merler, S. (2015) 'Squaring the Cycle: Financial Cycles, Capital Flows and Macroprudential Policy, Bruegel *Working Paper* No. 2015/14, Brussels
- Minsky, H. (1986) Stabilizing an Unstable Economy, Yale University Press
- Perotti, E. and J. Suarez (2011) 'A Pigovian Approach to Liquidity Regulation', *International Journal of Central Banking* 7 (4), 3-41
- Pierret, D. (2015) 'Systemic Risk and the Solvency-Liquidity Nexus of Banks', *International Journal of Central Banking* 11(3), 193-227
- Reinhart, C. and K. Rogoff (2009) *This Time Is Different: Eight Centuries of Financial Folly*, Princeton University Press, Princeton
- Sapir, A. (2014) 'Europe's macroprudential policy framework in light of the banking union', in: D. Schoenmaker (ed), Macroprudentialism, VoxEU eBook, CEPR, London, 161-170
- Schoenmaker, D. (2014) Macroprudentialism, VoxEU eBook, CEPR, London
- Schoenmaker, D. and Kremers, J. (2014) 'Financial stability and proper business conduct: Can supervisory structure help to achieve these objectives?', in: R. Huang and Schoenmaker, D. (eds), *Institutional Structure of Financial Regulation: Theories and International Experiences*, Routledge, London, 29-39
- Schoenmaker, D. and P. Wierts (2011) 'Macroprudential Policy: The Need for a Coherent Policy Framework',
 Duisenberg School of Finance Policy Paper No.13
- Schoenmaker, D. and P. Wierts (2015) 'Regulating the Financial Cycle: An Integrated Approach with a Leverage Ratio', *Economics Letters* 136, 70-72
- Schularick, M. and A. Taylor (2012) 'Credit Booms Gone Bust: Monetary Policy, Leverage Cycles and Financial Crises, 1870-2008', *American Economic Review* 102, 1029-1061

- Schüler, Y., P. Hiebert and T. Peltonen (2015) 'Characterising the financial cycle: a multivariate and time-varying approach', ECB Working Paper No 1846
- Shleifer, A. and R. Vishny (2011) 'Fire Sales in Finance and Macroeconomics', *Journal of Economic Perspectives* 25, 29-48
- Stein, J. (2013) 'Overheating in Credit Markets: origins, measurement, and policy responses', remarks at a Research Symposium sponsored by the Federal Reserve Bank of St. Louis, 7 February
- Tucker, P. (2014) 'The political economy of macroprudential regimes', in: D. Schoenmaker (ed), *Macroprudentialism*, VoxEU eBook, CEPR, London, 61-72