# The Taylor principle and (in-)determinacy in a New Keynesian model with hiring frictions and skill loss



by Ansgar Rannenberg

November 2010 No 208



#### **Editorial Director**

Jan Smets, Member of the Board of Directors of the National Bank of Belgium

#### Statement of purpose:

The purpose of these working papers is to promote the circulation of research results (Research Series) and analytical studies (Documents Series) made within the National Bank of Belgium or presented by external economists in seminars, conferences and conventions organised by the Bank. The aim is therefore to provide a platform for discussion. The opinions expressed are strictly those of the authors and do not necessarily reflect the views of the National Bank of Belgium.

#### Orders

For orders and information on subscriptions and reductions: National Bank of Belgium, Documentation - Publications service, boulevard de Berlaimont 14, 1000 Brussels.

Tel +32 2 221 20 33 - Fax +32 2 21 30 42

The Working Papers are available on the website of the Bank: http://www.nbb.be.

#### © National Bank of Belgium, Brussels

All rights reserved.

Reproduction for educational and non-commercial purposes is permitted provided that the source is acknowledged.

ISSN: 1375-680X (print) ISSN: 1784-2476 (online)

#### **Abstract**

We introduce skill decay during unemployment into Blanchard and Gali's (2008) New-Keynesian model with hiring frictions and real-wage rigidity. Plausible values of quarterly skill decay and real-wage rigidity turn the long-run marginal cost-unemployment relationship positive in a "European" labour market with little hiring but not in a fluid "American" one. If the marginal cost-unemployment relationship is positive, determinacy requires a passive response to inflation in the central bank's interest feedback rule if the rule features only inflation. Targeting steady state output or unemployment helps to restore determinacy.

Under indeterminacy, an adverse sunspot shock increases unemployment extremely persistently.

Key Words: E24, E52, E32, J64.

JEL Classification: Monetary policy rules, Taylor principle, Determinacy, Hysteresis, Skill decay.

### **Corresponding author:**

Ansgar Rannenberg, Research Department, NBB - e-mail: ansgar.rannenberg@nbb.be.

I am grateful for helpful comments from Gregory de Walque, Charles Nolan, Andrew Hughes Hallett, George Evans and Alan Sutherland. The usual disclaimer applies. I am grateful for generous financial support from the Centre for Dynamic Macroeconomic Analysis (CDMA) at the School of Economics and Finance at the University of St. Andrews.

The views expressed in this paper are those of the author and do not necessarily reflect the views of the National Bank of Belgium.

## **TABLE OF CONTENTS**

1.	Introduction	1
2.	The Model	3
2.	1 Households	3
2.2	2 Firms	4
3.	Marginal Cost and Unemployment in the Presence of Skill Loss	11
4.	Determinacy	17
4.	1 Calibration of Non-Policy Parameters	18
4.2	Skill Decay and the Merits of an active Response to Inflation	21
4.3	How to restore Determinacy under the European Calibration	25
5.	Dynamics under Indeterminacy	29
6.	Conclusion	32
Re	References	
Α	Steady State Values and reduced Form Coefficients	41
В	Proof of Proposition 1	41
С	Proof of Propositions 2	42
D	Model Equations in the Form required by Sims' (2000) Code	44
Ε	Derivation of the Laws of Motion of $\hat{a}^{L}_{t}$ and $\hat{w}^{L}_{t}$	49
F	Derivation of the marginal Cost Equation and the Output Equation in the Model with Skill Loss	54
G	Tables	58
Н	Figures	62
Na	ational Bank of Belgium - Working papers series	65

# 1 Introduction

The Taylor principle states that, in response to an increase in inflation, the central bank should eventually increase the nominal interest rate more than one for one. The conventional wisdom in monetary economics says that, to ensure a unique and stable equilibrium, monetary policy should follow the Taylor principle. We show that an active monetary policy may instead induce indeterminacy if unemployed workers lose a fraction of their skills per quarter of unemployment, the real wage responds only imperfectly to changes in the worker's skill level, and labour market flows are low.

The framework we develop adds skill decay during unemployment along the lines of Pissarides (1992) to the New Keynesian model with hiring frictions and real-wage rigidity of Blanchard and Gali (2008). In this environment, the marginal cost-unemployment relationship turns from negative to positive if quarterly skill decay and real-wage rigidity are sufficiently high. Plausible values of quarterly skill decay and real-wage rigidity generate a positive long-run marginal cost-unemployment relationship if the job finding probability is calibrated to the OECD-European median. This change in sign affects the determinacy requirements on the interest feedback rule of the central bank: A positive long-run marginal cost-unemployment relationship almost always requires a coefficient on inflation less than unity if the central bank responds only to inflation. This does not depend on whether the central bank responds to current, expected future, or lagged inflation. The reason appears to be that with a positive long-run marginal cost-unemployment relationship, a persistent increase in unemployment will ultimately increase marginal cost and thus inflation. If the central bank responds more than one-for-one to inflation, this would increase the real inter-

est rate, subsequently lowering demand and thus validating the increase in unemployment: Hence there is a self-fulfilling prophecy. The response of the economy to an adverse sunspot shock confirms this intuition.

By contrast, for a high "American" calibration of the job-finding probability, the long-run marginal cost-unemployment relationship never becomes negative for plausible values of skill decay even if the real wage is perfectly rigid. Correspondingly, a coefficient on inflation larger than one guarantees determinacy.

Furthermore, adding the output gap to the policy rule solves the determinacy problem under the "European" calibration if the central bank targets steady state output. Adding unemployment has a similar effect. By contrast, targeting flexible price output decreases the determinacy region further if skill decay and real- wage rigidity are such that the long-run marginal cost-unemployment relationship is positive.

Our results extend an evolving literature arguing that an active monetary policy may induce indeterminacy if the interest rate set by the central bank has some indirect or direct effect on marginal cost. Such a channel may arise because the interest rate affects capital accumulation, job creation in models with matching frictions, or the cost of working capital needed to fund the wage bill. In such environments, some upper bound on the inflation coefficient in the interest feedback rule is frequently necessary to ensure determinacy if the central bank responds only to expected inflation, while responding to current inflation is still stabilising.<sup>1</sup> A notable exception is Christiano et al. (2010), who find that under reasonable calibrations, even an active response to current inflation induces indeterminacy if firms use

<sup>&</sup>lt;sup>1</sup>Examples are Kurozumi and van Zandweghe (2008a), Carlstrom and Fuerst (2005) and Duffy and Xiao (2008) for models with capital, Kurozumi and van Zandweghe (2008b) who consider a sticky price matching model, and Surico (2008) and Llosa and Tuesta (2009) for models with Ravenna and Walsh (2006)-type working capital.

their own final output as an input and have to borrow to pay in advance a fraction of their cost of labour and materials. However, the typical finding in the literature is that the determinacy problem is caused by the timing subscript of inflation in the interest feedback rule but not by the active response to inflation per se. By contrast, in the model developed below, it is the Taylor principle itself—the idea that an increase in inflation should sooner or later cause an increase in the real interest rate—which creates scope for self-fulfilling prophecies.

The remainder of the paper is structured as follows. Section 2 derives the model. Section 3 shows how the long-run effect of a permanent increase in unemployment on marginal cost is affected by the introduction of skill decay. Section 4 explores the conditions for determinacy and how they are affected by skill decay. Section 5 discusses the response of the model under the European calibration to an adverse sunspot shock. Section 6 concludes.

# 2 The Model

#### 2.1 Households

The economy is populated by a continuum of infinitely lived households. A household consists of a continuum of members who may be employed or unemployed but are all allocated the same level of consumption. The households period t income derives from total wage payments  $WP_t$  earned by the employed members, nominal interest payments  $i_{t-1}$  on holdings of a nominal risk-less bond, and firms' profits  $F_t$ . It allocates its income to buying a CES basket

of consumption goods  $C_t$  and the risk-less bond  $B_t$  to maximise

$$E_t \sum_{t=0}^{\infty} \log C_t$$

subject to the budget constraint

$$WP_t + \frac{B_{t-1}}{P_t}(1+i_{t-1}) + F_t \ge C_t + \frac{B_t}{P_t}$$

where  $P_t$  and  $N_t$  denote the price level of the CES basket and hours worked by the members of the household, respectively.

#### **2.2** Firms

There are two types of firms. Final goods firms indexed by i produce the varieties in the CES basket of goods consumed by households. They use the intermediate good  $X_t(i)$  in the linear technology

$$Y_{t}\left(i\right) = X_{t}\left(i\right)$$

The demand curve for variety i resulting from the household spreading its expenditures across varieties in a cost minimising way is given by  $c_t(i) = C_t \left(\frac{p_t(i)}{P_t}\right)^{-\theta}$ , where  $c_t(i)$ ,  $p_t(i)$  and  $P_t$  denote consumption and price of variety i and the price level of the consumption basket, respectively. Final goods firms face nominal rigidities in the form of Calvo (1983) contracts, i.e. only a randomly chosen fraction  $1-\omega$  of firms can re-optimise its price in a given period.

They accordingly maximise

$$E_{t}\left[\sum_{i=0}^{\infty}\left(\omega\beta\right)^{i}\frac{C_{t}}{C_{t+i}}C_{t+i}\left[\left(\frac{p_{t}\left(j\right)}{P_{t+i}}\right)^{1-\theta}-mc_{t+i}\left(\frac{p_{t}\left(j\right)}{P_{t+i}}\right)^{-\theta}\right]\right]$$

where  $mc_t$  denotes real marginal costs. The price level evolves according to  $P_t^{1-\theta} = (1-\omega) (p_t^*(j))^{1-\theta} + \omega (P_{t-1})^{1-\theta}$ , where  $p_t^*(j)$  denotes the price set by those firms allowed to reset their price in period t.

The intermediate goods firms employ labour to produce intermediate goods  $X_t(j)$ . Intermediate goods firms operate under perfect competition and are owned by households. A fixed fraction  $\delta$  of jobs is destroyed each period. Thus employment of firm j evolves according to  $N_t(j) = (1 - \delta) N_{t-1}(j) + H_t(j)$  where  $H_t(j)$  denotes the amount of hiring in firm j. Aggregate hiring is accordingly given by

$$H_t = N_t - (1 - \delta) N_{t-1} \tag{1}$$

Note that the lower is  $\delta$ , the more  $H_t$  will depend on the change as opposed to the level of employment. The number of job seekers at the beginning of the period is defined as  $U_t$ .  $U_t$  consists of those workers who did not find a job at the end of period t-1 and those whose jobs were destroyed at the beginning of t:

$$U_t = 1 - N_{t-1} + \delta N_{t-1} = 1 - (1 - \delta) N_{t-1}$$
(2)

As in Blanchard and Gali (2008), we assume that every hire generates a cost  $G_t$  which is

proportional to the productivity of a newly hired worker

$$G_t = A_t B' x_t^{\alpha} \tag{3}$$

where  $A_t$  denotes the average productivity of newly hired workers, to be defined below, B' is a constant, and  $x_t$  denotes labour market tightness, defined as the ratio between aggregate hiring  $H_t$  and  $U_t$ :

$$x_t = \frac{H_t}{U_t} \tag{4}$$

The intuition behind (3) is that if hiring is high relative to the number of job seekers, it takes on average longer to fill a vacancy. Since posting a vacancy is costly, hiring costs increase in  $x_t$ .<sup>2</sup> We interpret labour-market tightness  $x_t$  as the probability of an unemployed person to move into employment in period t.

Following Pissarides (1992), we assume that the productivity of a newly hired worker is the product of exogenous technology  $A_t^P$  and his skill level. An unemployed worker loses a fraction  $\delta_s \in [0,1]$  of his skill per quarter of his unemployment spell. Hence the skill level of a worker with unemployment spell i is denoted by  $\beta_s^i$ , where  $\beta_s = 1 - \delta_s$  and  $\delta_s \in [0,1]$ . i equals zero if the newly hired worker lost his previous job in period t, one if he lost his job in period t - 1, and so on. Thus the productivity of a worker with unemployment duration i is given by  $A_t^P \beta_s^i$ .

We assume further, following Pissarides (1992), that the unemployed regain all their skills after one quarter of employment, that when intermediate goods firms make the decision

<sup>&</sup>lt;sup>2</sup>Hence equation (3) can be viewed as a short cut to a model which would specify a matching function and thus allow to derive the expected time necessary to fill a vacancy and hence the expected cost of filling a vacancy. See Blanchard and Gali (2008), p. 8.

whether to hire or not and thus pay the hiring cost  $G_t$ , they know the state of exogenous technology  $A_t^P$  but not the type of worker with whom they are going to be matched and that they meet workers according to the share of these workers among job seekers.<sup>3</sup> Furthermore, for simplicity, we assume that a firm does not hire individual workers, but only a group of workers sufficiently large for the distribution of skills in the group to match the distribution of skills in the job seeking population  $U_t$ . This ensures that the average skill level of the group hired by the firm equals the average skill level in the job seeking population.<sup>4</sup>

We denote the average skill level in the job seeking population as  $A_t^L$ , implying that the average productivity of newly hired workers is given by

$$A_t = A_t^P A_t^L \tag{5}$$

while  $A_t^L$  is given by

$$A_t^L = \sum_{i=0}^{\infty} \beta_s^i s_t^i \tag{6}$$

where  $s_t^i$  denotes the share of those unemployed i periods among job seekers. Note that  $A_t^L < 1$  if  $\delta_s > 0$  while for  $\delta_s = 0$ , we have  $\beta_s = A_t^L = 1$ . The shares of the various types of workers among the total number of job seekers  $U_t$  is denoted as  $s_t^i$ , and is defined by

$$s_t^i = \frac{\delta N_{t-i-1} \prod_{j=1}^i (1 - x_{t-j})}{U_t} \tag{7}$$

Note that  $\delta N_{t-i-1}$  represents all those workers who had a job in period t-i-1 but lost it

<sup>&</sup>lt;sup>3</sup>See Pissarides (1992), pp. 1371-1391.

<sup>&</sup>lt;sup>4</sup>This assumption rules out the possibility that, after paying the hiring cost, a firm meets an individual worker which it might not want to hire because due to skill decay, his productivity is too low relative to the wage it has to pay him. The subsequent analysis will be substantially simplified by this assumption.

in period t-i, while  $\prod_{j=1}^{i} (1-x_{t-j})$  represents the fraction of those workers laid off in period t-i who are still unemployed at the end of period t-1. Hence the numerator consists of all workers laid off in period t-i and still unemployed in period t-1.

As in Blanchard and Gali (2008), who in turn follow the seminal contribution of Hall (2005), we assume that the real wage of a worker is rigid. The wage  $W_t^i$  of a worker who has been unemployed for i periods is given by  $W_t^i = \Theta' \left(\beta_s^i\right)^{1-\gamma} \left(A_t^P\right)^{1-\gamma_P}$ , with  $0 \le \gamma \le 1$  and  $0 \le \gamma_P \le 1$ . Hence for  $\gamma > 0$  or  $\gamma_P > 0$  an increase in the worker's skill level or an increase in technology will cause a less-than-proportional increase in his real wage. While the degree of real-wage rigidity with respect to technology  $\gamma_P$  does not actually matter for the determinacy results which are the subject of this paper, the degree of rigidity with respect to the workers skill level  $\gamma$  will have an effect. By assumption, Hall's (2005) "fixed wage rule", as well as Blanchard and Gali's real wage schedule, lies always inside the bargaining set. This implies that it neither prevents the formation of matches with a positive surplus nor results in inefficient separations.<sup>5</sup> Under our assumption that firms are restricted to hiring a representative sample of job seekers, this condition is satisfied in our model as well.

Hall (2005) interprets his constant wage rule as a social norm along the lines of Bewley (1998,1999), who forms part of a growing literature arguing that employers are reluctant to lower real wages and, what is more, to pay lower wages to newly hired employees than to their existing workforce because doing so would hurt morale and thus productivity.<sup>6</sup> Hence the evidence suggests that employers will likely not adjust the wage of a new hire in full

<sup>&</sup>lt;sup>5</sup>See Hall (2005), p.56.

<sup>&</sup>lt;sup>6</sup>See Fabiani et al. (2010), pp. 501-502 and Galuščák et al. (2010), p. 11-12. Similar survey results are obtained by Agell and Lundborg (2003) in a survey of 157 Swedish manufacturing firms and by Fehr and Falk (1999) from an experiment.

proportion to the loss in productivity induced by his unemployment duration, i.e.  $\gamma$  will be positive. We will consider a wide range of values for this parameter in section 4.

The average real wage of the group the firm hires is given by

$$W_t = \Theta' \left( \sum_{i=0}^{\infty} \beta_s^{i(1-\gamma)} s_t^i \right) \left( A_t^P \right)^{1-\gamma_P} \tag{8}$$

 $\Theta'$  is backed out to support a desired steady state combination of x,  $\delta$  and N. This is shown in appendix A. For future reference, we denote the skill dependent part of the average real wage as

$$W_t^L = \left(\sum_{i=0}^{\infty} \beta_s^{i(1-\gamma)} s_t^i\right) \tag{9}$$

The intermediate goods firms will hire additional groups until the hiring cost of an additional group equals the present discounted value of the profits generated by this group. However, unlike in the Blanchard and Gali model, we have to take into account the fact that the skill level of the workforce hired in period t as well as their wage change in period t + 1. This change arises because all hired workers who remain employed upgrade to the full skill level after one quarter. Thus we have

$$G_{t} = \frac{P_{t}^{I}}{P_{t}} A_{t}^{P} A_{t}^{L} - W_{t} + E_{t} \left[ \sum_{i=1}^{\infty} (1 - \delta)^{i} \beta^{i} \frac{u_{C}(C_{t+i})}{u_{C}(C_{t})} \left( \frac{P_{t+i}^{I}}{P_{t+i}} A_{t+i}^{P} - W_{t+i}^{0} \right) \right]$$

where  $\frac{P_t^I}{P_t}$  denotes the real price of intermediate goods while  $\beta^i \frac{u_C(C_{t+i})}{u_C(C_t)}$  denotes the stochastic discount factor of the representative household.

The terms  $\frac{P_t^I}{P_t}A_t^PA_t^L - W_t$  and  $E_t\left[\sum_{i=1}^{\infty} (1-\delta)^i \beta^i \frac{u_C(C_{t+i})}{u_C(C_t)} \left(\frac{P_{t+i}^I}{P_{t+i}}A_{t+i}^P - W_{t+i}^0\right)\right]$  represent the flow profit generated in period t (when the group has just been hired) and the present

discounted value of profits generated in period t+1 and after, respectively. Note that due to our assumption that a worker regains all his skills after one period, the expression for the flow profit in period t is different from the expression for the flow profit in period t+1 and after. Rewriting this equation as a difference equation, noting that the real price of intermediate goods firms equals the marginal cost of final goods firms (hence  $\frac{P_t^I}{P_t} = mc_t$ ) and that with log utility,  $\frac{u_C(C_{t+i})}{u_C(C_t)} = \frac{C_t}{C_{t+i}}$ , we have

$$mc_{t}A_{t}^{P}A_{t}^{L} = W_{t} + G_{t}$$

$$-\beta (1 - \delta) E_{t} \left[ \frac{C_{t}}{C_{t+1}} \left( G_{t+1} + mc_{t+1}A_{t+1}^{P} - W_{t+1}^{0} - \left( mc_{t+1}A_{t+1}^{P}A_{t+1}^{L} - W_{t+1} \right) \right) \right]$$

$$(10)$$

The left-hand side represents the real marginal revenue product of labour, which depends on the period t average skill level among applicants. Clearly, an increase in the quality of the average period to job seeker  $A_t^L$  will reduce period t marginal cost. The right hand side features the period t real wage  $W_t$  and the period t hiring costs  $G_t$ , and, with a negative sign, the present expected value of hiring costs saved  $(G_{t+1})$  by hiring the group in t rather than t+1. While an increase in hiring cost today means increasing production is more costly, an increase in future expected hiring costs will induce intermediate goods firms to shift hiring into the present, thus lowering the price of intermediate goods and thus marginal cost.

In addition, the right hand side also includes the present expected value of the t+1 difference between the real profit generated by a fully skilled group (with productivity  $A_{t+1}^P$  and real wage  $W_{t+1}^0$ ) and a t+1 newly hired group (with productivity  $A_{t+1}^P A_{t+1}^L$  and real wage  $W_{t+1}$ ). This represents an additional benefit of hiring today rather than tomorrow not present in the Blanchard and Gali model. For further reference note that this benefit

decreases in  $A_{t+1}^L$  and increases in  $W_{t+1}$  and  $mc_{t+1}$ . Thus an expected higher t+1 skill level will increase marginal cost in period t (since it reduces the benefit from hiring today), while a higher expected average real wage for the t+1 newly hired and a higher expected t+1 price of intermediate goods (i.e. higher t+1 marginal cost) will decrease it.

The average productivity of the whole workforce after adding the newly hired  $A_t^A$  and the production functions of gross output  $Y_t$  (i.e. output including hiring costs) and consumption goods  $C_t$  are then given by (where  $s_t^N$  denotes the share of the newly hired in the workforce)

$$A_t^A = A_t^P \left[ s_t^N A_t^L + \left( 1 - s_t^N \right) \right] , \quad s_t^N = \frac{H_t}{N_t} = \frac{N_t - (1 - \delta) N_{t-1}}{N_t}$$
 (11)

$$Y_t = A_t^A N_t (12)$$

$$C_t = A_t^A N_t - B' x_t^{\alpha} A_t^P A_t^L H_t = A_t^A N_t - B' x_t^{\alpha} A_t^P A_t^L (N_t - (1 - \delta) N_{t-1})$$
 (13)

# 3 Marginal Cost and Unemployment in the Presence of Skill Loss

Let us now characterize the long-run relationship between marginal cost and unemployment in the presence of hiring frictions, skill decay and real-wage rigidity in order to build the intuition for the effects of skill decay on determinacy we will discuss in section 4. We will ignore the state of technology in what follows since it does not matter for determinacy. Combining loglinear approximations of equations (1) to (13) allows one to express the percentage deviation of marginal cost from its steady state as a function of unemployment:

$$\widehat{mc}_{t} = -a_{1}^{L}\widehat{a}_{t}^{L} + w_{1}^{L}\widehat{w}_{t}^{L} + a_{2}^{L}E_{t}\widehat{a}_{t+1}^{L} - w_{2}^{L}E_{t}\widehat{w}_{t+1}^{L} - h_{c}E_{t}\widehat{mc}_{t+1}$$

$$-\frac{h_{0}^{'}}{1-u}\widehat{u}_{t} - \frac{h_{L}^{'}}{1-u}\widehat{u}_{t-1} - \frac{h_{F}^{'}}{1-u}E_{t}\widehat{u}_{t+1}$$

$$(14)$$

where 
$$a_{1}^{L}$$
,  $a_{2}^{L}$ ,  $w_{1}^{L}$ ,  $w_{2}^{L}$ ,  $p_{0}$ ,  $p_{1}$ ,  $h_{0}^{'}$ ,  $h_{c} > 0$ ,  $h_{L}^{'}$ ,  $h_{F}^{'} < 0$ 

$$\widehat{a}_{t}^{L} = -\sum_{i=1}^{\infty} a_{i}^{u} \widehat{u}_{t-i}, \ a_{i}^{n} > 0$$
(15)

$$\widehat{w}_{t}^{L} = -\sum_{i=1}^{\infty} w_{i}^{u} \widehat{u}_{t-i}, \ w_{i}^{n} > 0$$
(16)

A lower case variable with a hat denotes the percentage deviation of the respective upper case variable from its steady state, with the exception of  $\widehat{u}_t$ , which denotes the percentage point deviation of unemployment from its steady state. The definitions of the various coefficients are displayed in table 1. Note while the average skill level among job seekers in period t are displayed affects marginal cost, the period t+1 average skill level  $E_t \widehat{a}_{t+1}^L$  enters with a positive sign because, as was discussed above, a higher average period t+1 skill level reduces the benefit from hiring today rather than tomorrow and thus increases marginal cost. Analogously, an increase in  $E_t \widehat{w}_{t+1}^L$  lowers  $\widehat{mc}_t$ .

It is easily shown that with no skill decay (i.e. for  $\delta_s = 0$ ), we have  $a_i^n = w_i^n = \hat{a}_t^L = \hat{w}_t^L = h_c = 0$  and thus (14) collapses to the marginal cost equation in Blanchard and Gali (2008):

$$\widehat{mc}_t = \frac{-h_0}{(1-u)}\widehat{u}_t + \frac{-h_L}{(1-u)}\widehat{u}_{t-1} + \frac{-h_F}{(1-u)}E_t\widehat{u}_{t+1} - p_0\widehat{a}_t$$

where the coefficients are exactly as in Blanchard and Gali (2008). Note that marginal cost depends negatively on current unemployment but positively on lagged and lead unem-

ployment due to the effect of unemployment on the cost of hiring an additional worker. A decrease in  $\hat{u}_t$  increases period t hiring and thus labour market tightness and the cost of hiring. A decrease in  $\hat{u}_{t-1}$  lowers period t hiring for a given  $\hat{u}_t$  and thus period t hiring cost. A decrease  $E_t\hat{u}_{t+1}$  increases period t+1 hiring and hiring cost, thus increasing the benefit of creating jobs today and correspondingly reducing marginal cost today. The effects of lagged and lead unemployment increase in absolute value as the job destruction rate  $\delta$  falls since this increases the effect of past employment on current hiring and of current employment on future hiring, respectively, as can be obtained from (1). Therefore, the effect of a permanent increase in unemployment on marginal cost becomes less negative as  $\delta$  increases. Nevertheless, it always remains negative because the negative effect of current unemployment on marginal cost always dominates the positive effects of lagged and lead unemployment, as  $-\frac{h_0}{(1-u)} - \frac{h_L}{(1-u)} - \frac{h_F}{(1-u)} < 0.7$ 

As we will see shortly, this is no longer always true in the presence of skill decay and real-wage rigidity. Let us denote reductions of the skill level of the average job seeker and the average real wage caused by a one percentage point increase in unemployment as  $a^u = \sum_{i=1}^{\infty} a_i^u$  and  $w^u = \sum_{i=1}^{\infty} w_i^u$ , respectively. The following proposition summarises the properties of these reductions and their derivatives with respect to  $\delta_s$  and  $\gamma$ :

<sup>&</sup>lt;sup>7</sup>This is easily shown: We want to prove that  $\frac{1}{1-u}(h_0 + h_L + h_F)$ 

 $<sup>= \</sup>frac{1}{1-u} \frac{\alpha g M}{\delta} \left( 1 + \beta \left( 1 - \delta \right)^2 \left( 1 - x \right) - \left( 1 - \delta \right) \left( 1 - x \right) - \beta \left( 1 - \delta \right) \right) > 0.$  Using the fact that that  $1 - \delta = \frac{N-x}{N(1-x)}$ , this can be simplified to  $(1-N)x^2 + (N-x)N(1-\beta) > 0$ . This holds for all permissible values of  $x, \beta$  and N since the maximum value x can take without violating  $\delta \leq 1$  is N.

**Proposition 1** Let  $a^u = \sum_{i=1}^{\infty} a_i^u$  and  $w^u = \sum_{i=1}^{\infty} w_i^u$  the decline of the average skill level and the average real wage, respectively, caused by a permanent one percentage point increase in unemployment. Then it is possible to prove the following three results:

- (i)  $a^u > w^u > 0$  if and only if  $\gamma > 0$  and  $\delta_s > 0$ . Intuition: An increase in unemployment increases the share of workers with longer unemployment durations and -with skill decay  $(\delta_s > 0)$  lower skill levels and thus lower real wages in the job seeking population. If the wage of a worker only imperfectly adjusts to movements in his individual skill level  $(\gamma > 0)$ , the average real wage of job seekers declines by a smaller percentage than their average skill level.
- (ii)  $\frac{\partial a^u}{\partial \delta_s} > \frac{\partial w^u}{\partial \delta_s} > 0$  if  $\delta_s$  is close to 0 and  $\gamma > 0$ . Intuition: A higher  $\delta_s$  lowers the skill level of the long-term unemployed. Hence an increase in the share of the long-term unemployed among job seekers causes a faster decline in the average skill level and the average real wage if  $\delta_s$  is higher. Real-wage rigidity ( $\gamma > 0$ ) implies that the the decline in the average skill level is accelerated by more than the decline in the average real wage.
- (iii)  $\frac{\partial w^u}{\partial \gamma}$  < 0 if and only if  $\delta_s$  > 0 and  $\gamma$  < 1. **Intuition:** The higher  $\gamma$ , the lower the response of a worker's real wage to movements in his skill level. Hence the reduction in the average real wage associated with an increase of the share of the long-term unemployed de-accelerates.

Proof: Appendix B.

Hence in the presence of real-wage rigidity ( $\gamma > 0$ ) and positive skill loss ( $\delta_s > 0$ ) a "permanent" increase in unemployment increases the ratio between the (average) wage of the newly hired and their average productivity. The size of the increase of the ratio between

the real wage and productivity increases in  $\delta_s$  and falls in  $\gamma$ .

Hence skill decay in combination with real-wage rigidity creates a channel via which a permanent increase in unemployment increases marginal cost, the more so the higher  $\delta_s$  and  $\gamma$ . One can see that more formally by writing the long-run marginal cost-unemployment relationship as

$$\lambda \widehat{mc} = -\kappa \widehat{u}$$

$$\kappa = \frac{h'_0 + h'_L + h'_F}{(1-u)} - \left[ a^u \left( a_1^L - a_2^L \right) - w^u \left( w_1^L - w_2^L \right) \right]}{(1+h_c)} \lambda$$
(17)

A detailed derivation can be found in appendix C.  $-\kappa$  gives the effect of a "permanent" increase in unemployment on marginal cost. Most conveniently, substituting the definitions of  $h'_0$ ,  $h'_L$  and  $h'_F$  shows that  $h'_0 + h'_L + h'_F$  exactly equals,  $h_0 + h_L + h_F$  and is thus always positive and independent of  $\delta_s$ . Hence only the term in the squared brackets and  $h_c$  actually depend on skill loss.

The squared bracket encapsulates the "skill loss channel" from unemployment to marginal cost. It will be zero if  $\delta_s = 0$ , implying that  $\kappa > 0$  and thus a negative effect of a "permanent" increase in unemployment on marginal cost. The first term represents the decline of the skill level of the average applicant caused by the increase in  $\widehat{u}$  ( $a^u$ ) times the net effect of a permanent skill level decline on marginal cost ( $(a_1^L - a_2^L)$ ). The second term represents the decline of the skill-dependent real wage caused by the increase in  $\widehat{u}$  ( $w^u$ ) times the net effect of a permanent decline in the skill dependent real wage on marginal cost ( $(w^L - w^L_2)$ ). From table 1 we obtain  $a_1^L > a_2^L$  and  $w_1^L > w_2^L$  since the gain from hiring today rather than tomorrow is uncertain ( $\delta > 0$ ) and is discounted ( $\beta > 0$ ). Furthermore,  $a_1^L - a_2^L$  and

 $w_1^L - w_2^L$  will be quite close for sensible calibrations. Proposition 1, then, would imply that for positive  $\delta_s$  and  $\gamma$  the squared bracket is positive and increases in  $\delta_s$  and  $\gamma$ . Thus skill decay and real-wage rigidity would indeed render the effect of unemployment on marginal cost less negative, the more so the higher  $\delta_s$  and  $\gamma$ . We confirm this by proving the following proposition:

**Proposition 2** Let  $\kappa$ , formally defined in (17), be the decline in marginal cost caused by a permanent one percentage point increase in unemployment and let  $\delta_s$  close to zero. Then  $\frac{\partial \kappa}{\partial \delta_s} < 0$  if  $\gamma > \frac{B' x^{\alpha} M \beta(1-\delta)}{1-B' x^{\alpha} M(1-\beta(1-\delta))}$ . 8 Furthermore,  $\frac{\partial \kappa}{\partial \gamma} < 0$  if and only if  $\delta_s > 0$ ,  $\gamma < 1$  and  $x(1-\delta)\beta + \frac{x(1-(1-\delta)\beta)}{(1-(1-x)\beta_s^{1-\gamma})} > (1-x)(1-\beta_s^{1-\gamma})$  Proof: Appendix C.

The conditions under which  $\frac{\partial \kappa}{\partial \delta_s} < 0$  and  $\frac{\partial \kappa}{\partial \gamma} < 0$  are easily fulfilled for the calibrations we will adopt later.

Hence our model features two long-run effects of unemployment on marginal cost. The first is the "hiring cost channel" of Blanchard and Gail (2008) (i.e.  $\frac{h'_0 + h'_L + h'_F}{(1-u)}$ ), which is always negative but decreases as the job destruction rate  $\delta$  and thus -at a given level of employment- the job finding probability x decrease. The second is the skill decay channel (i.e.  $a^n \left(a_1^L - a_2^L\right) - w^n \left(w_1^L - w_2^L\right)$ ) which arises if there is real-wage rigidity and skill decay. It's strength increases  $\delta_s$  if  $\gamma > 0$  and in  $\gamma$  if  $\delta_s > 0$ . If the skill decay channel effect dominates the hiring cost channel, an increase in unemployment will increase marginal cost and inflation. This has consequences for the determinacy properties of the interest feedback rule of the central bank, as we show in the next section.

<sup>&</sup>lt;sup>8</sup>A more general proof without restrictions on  $\delta_s$  would have been desirable but struck us as impossible due to the complexity of the expression resulting from  $\frac{\partial \kappa}{\partial \delta_s}$ .

# 4 Determinacy

In this section we explore how the conditions for determinacy in the above model are shaped by skill decay and real-wage rigidity. After discussing the calibration of the non-policy parameters in section 4.1, we show in section 4.2 that if labour market flows are low and real-wage rigidity and skill decay are sufficiently high, responding more than one for one to inflation induces indeterminacy. In section 4.3, we check the merit of several possible remedies for the indeterminacy problem. The linearised model consists of the following equations (technology is again suppressed since it is irrelevant for determinacy):

$$\pi_t = \beta E_t \pi_{t+1} + \lambda \widehat{mc}_t \tag{M1}$$

$$\lambda \widehat{mc}_t = -a^* \widehat{a}_t^L + w^* \widehat{w}_t^L - \kappa_0^* \widehat{u}_t + \kappa_L^* \widehat{u}_{t-1} + \kappa_F^* E_t \widehat{u}_{t+1} - h_c E_t \lambda \widehat{mc}_{t+1}$$
 (M2)

$$\widehat{a}_{t}^{L} = (1-x)\left(-(1-\beta_{s})\frac{\widehat{u}_{t-1}}{u(1-u)} + \beta_{s}\widehat{a}_{t-1}^{L}\right)$$
(M3)

$$\widehat{w}_t^L = (1-x)\left(-\left(1-\beta_s^{1-\gamma}\right)\frac{\widehat{u}_{t-1}}{u(1-u)} + \beta_s^{1-\gamma}\widehat{w}_{t-1}^L\right) \tag{M4}$$

$$\hat{c}_t = \hat{a}_t^P + c_L \hat{a}_t^L - c_0^* \hat{u}_t - c_1^* \hat{u}_{t-1}$$
(M5)

$$\widehat{c}_t = E_t \widehat{c}_{t+1} - \left(\widehat{i}_t - E_t \pi_{t+1}\right) \tag{M6}$$

$$\hat{i}_t = \phi_{\pi} E_t \pi_{t+i}, \ \phi_{\pi} \ge 0, \ -1 \le j \le 1$$
 (M7)

(M1) is the New Keynesian Phillips curve. (M3) and (M4) are merely quasi-differenced versions of (15) and (16). (M2) is the result of combining (M3) and (M4) with (14). (M5) is derived by linearising equations (11) - (13) and combining the resulting expressions. The definitions of all reduced form coefficients can be found in table 1. (M6) is the consumption

<sup>&</sup>lt;sup>9</sup>Throughout we use  $\hat{n}_t = \frac{-\hat{u}_t}{1-u}$ .

Euler equation while (M7) is the interest feedback rule of the central bank, which may be current, forward or backward looking. Unfortunately, we cannot establish the conditions for determinacy analytically.<sup>10</sup> Therefore, we solve the model numerically using the software Dynare.

# 4.1 Calibration of Non-Policy Parameters

The calibration is displayed in table 2. In line with the literature, we set  $\beta=0.99$ . Similar to Blanchard and Gali, the steady state job finding probability and unemployment rate x and u are allowed to take two values, a high "American" and a low (OECD-) "European" one. Hobijn and Sahin (2009) estimate average job finding probabilities for advanced OECD economies.<sup>11</sup> For the United States, their (monthly) estimate corresponds to a quarterly rate of  $0.9.^{12}$  The median job finding rate for the European countries included in Hobijn and Sahin's sample is 0.2, while the mean is 0.26. We set x=0.2, which also happens to equal their estimate for Germany and is very close to their estimate for France. Below we will also show how our results are affected by varying x between 0.2 and 0.9, covering both Blanchard and Gali's preferred calibrations of x for Europe and for the United States of 0.25 and 0.7, respectively, as well as Shimer's (2005) estimate for the United States of 0.8. The

 $<sup>^{10}</sup>$ In the absence of skill decay ( $\delta_s=0$ ), it is possible to analytically establish the conditions for determinacy for an interest feedback rule where the central bank responds only to inflation, as we show in Rannenberg (2009) by reducing it to a system of two jump variables and one predetermined variable and then applying conditions derived by Woodford (2003) for such systems. By contrast, with skill decay the model has three forward looking variables and three state variables. As far as we are aware, there is no straightforward way to analytically determine the eigenvalues of a 6x6 system.

<sup>&</sup>lt;sup>11</sup>The countries inlcuded in the study are Australia, Austria, Belgium, Canada, Czech Republic, Denmark, Finaland, France, Germany, Greece, Hungary, Iceland, Ireland, Italy, Japan, Luxembourg, Netherlands, New Zealand, Norway, Poland, Portugal, Slovak Republic, Spain, Sweden, Switzerland, United Kingdom and the United States.

<sup>&</sup>lt;sup>12</sup>Hobijn and Sahin (2009) estimate a monthly job finding rate  $x_m$  of 0.56. Following Blanchard and Gali (2008), we convert their estimates into quarterly numbers using the formula  $x = x_m + x_m (1 - x_m) + x_m (1 - x_m)^2$ .

steady state unemployment rate u is set equal to 0.1 for Europe and to 0.05 for the United States. Note, however, that for a given value of x, whether u is set equal to 0.1 or 0.05 has only marginal effect on our results. The calibrated values of x and u imply the values for  $\delta$  displayed in the table.

We follow Blanchard and Gali (2008) in setting the parameters pertaining to the hiring cost  $\alpha$  and B' and the coefficient on marginal cost in the Phillips curve  $\lambda$ . A value of  $\alpha = 1$  is consistent with estimates of matching functions. Setting B' = 0.12 implies a fraction of hiring costs in GDP of about one percent under the American calibration, and correspondingly a lower fraction under the continental European calibration since x is lower.<sup>13</sup>  $\lambda = 0.08$  implies that prices remain fixed on average for about four quarters.

Calibrating the degree of real-wage rigidity with respect to the individual skill level  $\gamma$  is difficult because we lack hard evidence. Hall (2005) assumes the real wage to be constant, corresponding to  $\gamma = 1$ . The survey evidence we cited above suggests that firms are highly reluctant to pay lower wages to newly hired workers, so this value may well be adequate. Blanchard and Gali (2008) simply set  $\gamma = 0.5$  since it is the midpoint of the admissible range. In order to obtain some guidance, we log and HP filter data on real wages and labour productivity for the United States and Germany from 1970q1 and 1991q4 and regress the former on the later. The point estimate of the coefficients on the log of productivity are 0.5 for the United States and 0.34 for Germany, respectively. If we impose the restriction  $\gamma = \gamma_P$ ,

<sup>&</sup>lt;sup>13</sup>See Blanchard and Gali (2008), p.27.

<sup>&</sup>lt;sup>14</sup>This follows Hagededorn and Mankowskii (2008), who use this procedure to obtain a target value for elasticity of the real wage with respect to labour productivity. Labour productivity is measured as output per person in the non-farm business sector, while the real wage is measured as productivity times the the labour share in the non-farm business sector, following Hagedorn and Mankowskii (2008). For the United States, the data is taken from the BLS Major Sector Productivity and Cost programm. For Germany, the data is taken from Statistisches Bundesamt Wiesbaden (2006).

i.e., assume that workers' wages are equally inflexible with respect to skill and technology, this would roughly corresponds to values of  $\gamma$  of 0.5 and 0.66, respectively.<sup>15</sup> However, since the restriction  $\gamma = \gamma_P$  might well be invalid and since the regression exercise probably takes our simple model of wage formation a bit too seriously, we will allow  $\gamma$  to vary between zero and one in every grid search conducted below.

For guidance on how to calibrate quarterly skill decay  $\delta_s$  we draw on the literature on wage loss upon worker displacement. This literature has produced evidence based on panel regressions showing that the wage upon reemployment depends negatively on the duration of the unemployment spell. Skill decay during unemployment is usually seen as one of the factors causing this relationship, although the evolution of the reservation wage due to other factors (for instance, depletion of an unemployed person's wealth) would be expected to play a role as well. Evidence along these lines include Addison and Portugal (1989) for American male workers, Pichelmann and Riedel (1993) for Austrian workers, Gregory and Jukes (2001) for British male workers, Gregg and Tominey (2005) for male youths, and Gangji and Plasman (2007) for Belgian workers. They find that a one-year unemployment spell reduces the real wage by 39%, 24%, 11%, 10% and 8% respectively. Furthermore, Nickell et al. (2002),

<sup>&</sup>lt;sup>15</sup>The correspondence between the elasticity of the average wage with respect to average productivity and  $\gamma$  is not perfect, but very close in this case. Across all the calibrations we consider in this paper, the aggregate elasticity is always slightly larger than  $\gamma$ .

<sup>&</sup>lt;sup>16</sup>For Addison and Portugal (1989), we have calculated the annual earnings penalty using the lower coefficient on log(duration) in their two preferred specifications (Table 3, columns 5 and 6), p. 294. Duration is measured in weeks. For Pichelmann and Riedel (1993), we had to resort to the same procedure, see p. 8 in that paper for the results. Their coefficient estimates for the effect on the real wage is reported in table 2, p. 8. The results of Gregory and Jukes (2001) are reported on page F619, while the results of Gangji and Plasman (2007) are reported on page 18, table 2.

Pichelmann and Riedel (1993) explicitly ask whether the earnings penalty arising from duration diminishes during the two years following the unemployment spell and find that it does not. Gregg and Tominey (2005) find that the wage penalty associated with a year of youth unemployment is still present at age 42. Hence our assumption that workers regain their full skill level after one quarter of employment might downward bias the true effects of skill decay. See Gregg and Tominey (2005), p. 502 and pp. 505-506.

looking at British male workers, asks how the earnings loss is changed if the unemployment spell exceeded six months and find an additional permanent earnings loss between 6.8% and 10.6%.<sup>17</sup> Based on these estimates we will allow  $\delta_s$  to vary between 0 and 0.07 (step size: 0.005) in every grid search, implying that a one-year unemployment spell reduces a worker's skill level by between 0 and 25%.

Unless otherwise mentioned in this section or below, the stepsize used in the parameter intervals of the gridsearches conducted below is always 0.1.

# 4.2 Skill Decay and the Merits of an active Response to Inflation

We set  $\phi_{\pi} = [0,3]$ . For the American calibration, we find that determinacy requires  $\phi_{\pi} > 1$  for all values of skill decay  $\delta_s$  and real-wage rigidity  $\gamma$  we consider in the grid search, i.e. following the Taylor principle guarantees a unique equilibrium. By contrast,  $\phi_{\pi} > 1$  is not always sufficient to induce determinacy under the European calibration. Table 3 displays the determinacy requirements on  $\phi_{\pi}$  for the current looking rule for the values of  $\delta_s$  and  $\gamma$  included in the gridsearch. While for very flexible real wages ( $\gamma \leq 0.1$ )  $\phi_{\pi} > 1$  is sufficient for determinacy, for  $\gamma = 0.2$  and  $\delta_s \geq 0.055$ ,  $\phi_{\pi}$  starts being bounded above. What is more, for  $\gamma = 0.3$  and  $\delta_s \geq 0.03$ , the determinacy requirement switches to  $\phi_{\pi} < 1$ : The central bank now has to lower the real interest rate in response to an increase in inflation. Indeed, for every value of  $\gamma$  larger or equal to 0.3, there exists a critical threshold value of  $\delta_s$ . If  $\delta_s$  equals or exceed this value, determinacy requires a passive response to inflation. The critical threshold value declines as  $\gamma$  increases. For instance, for  $\gamma = 0.5$ , the degree of real-wage rigidity assumed by Blanchard and Gali (2008), the critical value of  $\delta_s$  equals 0.015, while

<sup>&</sup>lt;sup>17</sup>See Nickel et al. (2001), p. 17.

for  $\gamma \geq 0.7$  it is reduced to 0.01. The determinacy regions for the backward and forward looking rules (not shown) are almost identical. In particular, the critical values of  $\delta_s$  are identical across the three rules. This suggests that it is not the timing of the active response to inflation but the active response to inflation per se which induces indeterminacy.

The critical values of  $\delta_s$  and the annual skill loss implied by these quarterly values are displayed in table 4. The implied annual skill losses seem moderate compared with the evidence on the effect of unemployment duration on the reemployment wage cited in section 4.1.

To gain some intuition for why for some values of  $\gamma$  and  $\delta_s$  an active monetary policy is destabilising under the European calibration, we draw on the long-run relationship between marginal cost and unemployment. As discussed in section 3, this relationship is always negative for  $\delta_s = 0$  (i.e.  $\kappa > 0$ ) but becomes less so as  $\delta_s$  increases since  $\frac{\partial \kappa}{\partial \delta_s} < 0$  if there is some real-wage rigidity. Indeed, as we increase  $\delta_s$ ,  $\kappa$  may ultimately turn negative, implying a positive marginal cost-unemployment relationship. However, under the American calibration,  $\kappa$  never turns negative for the combinations of  $\gamma$  and  $\delta_s$  in our grid. By contrast, under the European calibration,  $\kappa$  does turn negative for some combination of  $\gamma$  and  $\delta_s$ . Figure 1 plots  $\kappa$  against  $\delta_s$  for the European calibration. Each line corresponds to a different value of  $\gamma$ . For  $\gamma = 0$ ,  $\kappa$  is essentially flat, while it decreases in  $\delta_s$  for  $\gamma \geq 0.1$ . Furthermore, for any given  $\delta_s > 0$ , higher values of  $\gamma$  are associated with lower values of  $\kappa$ , as we would expect from proposition 2.

 $\kappa$  never turns negative for  $\gamma \leq 0.1$ . Hence  $\kappa$  never turns negative for those degrees of real-wage rigidity for which  $\phi_{\pi}$  is never bounded above. Furthermore, note that for  $\gamma \geq 0.3$ , i.e. the range of  $\gamma$  for which a critical value of  $\delta_s$  exists, the value of  $\delta_s$  which turns  $\kappa$  negative

equals this critical value of  $\delta_s$ . An intermediate case appears to be constituted by  $\gamma=0.2$ : Here  $\kappa$  turns negative for  $\delta_s=0.05$  but, as we saw above, the determinacy requirement does not switch to  $\phi_{\pi}<1$ , although  $\phi_{\pi}$  becomes bounded above for  $\delta_s\geq 0.055$ . However, by and large, we can conclude that if marginal costs, and thus inflation, increase in response to a persistent increase in the unemployment rate -because  $\delta_s$  exceeds the respective critical level and thus we have  $\kappa<0$ -, the central bank should lower the real interest rate to ensure a unique equilibrium.

This prescription should rule out self-fulfilling prophecies. In response to a sunspot driven persistent decrease in demand and increase in unemployment the central bank would increase demand and hence would not validate the increase in unemployment. By contrast, with  $\phi_{\pi} \geq 1$ , there is scope for sunspot equilibria if  $\delta_s$  exceeds its respective critical value: A persistent increase in unemployment will ultimately lead to an increase in inflation and (as  $\phi_{\pi} \geq 1$ ) the real interest rate, irrespective of whether the central bank responds to lagged, current or expected future inflation. This lowers demand and thus validates the increase in unemployment. In the next section, when we display the impulse response function to a sunspot shock, we show that this is in fact exactly what happens.

This leaves the question why this critical value is so much higher for the American than for the continental European calibration. The chief reason for this is that due to the more fluid labour market associated with the American calibration, for any combination of  $\gamma$  and  $\delta_s$ ,  $\kappa$ is a lot higher than under the continental European calibration. The intuition for that was discussed in section 3: The higher the job finding rate x and thus the higher job destruction probability  $\delta$ , the lower is the effect of lagged and lead unemployment on period t marginal cost. The reason is that with higher  $\delta$ , period t hiring and thus period t hiring cost depend less on period t-1 employment since more jobs are destroyed as we move from period t-1 to period t. Similarly, the possibility to save hiring costs by moving job creation from t+1 to t is also reduced since fewer jobs survive from period t to t+1. Hence the effect of t+1 hiring costs and thus period t employment on marginal cost is reduced as well.

We now check whether the interpretation of our results offered above is consistent with results based on a wider range of x values and how robust they are. We repeat the above gridsearch for values of x between 0.2 and 0.9, with a step size of 0.05.<sup>18</sup> The results reported here are based on a steady state unemployment rate of 0.05, but the results differ only marginally if we use the "European" value of 0.1. It turns out that the critical values of  $\delta_s$  are again the same across all three policy rules. Hence, even for this wider range of x values,  $\delta_s$  seems to affect the stabilising properties of an active response to inflation per se rather than the stabilising properties of the timing of such a response.

For each value of x, figure 2 plots the critical values of  $\delta_s$  against  $\gamma$ . Each line consists of a set of critical values of  $\delta_s$  associated with a given value of x. Hence the region equal to or above a given line consists of the combinations of  $\gamma$  and  $\delta_s$  for which determinacy requires  $\phi_{\pi} < 1$ . The lowest line corresponds to x = 0.2 while the line in the upper right corner of the graph (which consists only of a single point) corresponds to x = 0.65. No critical values exist for  $x \geq 0.7$ . For each value of x, the critical value of  $\delta_s$  declines in  $\gamma$ . Furthermore, as we would expect from our comparison of the American and the European calibration, for each value of  $\gamma$  the critical value of  $\delta_s$  increases in x. For instance, for  $\gamma = 0.5$ , the critical values are 0.01 for x = 0.2, 0.025 for x = 0.25 (the value of x in Blanchard and Gali's European calibration), 0.035 for x = 0.3, 0.05 for x = 0.35 and 0.07 for x = 0.4.

<sup>&</sup>lt;sup>18</sup>It is understood that increasing x implies increasing the separation rate  $\delta$  as well.

Moreover, we again observe a strong correspondence between a determinacy requirement of  $\phi_{\pi} < 1$  and a positive long-run relationship between marginal costs and unemployment, i.e. a negative value of  $\kappa$ . If uniqueness requires  $\phi_{\pi} < 1$ , we always have  $\kappa < 0$ . At the same time,  $\kappa < 0$  does almost always imply  $\phi_{\pi} < 1$ . There are ten combinations of  $\gamma$  and x for which the value of  $\delta_s$  turning  $\kappa$  negative is not a critical value. However, in nine of these cases, the critical value  $\delta_s$  is only slightly higher than this value.

Finally, note that our above result that a determinacy requirement of  $\phi_{\pi} < 1$  is likely for Europe but does not occur for the United States is robust against using Blanchard and Gali's European and American calibration of x, respectively. For Blanchard and Gali's preferred European value of x = 0.25, plausible critical values of  $\delta_s$  exist for  $\gamma = [0.3, 1]$ , just as for our preferred value of 0.2. At the same time, no critical value of  $\delta_s$  exists for Blanchard and Gali's preferred American value of x = 0.7.

# 4.3 How to restore Determinacy under the European Calibration

We now investigate whether the determinacy issues caused by an aggressive response to inflation under the European calibration can be resolved by adding other variables to the policy rule. As in the previous section, we set  $\phi_{\pi} = [0, 3]$  and consider separately the merits of a response to the lagged interest rate, the output gap and unemployment in addition to inflation.

To allow for interest rate smoothing we replace M8 with  $\hat{i}_t = (1 - \rho_i) \phi_{\pi} E_t \pi_{t+j} + \rho_i \hat{i}_{t-1}$ , j = 0, 1 and  $\hat{i}_t = (1 - \rho_i) \phi_{\pi} \pi_{t-1} + \rho_i \hat{i}_{t-1}$ , and set  $\rho_i = [0, 0.9]$ . We find that the critical values of  $\delta_s$  are exactly those listed in table 4. This result is in line with the intuition given above as even with interest rate smoothing, if  $\phi_{\pi} > 1$ , an increase in inflation ultimately

increases the real interest rate.

When examining the stabilising properties of a response to the output gap, we consider two concepts of target output. The first follows Woodford (2003) and Gali (2001) in defining (gross) target output  $Y_t^n$  as the output level in the absence of nominal rigidities, i.e. flexible price output. This is the level of output at which final goods firms charge their desired mark-up, implying that marginal cost is at its steady state and inflation is zero if output is expected to remain at  $Y_t^n$  in the future as well. The associated unemployment rate is denoted as  $u_t^n$ . As marginal cost is affected by both lead unemployment and lead marginal cost, when deriving  $u_t^n$ , we assume that if unemployment is at its natural level in period t, it will be expected to be at its natural level in period t + 1 as well. Hence, in the above system, we replace (M7) with a policy rule featuring the output gap and add equations for actual and potential gross output as well as natural unemployment:

$$\begin{split} \widehat{i}_t &= \phi_{\pi} E_t \pi_{t+j} + \phi_y \left( \widehat{y}_t - \widehat{y}_t^n \right), \phi_{\pi}, \phi_y \geq 0, \ j = 0, 1 \\ \\ \widehat{y}_t &= y^L \widehat{a}_t^L - y_0 \widehat{u}_t - y_1 \widehat{u}_{t-1}, \ y^L, \ y_0, \ y_1 > 0 \\ \\ \widehat{y}_t^n &= y^L \widehat{a}_t^L - y_0 \widehat{u}_t^n - y_1 \widehat{u}_{t-1} \\ \\ \widehat{u}_t^n &= \frac{\kappa_F^* E_t \widehat{u}_{t+1}^n + \kappa_L^* \widehat{u}_{t-1} + -a^* \widehat{a}_t^L + w^* \widehat{w}_t^L - \lambda p_0 \widehat{a}_t^P - \lambda p_1 E_t \widehat{a}_{t+1}^P}{\kappa_0^*} \end{split}$$

The equation for  $\widehat{u}_t^n$  was derived by setting  $\widehat{mc}_t = \widehat{mc}_{t+1} = 0$  and  $\widehat{u}_{t+1} = \widehat{u}_{t+1}^n$  in the marginal cost equation. Clearly  $\widehat{u}_t^n$  depends on past values of actual unemployment as well as its own future value. The second concept of target output simply assumes that the central bank targets the steady state output level Y. Hence we merely need to replace (M7) with  $\widehat{i}_t = \phi_{\pi} E_{t+j} \pi_t + \phi_y \widehat{y}_t$ , j = 0, 1. We set  $\phi_y = [0, 1]$  for each case.

If the central bank targets output under flexible prices, it turns out that for each value of  $\gamma$ , responding to the output gap extends the determinacy region whenever  $\delta_s$  is below its respective critical value as listed in table 4 but reduces it whenever  $\delta_s$  is equal to or larger than its critical value. More precisely, if  $\delta_s$  is below its critical value and  $\phi_y = 0$ , determinacy requires  $\phi_{\pi} > 1$ . Increasing  $\phi_y$  reduces the lower bound on  $\phi_{\pi}$  to values below one. By contrast, if  $\delta_s$  is above its critical value and  $\phi_y = 0$ , determinacy requires  $\phi_{\pi} < 1$ . Increasing  $\phi_y$  reduces the upper bound on  $\phi_{\pi}$  to values below one.

Intuition for this result can be gained from the long-run effect of actual unemployment on natural unemployment. It is easy to see that  $\hat{y}_t - \hat{y}_t^n = -y_0 (\hat{u}_t - \hat{u}_t^n)$ . Hence the output gap depends positively on  $\widehat{u}_t^n$ . Solving  $\widehat{u}_t^n$  forward yields  $\widehat{u}_t^n = \sum_{i=0}^{\infty} \left(\frac{\kappa_F^*}{\kappa_0^*}\right)^i \left[\kappa_L^* \widehat{u}_{t-1} + a^* \widehat{a}_t^L - w^* \widehat{w}_t^L\right]$ . Setting  $\widehat{u}_{t+i} = \widehat{u}$  yields  $\widehat{u}^n = \frac{\kappa_L^* + a^* \frac{(1-\beta_s)(1-x)}{u(1-u)(1-(1-x)\beta_s)} - w^* \frac{(1-\beta_s^{1-\gamma})(1-x)}{u(1-u)\left(1-(1-x)\beta_s^{1-\gamma}\right)}}{\kappa_0^* - \kappa_F^*} \widehat{u}$ . If  $\frac{\partial \widehat{u}^n}{\partial \widehat{u}} < 1$ , then an increase in unemployment increases natural unemployment less than one for one. It thus lowers the output gap and tends to lower real interest rate. This should stabilise unemployment. By contrast, if  $\frac{\partial \widehat{u}^n}{\partial \widehat{u}} > 1$ , an increase in unemployment will increase  $\widehat{u}^n$  more than one for one and thus tend to increase the real interest rate. In this case responding to the output gap is actually making self-fulfilling prophecies more likely. Moreover, note that  $\frac{\partial \widehat{u}^n}{\partial \widehat{u}} > 1 \Leftrightarrow \frac{h_0' + h_L' + h_F'}{(1-u)} - \left[ a^u \left( a_1^L - a_2^L \right) - w^u \left( w_1^L - w_2^L \right) \right] < 0$ , implying that  $\kappa < 0$ . As was shown in section 4.2, this will be true if  $\delta_s$  exceeds its critical level. Hence if the central bank targets flexible price output, responding to the output gap will tend to destabilise the economy precisely when responding more than one for one to inflation tends to destabilise the economy as well.

We would expect these considerations not to apply if the central bank instead targets

the steady state output level or steady state unemployment. By definition, the steady state levels of output and unemployment are fixed and thus do not depend on past deviations of unemployment from its steady state. It indeed turns out that if the central bank targets the steady state, responding to the output gap has a strong stabilising effect. However, the higher  $\gamma$  and/ or  $\delta_s$ , the higher has to be the value of  $\phi_y$  which guarantees determinacy. Table 5 reports for each combination of  $\gamma$  and  $\delta_s$  the value of  $\phi_y$  necessary to guarantee determinacy if  $\phi_{\pi} \leq 2$ . For  $\gamma = [0, 0.4]$ ,  $\phi_{y} = 0.1$  guarantees determinacy for the full range of  $\delta_{s}$  values. For  $\gamma=0.5,\,\phi_y=0.1$  guarantees determinacy for  $\delta_s\leq0.045,$  while for  $\delta_s>0.045,$  determinacy requires  $\phi_y = 0.2$ . If the real wage does not respond to changes in an individual worker's skill level at all  $(\gamma = 1)$ ,  $\phi_y$  would have to increase up to 0.5 if  $\delta_s \ge 0.06$ . Table 6 shows that the value of  $\phi_y$  necessary to guarantee determinacy also increases in  $\phi_{\pi}$ . It reports the values of  $\phi_y$  necessary to guarantee determinacy for  $\phi_\pi \leq 3$ . For each combination of  $\gamma$  and  $\delta_s$ , the minimum value  $\phi_y$  required for determinacy is often considerably larger and never smaller than its value for  $\phi_{\pi} \leq 2$ . Targeting the steady state unemployment rate, i.e. replacing (M7)with  $\hat{i}_t = \phi_{\pi} E_{t+j} \pi_t - \phi_u \hat{u}_t$ , j = 0, 1 and  $\phi_u = [0, 1]$ , has a very similar but slightly weaker effect.<sup>19</sup>

Hence the introduction of skill decay strengthens the argument made by Blanchard and Gali (2008) saying that if there is little hiring and firing, the central bank should focus more on stabilising unemployment and less on stabilising inflation than if the labour market is very fluid. Their optimal simple rule puts a much smaller weight on inflation stabilisation under the European than under the American calibration.<sup>20</sup> In the presence of skill decay

<sup>&</sup>lt;sup>19</sup>For  $\phi_u = \phi_y = k$ , with k = [0, 1], the associated upper bound on  $\phi_{\pi}$  will frequently be lower by about 0.1-0.3 if the central bank responds to unemployment as compared to when it responds to the deviation of output from its steady state.

<sup>&</sup>lt;sup>20</sup>See Blanchard and Gali (2008), p. 30

and real-wage rigidity, a passive response to inflation or a sufficiently aggressive response to unemployment is necessary to rule out multiple equilibria, which clearly is a precondition for optimality.

# 5 Dynamics under Indeterminacy

In section 4.2, we suggested that the intuition why a value of  $\delta_s$  equal to or above the respective critical level combined with  $\phi_{\pi} > 1$  induces indeterminacy is as follows: A sunspot driven persistent decrease in demand and thus increase in unemployment will ultimately increase marginal cost and inflation since  $\kappa < 0$ . If  $\phi_{\pi} > 1$ , this will ultimately increase the real interest rate, thus validating the original increase in unemployment. In this section we confirm that this is exactly what happens by investigating the response of the model under the European calibration to a sunspot shock, with  $\gamma = 0.3$  and skill decay  $\delta_s$  being at the corresponding critical level of 0.03.

To solve the indeterminate model, we follow a solution method proposed by Lubik and Schorfheide (2003) who extend an approach by Sims (2002). Lubik and Schorfheide propose to solve linear rational expectation (RE) models by solving for the vector of expectational errors  $\tilde{\eta}_t = q_t - E_{t-1}q_t - v_t$ , where  $q_t$  is a vector of variables over which agents form expectations and  $v_t$  is a sunspot shock. If the solution to the model is not unique,  $v_t$  can trigger self-fulfilling prophecies. Lubik and Schorfheide (2003) show that any linear rational expectations model

can be cast into the following form:

$$\Gamma_0 y_t = \Gamma_1 y_{t-1} + \left[ \begin{array}{cc} \Psi & \Pi \end{array} \right] \left[ \begin{array}{c} \varepsilon_t \\ v_t \end{array} \right] + \Pi \widetilde{\eta}_t \tag{18}$$

where  $\varepsilon_t$  denotes an i.i.d. vector of structural shocks and all variables with a t and t-1 subscript are observable at time t, and all variables with a t-1 subscript are predetermined. Lubik and Schorfheide suggest to interpret the vector  $v_t$  as belief shocks that trigger reversion of forecasts of the endogenous variables between t-1 and t.<sup>21</sup> We assume that the effects of the sunspot shock  $v_t$  and the structural shock  $\varepsilon_t$  to the forecast error are orthogonal to each other. This is a standard assumption in the literature on indeterminate linear rational expectations models and allows to easily solve the model by casting M1 to M8 in the form of (18). The vectors  $y_t$ ,  $\varepsilon_t$  and  $v_t$  as well as the matrices  $\Gamma_0$ ,  $\Gamma_1$ ,  $\Psi$  and  $\Pi$  are displayed in appendix D.

We assume that the central bank responds only to inflation and set  $\phi_{\pi} = 1.5$ . We consider the effects of a -2% belief shock to consumption, i.e.  $v_0^c = -0.02$ . Figure 3 displays the deviation of unemployment from its steady state (in percentage points) and consumption (in percent). Unemployment increases by about 0.9 percentage point, while consumption declines by a bit less than 0.9% and then declines somewhat further. The increase in unemployment is very persistent: after ten years, unemployment is still about 0.8 percentage points above its steady state while after 25 years (100 quarters) it still exceeds its steady state by 0.7%.

Figure 4 shows that  $\lambda \widehat{mc}_t$  falls by 0.07% on impact and then starts increasing and turns positive in quarter 16. Since we have chosen a value of  $\delta_s$  such that  $\kappa$  is smaller than zero (see

<sup>&</sup>lt;sup>21</sup>See Lubik and Schorfheide (2003), p. 279.

Figure 1, the line for  $\gamma = 0.3$ ), we would expect the persistent increase in unemployment to ultimately turn marginal cost positive. However, as long as the history of high unemployment is short, the skill loss among job seekers has not yet sufficiently built up to dominate the hiring cost channel and thus turn marginal cost positive. To illustrate how the dynamic of the skill decline matches with sign change and dynamic of  $\lambda \widehat{mc}_t$ , note that the skill level in response to a "permanent" change in the unemployment rate in period t-1 evolves as  $\widehat{a}_t^L = -a^u \left( (1-x)^t \beta_s^t - 1 \right) \widehat{u}$ , where  $a^u$  denotes the decrease of the the skill level of the average applicant caused by a permanent increase in unemployment and is defined in proposition 1. In Figure 5, we plot  $\hat{a}_t^L$  (as defined in this equation) as a percentage of the change of  $\hat{a}_{\infty}^L$ after an infinite number of periods, i.e.  $(1-(1-x)^t \beta_s^t) \times 100$ . The curve is rather steep at the beginning but then flattens out. With an unemployment history of 15 quarters, which happens to be the case in quarter 16, the decline in  $\hat{a}_t^L$  has reached 97.8% of its total and the rate of change has decreased to about 0.5 percentage points. Thus  $\lambda \widehat{mc}_t$  turns positive after the decline in the skill level has almost reached its maximum. Note also that the dynamics of  $\lambda \widehat{mc}_t$  and  $\widehat{a}_t^L$  are similar in that the rate of increase of  $\lambda \widehat{mc}_t$  is at its highest during those first 15 quarters but then gradually declines.

Inflation declines to -0.08% on impact but turns positive in quarter four. It then keeps rising until it reaches a plateau at 0.003% in quarter 19. Inflation is pushed faster above zero because it responds not just to current but also to expected future values of marginal costs. Correspondingly, we would expect the ex ante real interest rate ultimately to increase as well. Figure 6 shows that  $(i_t - E_t \pi_{t+1})$  declines on impact but begins to increase in quarter two and begins to exceed its steady state value in quarter five and then remains persistently above it, if only by a very small amount. The persistent increase in the real interest rate validates

the initial decline in consumption and the associated increase in unemployment. Hence the response of consumption, unemployment, marginal cost, inflation and the real interest rate to the sunspot shock is just as we would expect from our discussion in section 4.2.

# 6 Conclusion

This paper adds duration-dependent skill decay during unemployment as an additional labour-market friction to the sticky price model with hiring costs and real-wage rigidity developed by Blanchard and Gali (2008) and shows the implications of this modification for determinacy. We find that, while without skill decay, an active monetary policy ensures equilibrium uniqueness, this is not true in the presence of skill decay. For a job finding probability calibrated at the OECD-European median and very moderate real-wage rigidity, there exists a critical threshold level of skill decay. If the quarterly skill decay percentage is increased to or above this level and the central bank responds only to inflation, determinacy requires a coefficient on inflation in the interest feedback rule smaller than one. This holds regardless of whether the central bank responds to current, lagged or expected future inflation. The critical skill decay percentage decreases in the degree of real-wage rigidity and increases in the job finding probability. If the job finding probability is set to a higher "American" value, no critical value exists within a reasonable range of values for  $\delta_s$ .

Apparently the switch in the determinacy requirement is related to the effect of skill decay on the long-run relationship between marginal cost and unemployment. We show this relationship to be always negative in the absence of skill decay. However, a sufficient increase in skill decay or an increase in the degree of real-wage rigidity if  $\delta_s > 0$  weakens

the relation and may even turn it positive. The respective critical skill decay percentage typically equals or is very close to the value of  $\delta_s$  turning the relationship positive. In such a world, a persistent increase in unemployment will ultimately increase inflation. If the central bank responds more than one-for-one to inflation, the real interest rate increases, which lowers demand and thus validates the increase in unemployment: Hence we have a self-fulfilling prophecy. Consistent with this intuition, under the American calibration, the long-run marginal cost-unemployment relationship never turns positive for reasonable values of  $\delta_s$  because it is much more negative than under the European calibration due to interaction of the size of labour market flows under the two calibrations with costly hiring.

The indeterminacy problem under the European calibration can be solved by adding the output gap to the policy rule if the right target level for output is used. If the central bank targets the steady state level of output, then a sufficient response to the output gap induces determinacy even if skill decay is above its respective critical level. By contrast, targeting flexible price output will increase the indeterminacy region. Adding unemployment to the policy rule is also stabilising.

Finally, we compute the response of the economy to an adverse consumption sunspot shock under the European calibration, an active monetary policy and skill decay above its respective critical level. It turns out that the path of consumption, unemployment, marginal cost, inflation and the real interest rate is in line with our intuition for why an active monetary policy induces indeterminacy under such a parameterization. Further, the response of unemployment to the sunspot shock is very persistent.

#### References

- [1] Addison, J.T./ Portugal, P. (1989), Job Displacement, relative Wage Changes and Duration of Unemployment, in: Journal of Labor Economics, Vol. 7, No. 3, pp. 281-302.
- [2] Agell, J./ Lundborg, P. (2003), Survey Evidence on Wage Rigidity and Unemployment: Sweden in the 1990s, in: Scandinavian Journal of Economics, Vol. 97, pp. 295-307.
- [3] Batini, N./ Justiniano, A./ Levine, P./ Pearlman, J. (2006), Robust Inflation-forecast-based Rules to shield against Indeterminacy, in: the Journal of Economic Dynamics and Control, Vol. 30, pp. 1491-1526.
- [4] Belke, A./ Klose, J. (2009), Does the ECB rely on a Taylor Rule? Comparing Ex-post with Real Time Data, DIW Berlin Discussion Paper 917.
- [5] Bewley, T. F. (1998), Why not cut Pay?, in: European Economic Review 42, pp. 459-490.
- [6] Bewley, T. F. (1999), Why Wages Don't Fall During a Recession, Harvard University Press.
- [7] Blanchard, O./ Gali, J. (2008), Labor Markets and Monetary Policy: A New-Keynesian Model with Unemployment, NBER Working Paper 13897, forthcoming in American Economic Journal - Macroeconomics.
- [8] Calvo, G. A. (1983), Staggered Prices in a Utility-Maximising Framework, in: Journal of Monetary Economics, pp. 983-998.
- [9] Carlstrom, C. T./ Fuerst, T. S. (2005), Investment and Interest Rate Policy: a discrete Time Analysis, in: Journal of Economic Theory, Vol. 123, pp. 4-20.

- [10] Christiano, L./ Trabandt, M./ Walentin, K. (2010), DSGE Models for Monetary Policy Analysis, NBER Working Paper 16074.
- [11] Clarida, R./ Gali, J./ Gertler, M. (1998), Monetary Policy rules in practice. Some international evidence, in: European Economic Review 42, pp. 1033-1067.
- [12] Clarida, R./ Gali, J., Gertler, M. (2000), Monetary Policy Rules and Macroeconomic Stability: Evidence and some Theory, in: The Quarterly Journal of Economics, Vol. 115, pp. 147-180.
- [13] Clausen, J.R./ Meier, C.-P. (2003), Did the Bundesbank follow a Taylor Rule?, IWP Discussion Paper No 2003/2
- [14] Danthine, J.-P./ Kurman, A. (2004), Fair Wages in a New Keynesian model of the business cycle, in: Review of Economic Dynamics 7, p. 107-142.
- [15] Duffy, J./ Xiao, W. (2008), Investment and Monetary Policy: Learning and Determinacy of Equilibrium, University of Pittsburgh, Department of Economics Working Papers 324, http://www.econ.pitt.edu/papers/John\_nkk13.pdf
- [16] Fabiani, S./ Galuscak, K./ Kwapil, C./ Lamo, A./ Rõõm, T./ Pank, E. (2010), Wage Rigidities and Labor Market Adjustment in Europe, in: Journal of the European Economic Association, Vol. 8(2-3), pp. 497–505.
- [17] Falk, A./ Fehr, E. (1999), Wage Rigidity in a Competitive Incomplete Contract Market, in: Journal of Political Economy, Vol. 107(1).

- [18] Gali, J. (2001), New Perspectives on Monetary Policy, Inflation, and the Business Cycle, Prepared for an invited session at the World Congress of the Econometric Society, Seattle, August 11-16, 2000.
- [19] Galuščák, K./ Keeney, M./ Nicolitsas, D./ Smets, F./ Strzelecki, P./ Vodopivec, M. (2010), The Determination of Wages of newly hired Employees. Survey Evidence on internal versus external Factors, ECB Working Paper No. 1153.
- [20] Gangji, A./ Plasman, R. (2007), The Matthew Effect of Unemployment: How does it affect Wages in Belgium?, DULBA Working paper No. 07-19.RS.
- [21] Gertler, M./ Trigari, A. (2009), Unemployment Fluctuations with Staggered Nash Wage Bargaining, in: Journal of Political Economy, Vol. 117(1).
- [22] Gorter, J./ Jacobs, J./ de Haan, J. (2008), Taylor Rules for the ECB using Expectations Data, in: Scandinavian Journal of Economics 110(3), pp. 473-488.
- [23] Gregg, P./ Tominey, E. (2005), The Wage Scar from male youth Unemployment, in: Labour Economics, Vol. 12, pp. 487-509.
- [24] Gregory, M./ Jukes, R. (2001), Unemployment and Subsequent Earnings: Estimating Scarring among British Men 1984-94, in: The Economic Journal, Vol. 111, No. 475, pp. F607-F625.
- [25] Hall, R. E. (2005), Employment Fluctuations with Equilibrium Wage Stickiness, in: The American Economic Review, Vol. 95(1).

- [26] Hobijn, B./ Sahin, A. (2009), Job-finding and Separation Rates in the OECD, in: Economic Letters 104, pp. 107-111.
- [27] Kurozumi, T./ Van Zandweghe (2008a), Investment, Interest Rate Policy, and Equilibrium Stability, in: Journal of Economic Dynamics and Control 32.
- [28] Kurozumi, T./ Van Zandweghe (2008b), Labor Market Search and Interest Rate Policy, Federal Reserve Bank of Kansas City Working Paper 08-03.
- [29] Layard, R./ Nickell, S./ Jackman, R. (1991), Unemployment. Macroeconomic Performance and the Labour Market, Oxford University Press.
- [30] Levin, A./ Wieland, V./ Williams, J. C. (2003), The Performance of Forecast-based Monetary Policy Rules Under Model Uncertainty, in: The American Economic Review, Vol. 93(3), pp. 622-645.
- [31] Llosa, L.-G./ Tuesta, V. (2009), Learning about Monetary Policy Rules when the Cost Channel Matters, forthcoming in: Journal of Economic Dynamics and Control.
- [32] Lubik, T.A./ Schorfheide, F. (2003), Computing sunspot equilibria in linear rational expectations models, in: Journal of Economic Dynamics & Control 28, pp. 273 285.
- [33] Machin, S./ Manning, A. (1999), The causes and consequences of long-term unemployment in Europe, in: Handbook of Labor Economics, vol. 3, Part C, pp. 3085-3139, Elsevier.
- [34] Mortensen, D. T./ Pissarides, C. A. (1994), Job Creation and Job Destruction in the Theory of Unemployment, in: Review of Economic Studies, Vol. 61(3), pp. 397-415.

- [35] Nickell, S./ Jones, P./ Quintini, G. (2002), A Picture of Job Insecurity Facing British Men, in: The Economic Journal, Vol. 112, No. 476, pp. 1-27.
- [36] Orphanides, A. (2001), Monetary Policy Rules based on Real Time Data, in: The American Economic Review, Vol. 91, No. 4, pp. 964-985.
- [37] Peersman, G./ Smets, F. (1999), Uncertainty and the Taylor rule in a simple Model of the Euro-area Economy, in Proceedings, Federal Reserve Bank of San Francisco.
- [38] Phelps, E. S. (1972), Inflation Policy and Unemployment Theory. The Cost-Benefit Approach to Monetary Planning, Norton and Company.
- [39] Pichelmann, K./ Riedel, M. (1993), Unemployment Duration and the relative Change in individual Earnings: Evidence from Austrian Panel Data, Research Memorandum No. 317.
- [40] Pissarides, C. A. (1992), Loss of Skill During Unemployment and the Persistence of Employment Shocks, in: The Quarterly Journal of Economics, Vol. 107, No. 4, pp. 1371-1391.
- [41] Pissarides, C. A. (2009), The Unemployment Volatility Puzzle: Is Wage Stickiness the Answer?, in: Econometrica, Vol. 77, pp. 1339-1369.
- [42] Rannenberg, A. (2009), The Taylor Principle and (In-) Determinacy in a New Keynesian Model with hiring Frictions and Skill Loss, CDMA Working Paper 0909.
- [43] Ravenna, F., Walsh, C. E. (2006), Optimal monetary Policy with the Cost Channel, in:

  Journal of Monetary Economics Vol. 53, pp. 199–216.

- [44] Sauer, S./ Sturm, J.-E. (2007), Using Taylor Rules to understand ECB Monetary Policy, in: German Economic Review, Vol. 8(3).
- [45] Shimer, R. (2005), The Cyclical Behavior of Equilibrium Unemployment and Vacancies, in: The American Economic Review, Vol. 95(1).
- [46] Smant, D. J. C. (2002), Has the European Central Bank followed a Bundesbank policy?
  Evidence from the early Years, in: Kredit und Kapital 35, p. 327-343.
- [47] Statistisches Bundesamt Wiesbaden (2006), Volkswirtschaftliche Gesamtrechnungen. Inlandsproduktsberechnung. Revidierte saisonbereinigte Vierteljahresergebnisse nach Census X-12-ARIMA und BV4.1, 1970-1991.
- [48] Sims, C. (2002), Solving linear rational Expectations Models, in: Computational Economics, Vol. 20 (1-2), pp. 1-20.
- [49] Surico, P. (2008), The Cost Channel of Monetary Policy and Indeterminacy, in: Macro-economic Dynamics, 12, p 724-735.
- [50] Taylor, J. B. (1993), Discretion versus Policy Rules in Practice, in: Carnegie-Rochester Series on Public Policy Vol. 39, pp. 195-214.
- [51] Van den Berg, G. J./ Ours, J.C. (1994a), Eyeball tests for State Dependence and unobserved Heterogeneity in aggregate Unemployment Duration Data, in: Research Memoranda, No. 00009, VU University Amsterdam, Faculty of Economics, Business Administration and Econometrics.

- [52] Van den Berg, G. J./ Ours, J.C. (1994b), Unemployment Dynamics and Duration Dependence in France, the Netherlands and the United Kingdom, in: Economic Journal, vol. 104, issue 423, pages 432-43.
- [53] Van den Berg, G.J./ Ours, J.C. (1996), Unemployment Dynamics and Duration Dependence, in: Journal of Labor Economics, vol. 14, issue 1, pages 100-125.
- [54] Woodford, M. (2003), Interest and Prices. Foundations of a Theory of Monetary Policy.
  Princeton University Press.

#### A Steady State Values and reduced Form Coefficients

As was mentioned in the text, we start by assuming values for u and x. This allows to write the steady state values of  $\delta$ ,  $s^i$ ,  $A^L$ ,  $A^A$ , W and  $W^L$ 

$$\delta = \frac{ux}{(1-u)(1-x)}, \ s^i = x(1-x)^i, \quad A^L = \sum_{i=0}^{\infty} s^i \beta_s^i = \frac{x}{1-(1-x)\beta_s}, \ W = \Theta' \sum_{i=0}^{\infty} s^i \beta_s^{i(1-\gamma)} = \Theta' W^L$$

$$W^L = \sum_{i=0}^{\infty} s^i \beta_s^{i(1-\gamma)} = \frac{x}{1-(1-x)\beta_s^{1-\gamma}}, \ A^A = s^N A^L + \left(1-s_t^N\right) = \delta A^L + 1 - \delta$$

We can now back out  $\Theta$  by first noting that in the steady state, we can write (10) as

$$A^{L}\left[\frac{1}{M}-g\left(1-\beta\left(1-\delta\right)\right)\right]+\beta\left(1-\delta\right)\left[\frac{1-A^{L}}{M}\right]=\Theta'\left[\beta\left(1-\delta\right)+\frac{W}{\Theta'}\left(1-\beta\left(1-\delta\right)\right)\right]$$

Using  $W^L = W/\Theta'$ , we have

$$\Theta' = \frac{A^{L} 1 \left[ 1/M - g \left( 1 - (1 - \delta) \beta \right) \right] + \frac{(1 - \delta)\beta}{M} \left( 1 - A^{L} \right)}{\left( 1 - \delta \right) \beta + \frac{x}{1 - (1 - x)\beta_{s}^{1 - \gamma}} \left( 1 - (1 - \delta) \beta \right)}$$

#### B Proof of Proposition 1

If  $a^u = \sum_{i=1}^{\infty} a_i^u$  and  $w^u = \sum_{i=1}^{\infty} w_i^u$ , we have  $a^u = \frac{1-x}{u(1-u)} \frac{1-\beta_s}{1-(1-x)\beta_s}$ ,  $w^u = \frac{1-x}{u(1-u)} \frac{1-\beta_s^{1-\gamma}}{1-(1-x)\beta_s^{1-\gamma}}$ . Then  $a^u > w^u$  if and only if  $\frac{1}{\beta_s} > 1$ , which will be true only if  $\gamma > 0$  and  $\beta_s < 1$ . Furthermore,  $\frac{\partial a^u}{\partial \delta_s} = \frac{1-x}{u(1-u)} \frac{x}{(1-(1-x)\beta_s)^2} > 0$  and  $\frac{\partial w^u}{\partial \delta_s} = \frac{1-x}{u(1-u)} \left(1-\gamma\right) \frac{x\beta_s^{-\gamma}}{\left(1-(1-x)\beta_s^{1-\gamma}\right)^2} > 0$ .  $\frac{\partial a^u}{\partial \delta_s} > \frac{\partial w^u}{\partial \delta_s}$  if  $\frac{1}{(1-(1-x)\beta_s)^2} > (1-\gamma) \frac{\beta_s^{-\gamma}}{\left(1-(1-x)\beta_s^{1-\gamma}\right)^2}$ . This will be true if  $\beta_s$  is close to 1 and  $\gamma > 0$ . Finally,  $\frac{\partial w^u}{\partial \gamma} = \frac{1-x}{u(1-u)} \ln\left(\beta_s^{1-\gamma}\right) \beta_s^{1-\gamma} \frac{x}{(1-(1-x)\beta_s)^2}$ .  $\ln\left(\beta_s^{1-\gamma}\right) < 0$  if and only if  $\beta_s^{1-\gamma} < 0$ . Hence  $\frac{\partial w^u}{\partial \gamma} < 0$  if and only if  $\beta_s < 1$  and  $\gamma < 1$ .

### C Proof of Propositions 2

First, in (14), (15) and (16) we set  $\widehat{mc}_{t+1} = \widehat{mc}_t = \widehat{mc}$ ,  $\widehat{u}_{t+1} = \widehat{u}_t = \widehat{u}_{t-1} = \widehat{u}$ ,  $\widehat{a}_t^L = \widehat{a}_{t-1}^L = \widehat{a}^L$  and  $\widehat{w}_t^L = \widehat{w}_{t-1}^L = \widehat{w}^L$  and combine the resulting expressions, which yields

$$\lambda \widehat{mc} = -\frac{\frac{\alpha M B' x^{\alpha}}{(1-u)} \left[ (1-u-x) (1-\beta) + ux \right]}{+ (1-x) \left[ 1-\beta (1-\delta) \right] \left[ \frac{-(1-\beta_{s})(1-Bx^{\alpha}M)}{(1-(1-x)\beta_{s})} + \frac{(1-\beta_{s}^{1-\gamma}) \frac{WM}{A^{L}}}{(1-(1-x)\beta_{s}^{1-\gamma})} \right]}{u (1+h_{c}) (1-u)} \lambda \widehat{u}$$

$$= -\kappa \widehat{u}$$

$$\left[ \frac{\frac{\alpha M B' x^{\alpha}}{(1-u)} \left[ (1-u-x) (1-\beta) + ux \right] + \left[ (1-x) \left[ 1-\beta (1-\delta) \right] \left[ \frac{-(1-\beta_{s})(1-B'x^{\alpha}M)}{(1-(1-x)\beta_{s})} + \frac{(1-\beta_{s}^{1-\gamma})WM}{A^{L}(1-(1-x)\beta_{s}^{1-\gamma})} \right]} \right]}{u (1+h_{c}) (1-u)} \lambda \widehat{u}$$

Note that for  $\beta_s = 1$ , we have  $\kappa > 0$  since  $\delta \le 1$  implies  $1 \ge u + x$ .

We will now show that  $\frac{\partial \kappa}{\partial \delta_s} < 0$  if  $\beta_s$  is close to 1 (or  $\delta_s$  close to zero). A more general proof seems impossible. We have

$$\frac{\partial \kappa}{\partial \delta_{s}} = \frac{\frac{\partial h_{c}}{\partial \beta_{s}} \kappa}{1 + h_{c}}$$

$$-\frac{\lambda (1 - x)}{u (1 - u)} \begin{bmatrix} \frac{(1 - B'x^{\alpha} M)[(1 - (1 - x)\beta_{s}) - (1 - \beta_{s})(1 - x)]}{(1 - (1 - x)\beta_{s})^{2}} + M \\ [-\beta_{s}^{-\gamma} (1 - \gamma) W + (1 - \beta_{s}^{1 - \gamma}) \frac{\partial W}{\partial \beta_{s}}] \\ A^{L} (1 - (1 - x) \beta_{s}^{1 - \gamma}) \\ -(1 - \beta_{s}^{1 - \gamma}) W \begin{bmatrix} \frac{\partial A^{L}}{\partial \beta_{s}} (1 - (1 - x) \beta_{s}^{1 - \gamma}) \\ -A^{L} (1 - x) (1 - \gamma) \beta_{s}^{-\gamma} \end{bmatrix} \end{bmatrix}$$

It is easily shown that  $\frac{\partial h_c}{\partial \beta_s} = -\beta \left(1 - \delta\right) \frac{\partial A^L}{\partial \beta_s} \frac{1}{(A^L)^2} < 0$ . For  $\kappa > 0$ , this implies that  $\frac{\partial h_c}{\partial \beta_s} \kappa < 0$ . Furthermore, the range of values of  $\beta_s$  we are interested in here is the one for which  $\kappa$  is positive, or "just" negative. Hence  $\frac{\partial h_c}{\partial \beta_s} \kappa (1 + h_c) \over (1 + h_c)^2} < 0$ . Setting  $\beta_s = 1$  yields  $W = \Theta' = \frac{1}{M} - g \left[1 - \beta \left(1 - \delta\right)\right], \left(1 - \beta_s^{1-\gamma}\right) = 0$  and  $\left(1 - \left(1 - x\right)\beta_s^{1-\gamma}\right) = x$ , implying that for  $\frac{\partial \kappa}{\partial \delta_s} < 0$ , we must have

$$\gamma > \frac{B'x^{\alpha}M\beta(1-\delta)}{1 - B'x^{\alpha}M(1-\beta(1-\delta))}$$

This is easily fulfilled under the calibrations considered in this paper.<sup>22</sup>

To derive the effect of  $\gamma$  on  $\kappa$  let us rewrite  $\kappa$  as

$$\kappa = \frac{\left[\frac{\frac{\alpha MB'x^{\alpha}}{(1-u)}[(1-u-x)(1-\beta)+ux]}{(1-u)} + \left[\frac{\left[1-\beta\left(1-\delta\right)\right]\left[-a^{u}\left(1-B'x^{\alpha}M\right)+w^{u}\frac{WM}{A^{L}}\right]\right]}{(1+h_{c})}\lambda\right]}{\lambda}$$

Note that in this expression, only the  $w^nW$  term depends on  $\gamma$ . Let  $f(\gamma) = w^nW$ . Then  $\frac{\partial \kappa}{\partial \gamma} < 0$  if and only if  $f'(\gamma) < 0$ . It will be convenient to take the log of  $f(\gamma)$  before taking the derivative with respect to  $\gamma$ , which yields

$$\frac{f'(\gamma)}{f(\gamma)} = \frac{\frac{\partial w^n}{\partial \gamma}}{w^n} + \frac{\frac{\partial W}{\partial \gamma}}{W}$$

Using proposition 1 yields  $\frac{\frac{\partial w^u}{\partial \gamma}}{w^u} = \frac{\ln\left(\beta_s^{1-\gamma}\right)\beta_s^{1-\gamma}x}{\left(1-\beta_s^{1-\gamma}\right)\left(1-(1-x)\beta_s\right)}$ . This is always negative if  $\gamma < 1$  and

<sup>&</sup>lt;sup>22</sup>One might wonder why the condition in the proposition does not simply say  $\gamma > 0$ . Note first that this is merely a sufficient, not a necessary and sufficient condition. The necessary and sufficient value of  $\gamma$  would be lower. Furthermore, it can obtained from (10) that even if there is no real-wage rigidity and thus  $W_t$  would move by the same percentage as  $A_t^L$  the effects of a decline or increase in the average skill level would not be neutral. This is because the t+1 flow profit associated with hiring in t  $mc_{t+1}A_{t+1}^P - W_{t+1}^0$  does not depend on the skill level of the average applicant. Thus a permanent decline in  $A_t^L$  affect  $mc_t$  in some way even if there is no real-wage rigidity. The resulting effect can be obtained from (17) by setting  $\gamma = 0$  in the squared bracket:  $\left(\left(a_1^L - a_2^L\right) - \left(w_1^L - w_2^L\right)\right) \frac{(1-x)}{u} \frac{(1-\beta_s)}{(1-(1-x)\beta_s)}$ .

 $\beta_s < 1, \text{ but would be zero for } \gamma = 1 \text{ or } \beta_s = 1. \text{ Since } W = \Theta' W^L = \frac{xA^L 1[1/M - g(1 - (1 - \delta)\beta)] + x\frac{(1 - \delta)\beta}{M} \left(1 - A^L\right)}{\left(1 - (1 - x)\beta_s^{1 - \gamma}\right)(1 - \delta)\beta + x(1 - (1 - \delta)\beta)},$  we have  $\frac{\partial W}{\partial \gamma} = -\frac{(1 - x)\ln\left(\beta_s^{1 - \gamma}\right)\beta_s^{1 - \gamma}}{\left(1 - (1 - x)\beta_s^{1 - \gamma}\right)(1 - \delta)\beta + x(1 - (1 - \delta)\beta)}.$  This is always positive if  $\gamma < 1$  and  $\beta_s < 1$ . Hence we note that  $\gamma < 1$  and  $\beta_s < 1$  is a necessary condition for  $f'(\gamma) < 0$  and thus  $\frac{\partial \kappa}{\partial \gamma} < 0$ , though not sufficient. Plugging  $\frac{\partial w^n}{\partial \gamma}$  and  $\frac{\partial W}{\partial \gamma}$  into  $\frac{f'(\gamma)}{f(\gamma)} < 0$  yields

$$\ln\left(\beta_{s}^{1-\gamma}\right)\beta_{s}^{1-\gamma}\left[\frac{x}{\left(1-\beta_{s}^{1-\gamma}\right)\left(1-\left(1-x\right)\beta_{s}^{1-\gamma}\right)}-\frac{1-x}{\left(1-\left(1-x\right)\beta_{s}^{1-\gamma}\right)\left(1-\delta\right)\beta+x\left(1-\left(1-\delta\right)\beta\right)}\right]<0$$

For  $\gamma < 1$  and  $\beta_s < 1$ , this implies that  $f'(\gamma) < 0$  if and only if

$$x(1-\delta)\beta + \frac{x(1-(1-\delta)\beta)}{(1-(1-x)\beta_s^{1-\gamma})} > (1-x)(1-\beta_s^{1-\gamma})$$

This condition is easily met for the calibrations used in this paper.

## D Model Equations in the Form required by Sims' (2000)

#### Code

We first use the interest feedback rule to substitute  $\hat{i}_t$  out of the Euler equation. We can then write the system in the form

$$\Gamma_0 y_t = \Gamma_1 y_{t-1} + \left[ egin{array}{cc} \Psi & \Pi \end{array} 
ight] \left[ egin{array}{c} arepsilon_t \ v_t \end{array} 
ight] + \Pi \widetilde{\eta}_t$$

with  $y_t = \begin{bmatrix} x_t^{\pi} & x_t^u & x_t^{mc} & x_t^n & x_t^c & \widehat{a}_t^P & \pi_t & \widehat{u}_t & \widehat{mc}_t' & \widehat{u}_t^n & \widehat{c}_t & \widehat{a}_t^L & \widehat{u}_t & \widehat{i}_t \end{bmatrix}'$ ,  $\varepsilon_t = e_t$ ,  $v_t = \begin{bmatrix} e_t & v_t^{\pi} & v_t^u & v_t^{mc} & v_t^n & v_t^c \end{bmatrix}'$ , with  $x_t^q = E_t q_{t+1}$ , the  $v_t^q$  denoting the belief shock associated with the forecast of the t+1 value of variable q and  $\widehat{mc}_t' = \lambda mc_t$ . Furthermore,  $\Gamma_0 = \begin{bmatrix} \Gamma_0^1 & \Gamma_0^2 \end{bmatrix}$  and

	,														`	
	0	) (	)	0	0	0	0	0	0	0	0	0	0	0	0	١
	0	) (	)	0	0	0	0	0	$\kappa_{L1}^*$	0	0	0	0	0	0	
	0	) (	)	0	0	0	0	0	$\frac{-(1-x)(1-\beta_s)}{u(1-u)}$	0	0	0	$(1-x)\beta_s$	0	0	
	0	) (	)	0	0	0	0	0	$\frac{-(1-x)\left(1-\beta_s^{1-\gamma}\right)}{u(1-u)}$	0	0	0	0	$(1-x)\beta_s^{1-\gamma}$	0	
	0	) (	)	0	0	0	0	0	$-c_{1}^{*}$	0	0	0	0	0	0	
	O	) (	)	0	0	0	0	0	0	0	0	0	0	0	$-\rho$	
$\Gamma_1 =$	0	) (	)	0	0	0	$\rho_a$	0	0	0	0	0	0	0	0	
1	0	) (	)	0	0	0	0	0	0	0	0	0	0	0	0	
	0	) (	)	0	0	0	0	0	$-\kappa_{L1}^*$	0	0	0	0	0	0	
	1	. (	)	0	0	0	0	0	0	0	0	0	0	0	0	
	0		1	0	0	0	0	0	0	0	0	0	0	0	0	
	0	) (	)	1	0	0	0	0	0	0	0	0	0	0	0	
	0	) (	)	0	1	0	0	0	0	0	0	0	0	0	0	
	0	) (	)	0	0	1	0	0	0	0	0	0	0	0	0	

## **E** Derivation of the Laws of Motion of $\widehat{a}_t^L$ and $\widehat{w}_t^L$

A log linear approximation to the skill level  $A_t^L$  is given by

$$\widehat{a}_t^L = \frac{\sum_{i=0}^{\infty} ds_t^i \beta_s^i}{A^L} \tag{19}$$

The shares of the various groups of the unemployed are given by

$$s_t^i = \frac{\delta N_{t-1-i} \prod_{j=1}^{i} (1 - x_{t-j})}{U_t}$$

This can be log-linearised as

$$ds_t^i = s^i \left[ \widehat{n}_{t-1-i} - \widehat{U}_t + \sum_{j=1}^i \frac{-x}{1-x} \widehat{x}_{t-j} \right]$$

Log linear approximations to  $x_t$  and  $U_t$  are given by  $\widehat{x}_{t-j} = \frac{\widehat{n}_{t-j} - (1-\delta)(1-x)\widehat{n}_{t-1-j}}{\delta}$  and  $\widehat{U}_t = 0$ 

 $-\frac{(1-\delta)x}{\delta}\widehat{n}_t$ . Substituting these yields

$$\begin{split} ds_{t}^{i} &= s^{i} \left[ \widehat{n}_{t-1-i} + \frac{1-\delta}{\delta} x \widehat{n}_{t-1} - \sum_{j=1}^{i} \frac{-x}{1-x} \frac{\widehat{n}_{t-j} - (1-\delta) (1-x) \widehat{n}_{t-1-j}}{\delta} \right] \\ &= s^{i} \left[ \widehat{n}_{t-1-i} + \frac{1-\delta}{\delta} x \widehat{n}_{t-1} - \frac{x}{1-x} \left[ \sum_{j=1}^{i} \frac{\widehat{n}_{t-j}}{\delta} - \frac{(1-\delta) (1-x)}{\delta} \sum_{j=1}^{i} \frac{\widehat{n}_{t-j-1}}{\delta} \right] \right] \\ &= s^{i} \left[ \widehat{n}_{t-1-i} + \frac{1-\delta}{\delta} x \widehat{n}_{t-1} - \frac{x}{1-x} \left[ \sum_{j=1}^{i} \frac{\widehat{n}_{t-j}}{\delta} - \frac{(1-\delta)(1-x)}{\delta} \sum_{j=2}^{i} \frac{\widehat{n}_{t-j}}{\delta} - \frac{(1-\delta)(1-x)}{\delta} \widehat{n}_{t-j-1} \right] \right] \\ &= s^{i} \left[ \widehat{n}_{t-1-i} \left[ 1 + \frac{x(1-\delta)}{\delta} \right] + \frac{1-\delta}{\delta} x \widehat{n}_{t-1} - \frac{x}{1-x} \frac{\widehat{n}_{t-1}}{\delta} - \frac{(1-\delta)(1-x)}{\delta} \right] - \frac{x}{1-x} \left( \frac{1}{\delta} - \frac{(1-\delta)(1-x)}{\delta} \right) \widehat{n}_{t-1} - \frac{x}{1-x} \left( \frac{1}{\delta} - \frac{(1-\delta)(1-x)}{\delta} \right) \sum_{j=2}^{i} \frac{\widehat{n}_{t-j}}{\delta} \\ &= s^{i} \left[ \widehat{n}_{t-1-i} \left[ 1 + \frac{x(1-\delta)}{\delta} \right] - \frac{x}{1-x} \left( \frac{1}{\delta} - \frac{(1-\delta)(1-x)}{\delta} \right) \widehat{n}_{t-1} - \frac{x}{1-x} \left( \frac{1}{\delta} - \frac{(1-\delta)(1-x)}{\delta} \right) \sum_{j=2}^{i} \frac{\widehat{n}_{t-j}}{\delta} \right] \\ &= s^{i} \left[ \widehat{n}_{t-1-i} \left[ 1 + \frac{x(1-\delta)}{\delta} \right] - \left( \frac{x^{2}}{\delta (1-x)} + x \right) \sum_{j=1}^{i} \frac{\widehat{n}_{t-j}}{\delta} \right] \end{split}$$

We now use  $\delta = \frac{ux}{(1-x)(1-u)}$  and  $(1-\delta) = \frac{1-u-x}{(1-x)(1-u)}$  to eliminate  $\delta$  in the  $1 + \frac{(1-\delta)x}{\delta}$  and  $\frac{x^2}{\delta(1-x)} + x$ 

terms. This yields

$$1 + x \frac{(1 - \delta)}{\delta} = 1 + x \frac{(1 - u - x)}{(1 - x)(1 - u)} \frac{(1 - x)(1 - u)}{ux} = 1 + \frac{1 - u - x}{u} = \frac{1 - x}{u}$$
$$\frac{x^2}{\delta(1 - x)} + x = \frac{x^2}{\frac{ux}{(1 - x)(1 - u)}(1 - x)} + x = \frac{x}{u}(1 - u) + x = \frac{x}{u}$$

Hence we can write

$$ds_t^i = s^i \left[ -\frac{x}{u} \sum_{i=1}^i \widehat{n}_{t-j} + \frac{1-x}{u} \widehat{n}_{t-1-i} \right]$$
 (20)

Substituting this into (19) yields

$$\begin{split} \widehat{a}_{t}^{L} &= \frac{\sum\limits_{i=0}^{\infty} \beta_{s}^{i} s^{i} \left[ -\frac{x}{u} \sum\limits_{j=1}^{i} \widehat{n}_{t-j} + \frac{1-x}{u} \widehat{n}_{t-1-i} \right]}{A^{L}} \\ &= \frac{1}{A^{L}} \left[ \frac{1-x}{u} \sum\limits_{i=0}^{\infty} \beta_{s}^{i} s^{i} \widehat{n}_{t-1-i} - \frac{x}{u} \sum\limits_{i=0}^{\infty} \sum\limits_{j=1}^{i} \beta_{s}^{i} s^{i} \widehat{n}_{t-j} \right] \\ &= \frac{1}{A^{L}} \left[ \frac{1-x}{u} \sum\limits_{i=0}^{\infty} \beta_{s}^{i} s^{i} \widehat{n}_{t-1-i} - \frac{x}{u} \sum\limits_{q=1}^{\infty} \beta_{s}^{q} s^{q} \left( \widehat{n}_{t-1} + \widehat{n}_{t-2} + \widehat{n}_{t-3} ... + \widehat{n}_{t-q} \right) \right] \\ &= \frac{1}{A^{L}} \left[ \frac{1-x}{u} \sum\limits_{i=0}^{\infty} \beta_{s}^{i} s^{i} \widehat{n}_{t-1-i} - \frac{x}{u} \sum\limits_{q=1}^{\infty} \beta_{s}^{q} s^{q} \left( \widehat{n}_{t-1} + \widehat{n}_{t-2} + \widehat{n}_{t-3} ... + \widehat{n}_{t-q} \right) \right] \\ &= \frac{1}{A^{L}} \left[ \frac{1-x}{u} \sum\limits_{i=0}^{\infty} \beta_{s}^{i} s^{i} \widehat{n}_{t-1-i} - \frac{x}{u} \sum\limits_{i=0}^{\infty} \beta_{s}^{i} s^{i} \widehat{n}_{t-1-i} \right] \\ &= \frac{1}{A^{L}} \left[ \frac{1-x}{u} \left[ \beta_{s}^{1} s^{1} \widehat{n}_{t-1} + \beta_{s}^{2} s^{2} \left( \widehat{n}_{t-1} + \widehat{n}_{t-2} \right) + \beta_{s}^{3} s^{3} \left( \widehat{n}_{t-1} + \widehat{n}_{t-2} + \widehat{n}_{t-3} \right) ... \right] \right] \\ &= \frac{1}{A^{L}} \left[ \frac{1-x}{u} \left[ \left( \sum\limits_{q=1}^{\infty} \beta_{s}^{q} s^{q} \right) \widehat{n}_{t-1} + \left( \sum\limits_{q=2}^{\infty} \beta_{s}^{q} s^{q} \right) \widehat{n}_{t-4} ... \right] \right] \\ &= \frac{1}{A^{L}} \left[ \frac{1-x}{u} \left[ s^{0} \widehat{n}_{t-1} + \beta_{s}^{1} s^{1} \widehat{n}_{t-2} + \beta_{s}^{2} s^{2} \widehat{n}_{t-3} + \beta_{s}^{3} s^{3} \widehat{n}_{t-4} ... \right] \right] \\ &= \frac{1}{A^{L}} \left[ \frac{1-x}{u} \left[ \sum\limits_{q=3}^{\infty} \beta_{s}^{q} s^{q} \right) \widehat{n}_{t-1} + \left[ \sum\limits_{q=2}^{\infty} \beta_{s}^{q} s^{q} \right) \widehat{n}_{t-2} \\ &+ \left( \sum\limits_{q=3}^{\infty} \beta_{s}^{q} s^{q} \right) \widehat{n}_{t-1} + \left[ s^{1} \frac{1-x}{u} - \frac{x}{u} \left( \sum\limits_{q=2}^{\infty} \beta_{s}^{q} s^{q} \right) \right] \widehat{n}_{t-4} ... \right] \\ &= \frac{1}{A^{L}} \left[ \left[ \beta_{s}^{1-1} s^{i-1} \frac{1-x}{u} - \frac{x}{u} \left( \sum\limits_{q=3}^{\infty} \beta_{s}^{q} s^{q} \right) \widehat{n}_{t-3} + \left[ s^{3} \frac{1-x}{u} - \frac{x}{u} \left( \sum\limits_{q=2}^{\infty} \beta_{s}^{q} s^{q} \right) \right] \widehat{n}_{t-4} ... \right] \\ &= \frac{1}{A^{L}} \sum \left[ \left[ \beta_{s}^{i-1} s^{i-1} \frac{1-x}{u} - \frac{x}{u} \left( \sum\limits_{q=3}^{\infty} \beta_{s}^{q} s^{q} \right) \right] \widehat{n}_{t-3} + \left[ s^{3} \frac{1-x}{u} - \frac{x}{u} \left( \sum\limits_{q=3}^{\infty} \beta_{s}^{q} s^{q} \right) \right] \widehat{n}_{t-4} ... \right] \\ &= \frac{1}{A^{L}} \sum \left[ \left[ \beta_{s}^{i-1} s^{i-1} \frac{1-x}{u} - \frac{x}{u} \left( \sum\limits_{q=3}^{\infty} \beta_{s}^{q} s^{q} \right) \right] \widehat{n}_{t-3} + \left[ s^{3} \frac{1-x}{u} - \frac{x}{u} \left( \sum\limits_{q=3}^{\infty} \beta_{s}^{q} s^{q} \right) \right] \widehat{n}_$$

Using  $A^L = \sum_{i=0}^{\infty} s^i \beta_s^i = \frac{x}{1-(1-x)\beta_s}$  and  $s^i = x (1-x)^i$  we can write  $\left(\sum_{q=i}^{\infty} \beta_s^q s^q\right) = x \sum_{q=i}^{\infty} \beta_s^q (1-x)^q = \beta_s^i (1-x)^i x \sum_{q=0}^{\infty} \beta_s^q (1-x)^q = \beta_s^i (1-x)^i A^L$  and thus arrive at

$$\widehat{a}_{t}^{L} = \frac{x}{u} \sum_{i=1}^{\infty} \left[ \left[ \frac{\beta_{s}^{i-1} (1-x)^{i}}{A^{L}} - \beta_{s}^{i} (1-x)^{i} \right] \widehat{n}_{t-i} \right]$$

Using  $A^L = \frac{x}{1 - (1 - x)\beta_s}$ , this can be rewritten as

$$\widehat{a}_{t}^{L} = \sum_{i=1}^{\infty} \frac{1}{u} (1-x)^{i} \left(\beta_{s}^{i-1} - \beta_{s}^{i}\right) \widehat{n}_{t-i}$$

$$= \sum_{i=1}^{\infty} a_{i}^{n} \widehat{n}_{t-i}, \ a_{i}^{n} = \frac{1}{u} (1-x)^{i} \left(\beta_{s}^{i-1} - \beta_{s}^{i}\right)$$

or, if we substitute  $\widehat{u}_t = -\frac{\widehat{n}_t}{1-u}$ , as

$$\widehat{a}_{t}^{L} = -\sum_{i=1}^{\infty} a_{i}^{u} \widehat{n}_{t-i}, \ a_{i}^{u} = \frac{1}{u(1-u)} (1-x)^{i} \left(\beta_{s}^{i-1} - \beta_{s}^{i}\right)$$

To express the component of the real wage depending on the skill of the worker as a function of past employment rates, we follow an analogous process. A log linear approximation to  $W_t^L$  is given by

$$\widehat{w}_t^L = \frac{\sum\limits_{i=0}^{\infty} ds_t^i \beta_s^{i(1-\gamma)}}{W^L}$$

Note that the only difference to (19) is that  $\beta_s$  and  $A^L$  are replaced by  $\beta_s^{(1-\gamma)}$  and  $W^L$ , respectively. Substituting (20) and going through exactly the same process as before thus

yields

$$\widehat{w}_{t}^{L} = \sum_{i=1}^{\infty} w_{i}^{n} \widehat{n}_{t-i}, \ w_{i}^{n} = \frac{1}{u} (1-x)^{i} \left( \beta_{s}^{(1-\gamma)(i-1)} - \beta_{s}^{(1-\gamma)i} \right)$$

$$= -\sum_{i=1}^{\infty} w_{i}^{u} \widehat{n}_{t-i}, \ w_{i}^{u} = \frac{1}{u (1-u)} (1-x)^{i} \left( \beta_{s}^{(1-\gamma)(i-1)} - \beta_{s}^{(1-\gamma)i} \right)$$

We now turn to express  $\hat{a}_t^L$  and  $\hat{w}_t^L$  as a function of their t-1 values and past employment.

For  $\widehat{a}_t^L$  we have

$$\widehat{a}_{t}^{L} = \frac{1}{u} (1-x) (1-\beta_{s}) \widehat{n}_{t-1} + \frac{1}{u} \sum_{i=2}^{\infty} (1-x)^{i} (\beta_{s}^{i-1} - \beta_{s}^{i}) \widehat{n}_{t-i}$$

$$= \frac{1}{u} (1-x) (1-\beta_{s}) \widehat{n}_{t-1} + \frac{1}{u} \sum_{i=1}^{\infty} (1-x)^{i+1} (\beta_{s}^{i} - \beta_{s}^{i+1}) \widehat{n}_{t-i}$$

$$= \frac{1}{u} (1-x) (1-\beta_{s}) \widehat{n}_{t-1} + \beta_{s} (1-x) \frac{1}{u} \sum_{i=1}^{\infty} (1-x)^{i} (\beta_{s}^{i-1} - \beta_{s}^{i}) \widehat{n}_{t-i}$$

and thus

$$\widehat{a}_{t}^{L} = (1 - x) \left( \frac{1}{u} (1 - \beta_{s}) \, \widehat{n}_{t-1} + \beta_{s} \widehat{a}_{t-1}^{L} \right) \tag{21}$$

Correspondingly for  $\widehat{w}_t^L$  we have

$$\widehat{w}_{t}^{L} = (1 - x) \left( \frac{1}{u} \left( 1 - \beta_{s}^{1 - \gamma} \right) \widehat{n}_{t-1} + \beta_{s}^{1 - \gamma} \widehat{w}_{t-1}^{L} \right)$$
(22)

# F Derivation of the marginal Cost Equation and the Output Equation in the Model with Skill Loss

This appendix derives equations (14), (M2) and the linearised net and gross output equations. Linearising equation (10) yields

$$\widehat{mc}_{t} = -(1 - Mg)\,\widehat{a}_{t}^{P} \quad (23)$$

$$-(1 - Mg)\,\widehat{a}_{t}^{L} + \frac{M}{A^{L}}W\widehat{w}_{t} + M\alpha g\widehat{x}_{t}$$

$$-(1 - \delta)\,\beta E_{t} \left[ X\left(\widehat{c}_{t} - \widehat{c}_{t+1}\right) + \left(\frac{1 - A^{L}}{A^{L}}\right)\widehat{mc}_{t+1} + \left[\left(\frac{1 - A^{L}}{A^{L}}\right) - \frac{(1 - \gamma)\Theta M}{A^{L}} + Mg\right]\widehat{a}_{t+1}^{P} \right]$$

$$-(1 - Mg)\,\widehat{a}_{t+1}^{L} + \frac{M}{A^{L}}W\widehat{w}_{t+1} + M\alpha g\widehat{x}_{t+1}$$

with  $X = gM + \frac{1 - A^L - M(\Theta' - W)}{A^L}$  and  $g = B'x^{\alpha}$ . From (8) and (9), we see that the average wage can be written up to first order as

$$\widehat{w}_t = (1 - \gamma_P) \, \widehat{a}_t^P + \widehat{w}_t^L \tag{24}$$

Using (24) on (23) gives

$$\widehat{mc}_t = -(1 - Mg) \left( \widehat{a}_t^L - \beta (1 - \delta) E_t \widehat{a}_{t+1}^L \right)$$
(25)

$$+\frac{M}{A^{L}}W\left[\widehat{w}_{t}^{L}-\left(1-\delta\right)\beta E_{t}\widehat{w}_{t+1}^{L}\right]$$

$$-\Phi'\widehat{a}_{t}^{P}-\beta\left(1-\delta\right)\left[\frac{1-\left(1-\gamma\right)\Theta'M}{A^{L}}-\Phi'\right]E_{t}\widehat{a}_{t+1}^{P}+M\alpha g\widehat{x}_{t}$$

$$-\beta\left(1-\delta\right)E_{t}\left[X\left(\widehat{c}_{t}-\widehat{c}_{t+1}\right)+\left(\frac{1-A^{L}}{A^{L}}\right)\widehat{m}\widehat{c}_{t+1}+M\alpha g\widehat{x}_{t+1}\right]$$

$$\Phi'=1-gM-\left(1-\gamma_{P}\right)\frac{M}{A^{L}}W$$

$$(26)$$

Linearising (13) yields

$$\widehat{c}_{t} = \frac{A^{A}}{A^{A} - A^{L} g \delta} \widehat{a}_{t}^{A} - \frac{A g \delta}{A^{A} - A^{L} g \delta} \left( \widehat{a}_{t}^{L} + \widehat{a}_{t}^{P} \right) + \xi_{0}' \widehat{n}_{t} + \xi_{1}' \widehat{n}_{t-1}$$

$$(27)$$

with  $\xi_0' = \frac{A^L(1-g(1+\alpha))}{A^A-Ag\delta}$  and  $\xi_1' = \frac{(1-\delta)\left((1+\alpha(1-x))A^Lg+\left(1-A^L\right)\right)}{A^A-A^Lg\delta}$ . Linearising (12), (13) and combining the two yields

$$\widehat{a}_t^A = \frac{A^L \delta}{A^A} \widehat{a}_t^L + \widehat{a}_t^P - \frac{\left(1 - A^L\right) \left(1 - \delta\right)}{A^A} \left(\widehat{n}_t - \widehat{n}_{t-1}\right) \tag{28}$$

Substituting this into (27) yields

$$\widehat{c}_{t} = \widehat{a}_{t}^{P} + c^{L} \widehat{a}_{t}^{L} + \xi_{0}^{'} \widehat{n}_{t} + \xi_{1}^{'} \widehat{n}_{t-1}$$

$$c^{L} = \frac{A^{L} \delta (1 - g)}{A^{A} - A^{L} g \delta}$$

$$(29)$$

Substituting (29) into (25) yields

$$\widehat{mc}_{t} = a_{1}^{L} \widehat{a}_{t}^{L} + a_{2}^{L} E_{t} \widehat{a}_{t+1}^{L} + \frac{M}{A^{L}} W \left[ \widehat{w}_{t}^{L} - \beta \left( 1 - \delta \right) E_{t} \widehat{w}_{t+1}^{L} \right]$$

$$-p_{0} \widehat{a}_{t}^{P} - p_{1} E_{t} \widehat{a}_{t+1}^{P} + M \alpha g \widehat{x}_{t}$$

$$+\beta \left( 1 - \delta \right) \begin{bmatrix} X \left( \xi_{0}^{'} - \xi_{1}^{'} \right) \widehat{n}_{t} + X \xi_{0}^{'} E_{t} \widehat{n}_{t+1} \\ -\beta \left( 1 - \delta \right) \xi_{1}^{'} \widehat{n}_{t-1} - \left( \frac{1 - A^{L}}{A^{L}} \right) \widehat{mc}_{t+1} - M \alpha g \widehat{x}_{t+1} \end{bmatrix}$$

$$a_{1}^{L} = 1 - g M + \beta \left( 1 - \delta \right) \frac{A^{L} \delta \left( 1 - g \right)}{A^{A} - A g \delta} X$$

$$a_{2}^{L} = \beta \left( 1 - \delta \right) \left[ 1 - g M + \frac{A^{L} \delta \left( 1 - g \right)}{A^{A} - A g \delta} X \right]$$

$$p_{0} = \Phi' + \beta \left( 1 - \delta \right) X, \ p_{1} = \beta \left( 1 - \delta \right) \frac{\gamma M \left( \Theta' - W \right)}{A^{L}}$$

Using  $\widehat{x}_t = \frac{\widehat{n}_t - (1 - \delta)(1 - x)\widehat{n}_{t-1}}{\delta}$  then yields

$$\widehat{mc}_{t} = -a_{1}^{L}\widehat{a}_{t}^{L} + a_{2}^{L}E_{t}\widehat{a}_{t+1}^{L} + w_{1}^{L}\widehat{w}_{t}^{L} - w_{2}^{L}E_{t}\widehat{w}_{t+1}^{L} - p_{0}\widehat{a}_{t}^{P} - p_{1}E_{t}\widehat{a}_{t+1}^{P}$$

$$+h_{0}'\widehat{n}_{t} + h_{L}'\widehat{n}_{t-1} + h_{F}'E_{t}\widehat{n}_{t+1} - h_{c}E_{t}\widehat{mc}_{t+1}$$

$$(30)$$

Using  $\hat{n}_t = \frac{-\hat{u}_t}{1-u}$  then yields equation (14). We now substitute (21) and (22) into (30) which, after rearranging, yields

$$\begin{split} \widehat{mc}_{t} &= -\left(a_{1}^{L} - a_{2}^{L}\left(1 - x\right)\beta_{s}\right)\widehat{a}_{t}^{L} + \left(w_{1}^{L} - w_{2}^{L}\left(1 - x\right)\beta_{s}^{1 - \gamma}\right)\widehat{w}_{t}^{L} \\ &- \left[h_{0}^{'} + \left(1 - x\right)\left(a_{2}^{L}\frac{\left(1 - \beta_{s}\right)}{u} - w_{2}^{L}\frac{\left(1 - \beta_{s}^{1 - \gamma}\right)}{u}\right)\right]\widehat{n}_{t} \\ &+ h_{L}^{'}\widehat{n}_{t - 1} + h_{F}^{'}E_{t}\widehat{n}_{t + 1} - h_{c}E_{t}\widehat{mc}_{t + 1} - p_{0}\widehat{a}_{t}^{P} - p_{1}E_{t}\widehat{a}_{t + 1}^{P} \end{split}$$

Using  $\widehat{n}_t = \frac{-\widehat{u}_t}{1-u}$  then yields equation (M2):

$$\begin{split} \lambda \widehat{mc}_t &= -a^* \widehat{a}_t^L + w^* \widehat{w}_t^L - \kappa_0^* \widehat{u}_t + \kappa_L^* \widehat{u}_{t-1} + \kappa_F^* E_t \widehat{u}_{t+1} - \lambda h_c E_t \widehat{mc}_{t+1} - \lambda \left( p_0 + \rho_a p_1 \right) \widehat{a}_t^P \\ a^* &= \lambda \left( a_1^L - a_2^L \left( 1 - x \right) \beta_s \right) \\ w^* &= \lambda \left( w_1^L - w_2^L \left( 1 - x \right) \beta_s^{1-\gamma} \right) \\ \kappa_0^* &= \frac{\lambda}{1 - u} \left[ h_0' + \left( 1 - x \right) \left( a_2^L \frac{\left( 1 - \beta_s \right)}{u} - w_2^L \frac{\left( 1 - \beta_s^{1-\gamma} \right)}{u} \right) \right] \\ \kappa_L^* &= \frac{-\lambda h_L'}{1 - u}, \kappa_F^* = \frac{-\lambda h_F'}{1 - u} \end{split}$$

The equation for output including hiring costs is derived as follows. We have  $Y_t = A_t^A N_t$ . Linearising gives  $\hat{y}_t = \hat{a}_t^A + \hat{n}_t$  which, using (28) can be written as

$$\widehat{y}_{t} = \widehat{a}_{t}^{P} + \frac{1}{A^{A}} \left[ A^{L} \delta \widehat{a}_{t}^{L} + A^{L} \widehat{n}_{t} + \left( 1 - A^{L} \right) \left( 1 - \delta \right) \widehat{n}_{t-1} \right]$$

$$= \widehat{y}_{t} = \widehat{a}_{t}^{P} + y^{L} \widehat{a}_{t}^{L} - y_{0} \widehat{u}_{t} - y_{1} \widehat{u}_{t-1}$$

with 
$$y^L = \frac{A^L \delta}{A^A}$$
,  $y_0 = \frac{A^L}{A^A (1-u)}$  and  $y_1 = \frac{(1-A^L)(1-\delta)}{A^A (1-u)}$ .

## G Tables

$h_c = \beta \left(1 - \delta\right) \frac{\left(1 - A^L\right)}{A^L}$	$a_i^n = \frac{1}{u(1-u)} (1-x)^i (\beta_s^{i-1} - \beta_s^i)$
$h'_{F} = -\beta \left(1 - \delta\right) \left(\frac{\alpha g M}{\delta} - \xi'_{0} X\right)$	$w_i^n = \frac{1}{u(1-u)} (1-x)^i \left( \beta_s^{(1-\gamma)(i-1)} - \beta_s^{(1-\gamma)i} \right)$
$h_0' = \left(\frac{\alpha g M}{\delta}\right) \left(1 + \beta \left(1 - \delta\right)^2 \left(1 - x\right)\right) + \frac{1}{\delta}$	$\beta \left(1 - \delta\right) \left(\xi_{1}^{'} - \xi_{0}^{'}\right) X$
$h'_{L} = -\left(\frac{\alpha g M}{\delta}\right) (1 - \delta) (1 - x) - \beta (1 - x)$	$\delta)\xi_1^{'}X$
$a_1^L = 1 - gM + \beta \left(1 - \delta\right) \frac{A^L \delta(1 - g)}{A^A - Ag\delta} X$	$\kappa_0^* = \frac{\lambda}{1-u} \left[ h_0' + (1-x) \left( a_2^L \frac{(1-\beta_s)}{u} - w_2^L \frac{(1-\beta_s^{1-\gamma})}{u} \right) \right]$
$a_2^L = \beta (1 - \delta) \left[ 1 - gM + \frac{A^L \delta(1 - g)}{A^A - Ag\delta} X \right]$	$\kappa_L^* = \frac{-\lambda h_L'}{1-u},  \kappa_F^* = \frac{-\lambda h_F'}{1-u}$
$w_1^L = \frac{M}{A^L}W, w_2^L = \beta (1 - \delta) \frac{M}{A^L}W$	$a^* = \lambda \left( a_1^L - a_2^L \left( 1 - x \right) \beta_s \right)$
$p_1 = \beta \left(1 - \delta\right) \frac{\gamma M(\Theta' - W)}{A^L}$	$w^* = \lambda \left( w_1^L - w_2^L \left( 1 - x \right) \beta_s^{1 - \gamma} \right)$
$p_0 = \Phi' + \beta \left(1 - \delta\right) X$	$c^L = \frac{A^L \delta(1-g)}{A^A - A^L g \delta}$
$X = gM + \frac{1 - A^L - M(\Theta' - W)}{A^L}$	$y^L = rac{A^L \delta}{A^A}$
$g = B'x^{\alpha}$	$y_0 = \frac{A^L}{A^A(1-u)}$
$\Phi' = 1 - gM - (1 - \gamma_P) \frac{M}{A^L} W$	$y_1 = \frac{(1-A^L)(1-\delta)}{A^A(1-u)}$

Table 1: Reduced Form Coefficients

Parameter	"American"	"European"
β	0.99	0.99
λ	0.08	0.08
$\theta$	6	6
M	1.2	1.2
α	1	1
x	0.9	0.2
u	0.05	0.1
δ	0.47	0.03
B'	0.12	0.12
$\gamma$	[0, 1]	[0, 1]

Table 2: Calibration

$\begin{array}{c ccccccccccccccccccccccccccccccccccc$	$oxed{0.6} oxed{0.7} oxed{0.8} oxed{0.9} oxed{1}$	$\phi_{\pi} > 1$	$ \phi_{\pi}>1$ $ \phi_{\pi}>1$ $ \phi_{\pi}>1$ $ \phi_{\pi}>1$ $ 2.9>\phi_{\pi}>1$	$< 1 \mid \phi_\pi \! < 1 \mid \phi_\pi \! < 1 \mid$	$ \phi_\pi\!<\!1 $	$\phi_\pi \! < \! 1 \mid \phi_\pi \! < \! 1 \mid \phi_\pi \! < \! 1$	$\phi_\pi \! < \! 1 \mid \phi_\pi \! < \! 1 \mid \phi_\pi \! < \! 1$	$\phi_\pi\!<\!1 \qquad \phi_\pi\!<\!1  \phi_\pi\!<\!1  \phi_\pi\!<\!1  \phi_\pi\!<\!1  \phi_\pi\!<\!1$	$egin{array}{ c c c c c c c c c c c c c c c c c c c$	$\phi_\pi \! < \! 1 \hspace{1cm} \phi_\pi \! < \! 1 \hspace{1cm}$	$\ket{\phi_\pi\!<\!1}  \ket{\phi_\pi\!<\!1} \ket{\phi_\pi\!<\!1} \ket{\phi_\pi\!<\!1} \ket{\phi_\pi\!<\!1}$	$\phi_\pi \! < \! 1 \hspace{1cm} \phi_\pi \! < \! 1 \hspace{1cm}$	$egin{array}{ c c c c c c c c c c c c c c c c c c c$	$\phi_\pi \! < \! 1 \mid \phi_\pi \! < \! 1 \mid \phi_\pi \! < \! 1$	$\phi_\pi\!<\!1 \qquad \phi_\pi\!<\!1  \phi_\pi\!<\!1  \phi_\pi\!<\!1  \phi_\pi\!<\!1  \phi_\pi\!<\!1$	< 1
$oldsymbol{\delta}_s$	0.2 0.3	$\phi_{\pi} > 1$ $\phi_{\pi} > 1$	$\phi_{\pi} > 1  \phi_{\pi} > 1 \qquad \phi_{\pi} > 1$	$\phi_{\pi} > 1  \phi_{\pi} > 1 \qquad \phi_{\pi} > 1$	$\begin{array}{c ccccccccccccccccccccccccccccccccccc$	$\phi_{\pi} > 1  \phi_{\pi} > 1 \qquad \phi_{\pi} > 1$	$ \phi_{\pi}>1 $ $ \phi_{\pi}>1$ $ 2.6>\phi_{\pi}>1$	$\phi_{\pi} > 1  \phi_{\pi} > 1 \qquad \phi_{\pi} < 1$	$0.035   \phi_{\pi} > 1   \phi_{\pi} > 1 $ $\phi_{\pi} < 1$	$\phi_{\pi} > 1  \phi_{\pi} > 1 \qquad \phi_{\pi} < 1$	$ \phi_{\pi}>1 $ $ \phi_{\pi}>1$ $ \phi_{\pi}<1$	$\phi_{\pi} > 1  \phi_{\pi} > 1 \qquad \phi_{\pi} < 1$	$\phi_{\pi} > 1  \beta > \phi_{\pi} > 1  \phi_{\pi} < 1$	$\phi_\pi > 1$ $2.9 > \phi_\pi > 1$ $\phi_\pi < 1$	$\phi_{\pi} > 1  2.8 > \phi_{\pi} > 1  \phi_{\pi} < 1$	$ \phi_{\pi}>1 $ $ 2.8>\phi_{\pi}>1$ $ \pmb{\phi}_{\pi}<1$

Table 3: European Calibration (x=0.2): Determinacy Requirement on the Coefficient on Inflation

$\gamma$	Critical value of $\delta_s$	Implied Annual Skill Loss
0.3	0.03	11.5%
0.4	0.02	7.8%
0.5-0.6	0.015	5.9%
0.7-1	0.01	3.9%

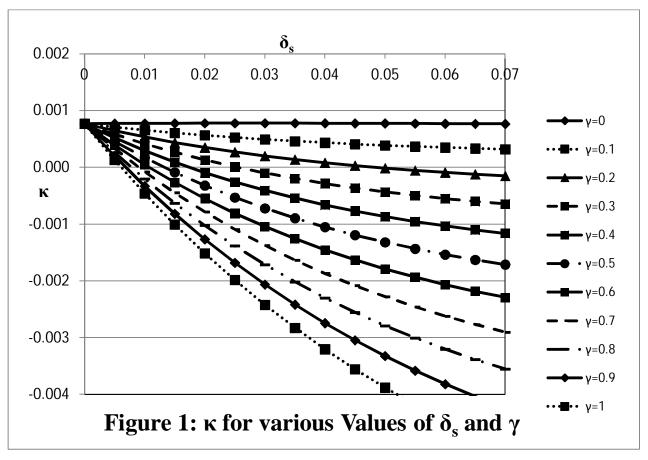
Table 4: Critical values of Skill Decay for the European Calibration

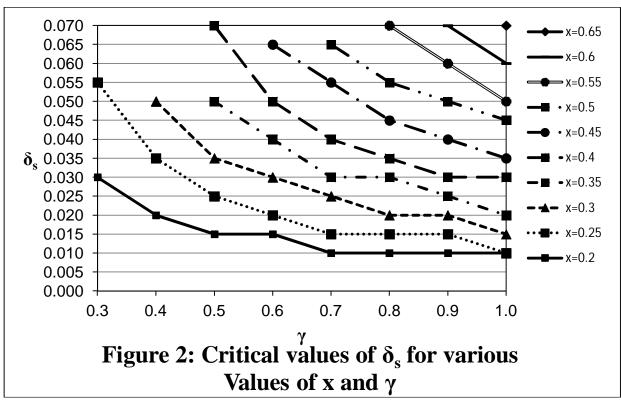
					$\gamma$			
		0-0.4	0.5	0.6	0.7	0.8	0.9	1
	0-0.015			0.1	0.1	0.1	0.1	0.1
	0.02						0.2	0.2
	0.025				0.2	0.2	0.2	0.2
$oldsymbol{\delta}_s$	0.03		0.1		0.2	0.2	0.2	0.3
	0.035	0.1		0.2	0.2	0.2	0.3	0.3
	0.04			0.2	0.2	0.2	0.3	0.4
	0.045			0.2	0.2	0.3	0.3	0.4
	0.05		0.2	0.2	0.2	0.3	0.4	0.4
	0.055		0.2	0.2	0.3	0.3	0.4	0.4
	0.06-0.07		0.2	0.2	0.3	0.3	0.4	0.5

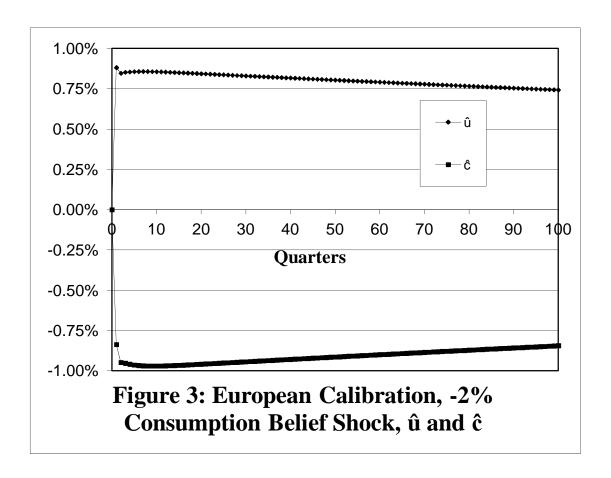
Table 5: Outputgap Coefficient sufficient to guarantee Determinacy for phipi<2.1

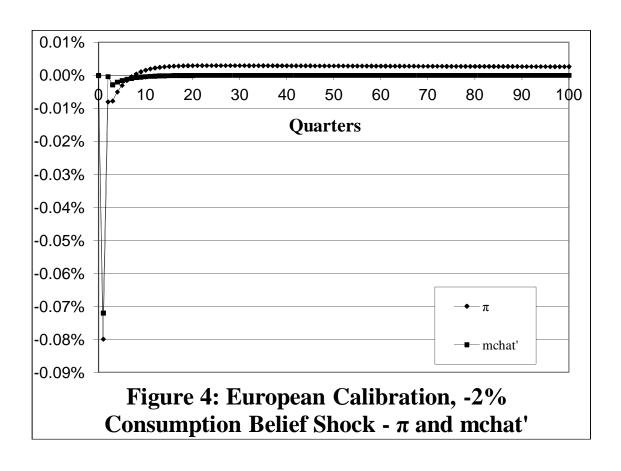
				$\gamma$					
		0-0.3	0.4	0.5	0.6	0.7	0.8	0.9	1
	0-0.01				0.1	0.1	0.1	0.1	0.1
	0.015			0.1			0.2	0.2	0.2
	0.02					0.2	0.2	0.3	0.3
	0.025				0.2	0.2	0.3	0.3	0.4
	0.03		0.1	0.2	0.2	0.3	0.3	0.4	0.5
$oldsymbol{\delta}_s$	0.035			0.2	0.2	0.3	0.4	0.5	0.5
	0.04	0.1		0.2	0.3	0.4	0.4	0.5	0.6
	0.045			0.2	0.3	0.4	0.5	0.6	0.7
	0.05			0.2	0.3	0.4	0.5	0.6	0.7
	0.055		0.2	0.3	0.3	0.4	0.5	0.6	0.8
	0.06		0.2	0.3	0.4	0.5	0.6	0.7	0.8
	0.065		0.2	0.3	0.4	0.5	0.6	0.7	0.9
	0.07		0.2	0.3	0.4	0.5	0.6	0.7	0.9

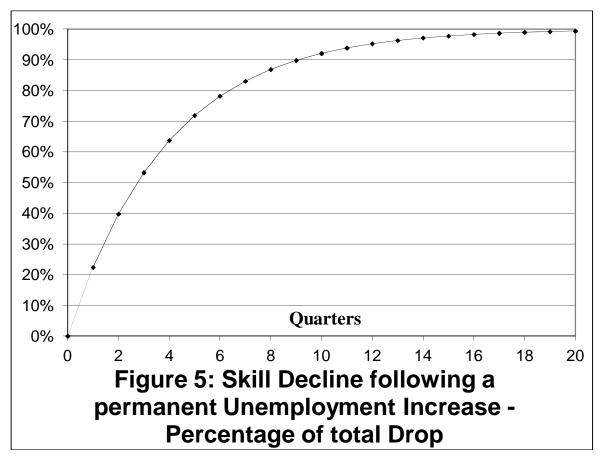
Table 6: Outputgap Coefficient sufficient to guarantee Determinacy for full Interval of phipi

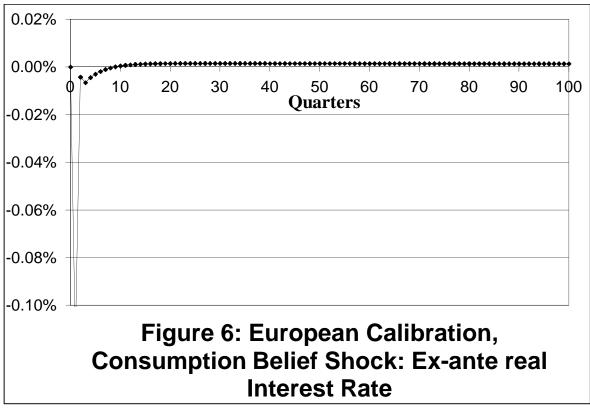












#### NATIONAL BANK OF BELGIUM - WORKING PAPERS SERIES

- "Model-based inflation forecasts and monetary policy rules", by M. Dombrecht and R. Wouters, Research Series, February 2000.
- 2. "The use of robust estimators as measures of core inflation", by L. Aucremanne, *Research Series*, February 2000.
- 3. "Performances économiques des Etats-Unis dans les années nonante", by A. Nyssens, P. Butzen and P. Bisciari, *Document Series*, March 2000.
- 4. "A model with explicit expectations for Belgium", by P. Jeanfils, Research Series, March 2000.
- 5. "Growth in an open economy: Some recent developments", by S. Turnovsky, Research Series, May 2000.
- 6. "Knowledge, technology and economic growth: An OECD perspective", by I. Visco, A. Bassanini and S. Scarpetta, *Research Series*, May 2000.
- 7. "Fiscal policy and growth in the context of European integration", by P. Masson, *Research Series*, May 2000.
- 8. "Economic growth and the labour market: Europe's challenge", by C. Wyplosz, *Research Series*, May 2000.
- 9. "The role of the exchange rate in economic growth: A euro-zone perspective", by R. MacDonald, Research Series, May 2000.
- 10. "Monetary union and economic growth", by J. Vickers, Research Series, May 2000.
- 11. "Politique monétaire et prix des actifs: le cas des États-Unis", by Q. Wibaut, *Document Series*, August 2000.
- 12. "The Belgian industrial confidence indicator: Leading indicator of economic activity in the euro area?", by J.-J. Vanhaelen, L. Dresse and J. De Mulder, *Document Series*, November 2000.
- 13. "Le financement des entreprises par capital-risque", by C. Rigo, Document Series, February 2001.
- 14. "La nouvelle économie" by P. Bisciari, Document Series, March 2001.
- 15. "De kostprijs van bankkredieten", by A. Bruggeman and R. Wouters, Document Series, April 2001.
- 16. "A guided tour of the world of rational expectations models and optimal policies", by Ph. Jeanfils, Research Series, May 2001.
- 17. "Attractive prices and euro Rounding effects on inflation", by L. Aucremanne and D. Cornille, *Documents Series*, November 2001.
- 18. "The interest rate and credit channels in Belgium: An investigation with micro-level firm data", by P. Butzen, C. Fuss and Ph. Vermeulen, *Research series*, December 2001.
- 19. "Openness, imperfect exchange rate pass-through and monetary policy", by F. Smets and R. Wouters, *Research series*, March 2002.
- 20. "Inflation, relative prices and nominal rigidities", by L. Aucremanne, G. Brys, M. Hubert, P. J. Rousseeuw and A. Struyf, *Research series*, April 2002.
- 21. "Lifting the burden: Fundamental tax reform and economic growth", by D. Jorgenson, *Research series*, May 2002.
- 22. "What do we know about investment under uncertainty?", by L. Trigeorgis, Research series, May 2002.
- 23. "Investment, uncertainty and irreversibility: Evidence from Belgian accounting data" by D. Cassimon, P.-J. Engelen, H. Meersman and M. Van Wouwe, *Research series*, May 2002.
- 24. "The impact of uncertainty on investment plans", by P. Butzen, C. Fuss and Ph. Vermeulen, *Research series*, May 2002.
- 25. "Investment, protection, ownership, and the cost of capital", by Ch. P. Himmelberg, R. G. Hubbard and I. Love, *Research series*, May 2002.
- "Finance, uncertainty and investment: Assessing the gains and losses of a generalised non-linear structural approach using Belgian panel data", by M. Gérard and F. Verschueren, Research series, May 2002.
- 27. "Capital structure, firm liquidity and growth", by R. Anderson, Research series, May 2002.
- 28. "Structural modelling of investment and financial constraints: Where do we stand?", by J.-B. Chatelain, Research series, May 2002.
- 29. "Financing and investment interdependencies in unquoted Belgian companies: The role of venture capital", by S. Manigart, K. Baeyens, I. Verschueren, *Research series*, May 2002.
- 30. "Development path and capital structure of Belgian biotechnology firms", by V. Bastin, A. Corhay, G. Hübner and P.-A. Michel, *Research series*, May 2002.
- 31. "Governance as a source of managerial discipline", by J. Franks, Research series, May 2002.
- 32. "Financing constraints, fixed capital and R&D investment decisions of Belgian firms", by M. Cincera, Research series, May 2002.

- 33. "Investment, R&D and liquidity constraints: A corporate governance approach to the Belgian evidence", by P. Van Cayseele, *Research series*, May 2002.
- 34. "On the origins of the Franco-German EMU controversies", by I. Maes, Research series, July 2002.
- 35. "An estimated dynamic stochastic general equilibrium model of the euro area", by F. Smets and R. Wouters, *Research series*, October 2002.
- 36. "The labour market and fiscal impact of labour tax reductions: The case of reduction of employers' social security contributions under a wage norm regime with automatic price indexing of wages", by K. Burggraeve and Ph. Du Caju, Research series, March 2003.
- 37. "Scope of asymmetries in the euro area", by S. Ide and Ph. Moës, Document series, March 2003.
- 38. "De autonijverheid in België: Het belang van het toeleveringsnetwerk rond de assemblage van personenauto's", by F. Coppens and G. van Gastel, *Document series*, June 2003.
- 39. "La consommation privée en Belgique", by B. Eugène, Ph. Jeanfils and B. Robert, *Document series*, June 2003.
- 40. "The process of European monetary integration: A comparison of the Belgian and Italian approaches", by I. Maes and L. Quaglia, *Research series*, August 2003.
- 41. "Stock market valuation in the United States", by P. Bisciari, A. Durré and A. Nyssens, *Document series*, November 2003.
- 42. "Modeling the term structure of interest rates: Where do we stand?", by K. Maes, *Research series*, February 2004.
- 43. "Interbank exposures: An ampirical examination of system risk in the Belgian banking system", by H. Degryse and G. Nguyen, *Research series*, March 2004.
- 44. "How frequently do prices change? Evidence based on the micro data underlying the Belgian CPI", by L. Aucremanne and E. Dhyne, *Research series*, April 2004.
- 45. "Firms' investment decisions in response to demand and price uncertainty", by C. Fuss and Ph. Vermeulen, *Research series*, April 2004.
- 46. "SMEs and bank lending relationships: The impact of mergers", by H. Degryse, N. Masschelein and J. Mitchell, *Research series*, May 2004.
- 47. "The determinants of pass-through of market conditions to bank retail interest rates in Belgium", by F. De Graeve, O. De Jonghe and R. Vander Vennet, *Research series*, May 2004.
- 48. "Sectoral vs. country diversification benefits and downside risk", by M. Emiris, *Research series*, May 2004.
- 49. "How does liquidity react to stress periods in a limit order market?", by H. Beltran, A. Durré and P. Giot, Research series, May 2004.
- 50. "Financial consolidation and liquidity: Prudential regulation and/or competition policy?", by P. Van Cayseele, *Research series*, May 2004.
- 51. "Basel II and operational risk: Implications for risk measurement and management in the financial sector", by A. Chapelle, Y. Crama, G. Hübner and J.-P. Peters, *Research series*, May 2004.
- 52. "The efficiency and stability of banks and markets", by F. Allen, Research series, May 2004.
- 53. "Does financial liberalization spur growth?", by G. Bekaert, C.R. Harvey and C. Lundblad, *Research series*, May 2004.
- 54. "Regulating financial conglomerates", by X. Freixas, G. Lóránth, A.D. Morrison and H.S. Shin, *Research series*, May 2004.
- 55. "Liquidity and financial market stability", by M. O'Hara, Research series, May 2004.
- 56. "Economisch belang van de Vlaamse zeehavens: Verslag 2002", by F. Lagneaux, *Document series*, June 2004.
- 57. "Determinants of euro term structure of credit spreads", by A. Van Landschoot, *Research series*, July 2004.
- 58. "Macroeconomic and monetary policy-making at the European Commission, from the Rome Treaties to the Hague Summit", by I. Maes, *Research series*, July 2004.
- 59. "Liberalisation of network industries: Is electricity an exception to the rule?", by F. Coppens and D. Vivet, *Document series*, September 2004.
- 60. "Forecasting with a Bayesian DSGE model: An application to the euro area", by F. Smets and R. Wouters, *Research series*, September 2004.
- 61. "Comparing shocks and frictions in US and euro area business cycle: A Bayesian DSGE approach", by F. Smets and R. Wouters, *Research series*, October 2004.
- 62. "Voting on pensions: A survey", by G. de Walque, Research series, October 2004.
- 63. "Asymmetric growth and inflation developments in the acceding countries: A new assessment", by S. Ide and P. Moës, *Research series*, October 2004.
- 64. "Importance économique du Port Autonome de Liège: rapport 2002", by F. Lagneaux, *Document series*, November 2004.

- 65. "Price-setting behaviour in Belgium: What can be learned from an ad hoc survey", by L. Aucremanne and M. Druant, *Research series*, March 2005.
- 66. "Time-dependent versus state-dependent pricing: A panel data approach to the determinants of Belgian consumer price changes", by L. Aucremanne and E. Dhyne, *Research series*, April 2005.
- 67. "Indirect effects A formal definition and degrees of dependency as an alternative to technical coefficients", by F. Coppens, *Research series*, May 2005.
- "Noname A new quarterly model for Belgium", by Ph. Jeanfils and K. Burggraeve, Research series, May 2005.
- "Economic importance of the Flemish maritime ports: Report 2003", by F. Lagneaux, *Document series*, May 2005.
- 70. "Measuring inflation persistence: A structural time series approach", by M. Dossche and G. Everaert, Research series, June 2005.
- "Financial intermediation theory and implications for the sources of value in structured finance markets", by J. Mitchell, *Document series*, July 2005.
- 72. "Liquidity risk in securities settlement", by J. Devriese and J. Mitchell, Research series, July 2005.
- 73. "An international analysis of earnings, stock prices and bond yields", by A. Durré and P. Giot, *Research series*, September 2005.
- 74. "Price setting in the euro area: Some stylized facts from Individual Consumer Price Data", by E. Dhyne, L. J. Álvarez, H. Le Bihan, G. Veronese, D. Dias, J. Hoffmann, N. Jonker, P. Lünnemann, F. Rumler and J. Vilmunen, *Research series*, September 2005.
- 75. "Importance économique du Port Autonome de Liège: rapport 2003", by F. Lagneaux, *Document series*, October 2005.
- 76. "The pricing behaviour of firms in the euro area: New survey evidence, by S. Fabiani, M. Druant, I. Hernando, C. Kwapil, B. Landau, C. Loupias, F. Martins, T. Mathä, R. Sabbatini, H. Stahl and A. Stokman, *Research series*, November 2005.
- 77. "Income uncertainty and aggregate consumption", by L. Pozzi, Research series, November 2005.
- 78. "Crédits aux particuliers Analyse des données de la Centrale des Crédits aux Particuliers", by H. De Doncker, *Document series*, January 2006.
- 79. "Is there a difference between solicited and unsolicited bank ratings and, if so, why?", by P. Van Roy, Research series, February 2006.
- 80. "A generalised dynamic factor model for the Belgian economy Useful business cycle indicators and GDP growth forecasts", by Ch. Van Nieuwenhuyze, *Research series*, February 2006.
- 81. "Réduction linéaire de cotisations patronales à la sécurité sociale et financement alternatif", by Ph. Jeanfils, L. Van Meensel, Ph. Du Caju, Y. Saks, K. Buysse and K. Van Cauter, *Document series*, March 2006.
- 82. "The patterns and determinants of price setting in the Belgian industry", by D. Cornille and M. Dossche, *Research series*, May 2006.
- 83. "A multi-factor model for the valuation and risk management of demand deposits", by H. Dewachter, M. Lyrio and K. Maes, *Research series*, May 2006.
- 84. "The single European electricity market: A long road to convergence", by F. Coppens and D. Vivet, *Document series*, May 2006.
- 85. "Firm-specific production factors in a DSGE model with Taylor price setting", by G. de Walque, F. Smets and R. Wouters, *Research series*, June 2006.
- 86. "Economic importance of the Belgian ports: Flemish maritime ports and Liège port complex Report 2004", by F. Lagneaux, *Document series*, June 2006.
- 87. "The response of firms' investment and financing to adverse cash flow shocks: The role of bank relationships", by C. Fuss and Ph. Vermeulen, *Research series*, July 2006.
- 88. "The term structure of interest rates in a DSGE model", by M. Emiris, Research series, July 2006.
- 89. "The production function approach to the Belgian output gap, estimation of a multivariate structural time series model", by Ph. Moës, *Research series*, September 2006.
- 90. "Industry wage differentials, unobserved ability, and rent-sharing: Evidence from matched worker-firm data, 1995-2002", by R. Plasman, F. Rycx and I. Tojerow, *Research series*, October 2006.
- 91. "The dynamics of trade and competition", by N. Chen, J. Imbs and A. Scott, *Research series*, October 2006.
- 92. "A New Keynesian model with unemployment", by O. Blanchard and J. Gali, *Research series*, October 2006.
- 93. "Price and wage setting in an integrating Europe: Firm level evidence", by F. Abraham, J. Konings and S. Vanormelingen, *Research series*, October 2006.
- 94. "Simulation, estimation and welfare implications of monetary policies in a 3-country NOEM model", by J. Plasmans, T. Michalak and J. Fornero, *Research series*, October 2006.

- 95. "Inflation persistence and price-setting behaviour in the euro area: A summary of the Inflation Persistence Network evidence ", by F. Altissimo, M. Ehrmann and F. Smets, *Research series*, October 2006.
- 96. "How wages change: Micro evidence from the International Wage Flexibility Project", by W.T. Dickens, L. Goette, E.L. Groshen, S. Holden, J. Messina, M.E. Schweitzer, J. Turunen and M. Ward, *Research series*, October 2006.
- 97. "Nominal wage rigidities in a new Keynesian model with frictional unemployment", by V. Bodart, G. de Walque, O. Pierrard, H.R. Sneessens and R. Wouters, *Research series*, October 2006.
- 98. "Dynamics on monetary policy in a fair wage model of the business cycle", by D. De la Croix, G. de Walque and R. Wouters, *Research series*, October 2006.
- 99. "The kinked demand curve and price rigidity: Evidence from scanner data", by M. Dossche, F. Heylen and D. Van den Poel, *Research series*, October 2006.
- 100. "Lumpy price adjustments: A microeconometric analysis", by E. Dhyne, C. Fuss, H. Peseran and P. Sevestre, *Research series*, October 2006.
- 101. "Reasons for wage rigidity in Germany", by W. Franz and F. Pfeiffer, Research series, October 2006.
- 102. "Fiscal sustainability indicators and policy design in the face of ageing", by G. Langenus, *Research series*, October 2006.
- 103. "Macroeconomic fluctuations and firm entry: Theory and evidence", by V. Lewis, *Research series*, October 2006.
- 104. "Exploring the CDS-bond basis", by J. De Wit, Research series, November 2006.
- 105. "Sector concentration in loan portfolios and economic capital", by K. Düllmann and N. Masschelein, *Research series*, November 2006.
- 106. "R&D in the Belgian pharmaceutical sector", by H. De Doncker, Document series, December 2006.
- 107. "Importance et évolution des investissements directs en Belgique", by Ch. Piette, *Document series*, January 2007.
- 108. "Investment-specific technology shocks and labor market frictions", by R. De Bock, *Research series*, February 2007.
- 109. "Shocks and frictions in US business cycles: A Bayesian DSGE approach", by F. Smets and R. Wouters, Research series, February 2007.
- 110. "Economic impact of port activity: A disaggregate analysis. The case of Antwerp", by F. Coppens, F. Lagneaux, H. Meersman, N. Sellekaerts, E. Van de Voorde, G. van Gastel, Th. Vanelslander, A. Verhetsel, *Document series*, February 2007.
- 111. "Price setting in the euro area: Some stylised facts from individual producer price data", by Ph. Vermeulen, D. Dias, M. Dossche, E. Gautier, I. Hernando, R. Sabbatini, H. Stahl, Research series, March 2007.
- 112. "Assessing the gap between observed and perceived inflation in the euro area: Is the credibility of the HICP at stake?", by L. Aucremanne, M. Collin and Th. Stragier, *Research series*, April 2007.
- 113. "The spread of Keynesian economics: A comparison of the Belgian and Italian experiences", by I. Maes, Research series, April 2007.
- 114. "Imports and exports at the level of the firm: Evidence from Belgium", by M. Muûls and M. Pisu, Research series, May 2007.
- 115. "Economic importance of the Belgian ports: Flemish maritime ports and Liège port complex Report 2005", by F. Lagneaux, *Document series*, May 2007.
- 116. "Temporal distribution of price changes: Staggering in the large and synchronization in the small", by E. Dhyne and J. Konieczny, *Research series*, June 2007.
- 117. "Can excess liquidity signal an asset price boom?", by A. Bruggeman, Research series, August 2007.
- 118. "The performance of credit rating systems in the assessment of collateral used in Eurosystem monetary policy operations", by F. Coppens, F. González and G. Winkler, *Research series*, September 2007.
- 119. "The determinants of stock and bond return comovements", by L. Baele, G. Bekaert and K. Inghelbrecht, Research series, October 2007.
- 120. "Monitoring pro-cyclicality under the capital requirements directive: Preliminary concepts for developing a framework", by N. Masschelein, *Document series*, October 2007.
- 121. "Dynamic order submission strategies with competition between a dealer market and a crossing network", by H. Degryse, M. Van Achter and G. Wuyts, *Research series*, November 2007.
- 122. "The gas chain: Influence of its specificities on the liberalisation process", by C. Swartenbroekx, *Document series*, November 2007.
- 123. "Failure prediction models: Performance, disagreements, and internal rating systems", by J. Mitchell and P. Van Roy, *Research series*, December 2007.
- 124. "Downward wage rigidity for different workers and firms: An evaluation for Belgium using the IWFP procedure", by Ph. Du Caju, C. Fuss and L. Wintr, *Research series*, December 2007.

- 125. "Economic importance of Belgian transport logistics", by F. Lagneaux, Document series, January 2008.
- 126. "Some evidence on late bidding in eBay auctions", by L. Wintr, Research series, January 2008.
- 127. "How do firms adjust their wage bill in Belgium? A decomposition along the intensive and extensive margins", by C. Fuss, *Research series*, January 2008.
- 128. "Exports and productivity Comparable evidence for 14 countries", by The International Study Group on Exports and Productivity, *Research series*, February 2008.
- 129. "Estimation of monetary policy preferences in a forward-looking model: A Bayesian approach", by P. Ilbas, *Research series*, March 2008.
- 130. "Job creation, job destruction and firms' international trade involvement", by M. Pisu, *Research series*, March 2008.
- 131. "Do survey indicators let us see the business cycle? A frequency decomposition", by L. Dresse and Ch. Van Nieuwenhuyze, *Research series*, March 2008.
- 132. "Searching for additional sources of inflation persistence: The micro-price panel data approach", by R. Raciborski, *Research series*, April 2008.
- 133. "Short-term forecasting of GDP using large monthly datasets A pseudo real-time forecast evaluation exercise", by K. Barhoumi, S. Benk, R. Cristadoro, A. Den Reijer, A. Jakaitiene, P. Jelonek, A. Rua, G. Rünstler, K. Ruth and Ch. Van Nieuwenhuyze, *Research series*, June 2008.
- 134. "Economic importance of the Belgian ports: Flemish maritime ports, Liège port complex and the port of Brussels Report 2006", by S. Vennix, *Document series*, June 2008.
- 135. "Imperfect exchange rate pass-through: The role of distribution services and variable demand elasticity", by Ph. Jeanfils, *Research series*, August 2008.
- 136. "Multivariate structural time series models with dual cycles: Implications for measurement of output gap and potential growth", by Ph. Moës, *Research series*, August 2008.
- 137. "Agency problems in structured finance A case study of European CLOs", by J. Keller, *Document series*, August 2008.
- 138. "The efficiency frontier as a method for gauging the performance of public expenditure: A Belgian case study", by B. Eugène, *Research series*, September 2008.
- 139. "Exporters and credit constraints. A firm-level approach", by M. Muûls, *Research series*, September 2008.
- 140. "Export destinations and learning-by-exporting: Evidence from Belgium", by M. Pisu, *Research series*, September 2008.
- 141. "Monetary aggregates and liquidity in a neo-Wicksellian framework", by M. Canzoneri, R. Cumby, B. Diba and D. López-Salido, *Research series*, October 2008.
- 142 "Liquidity, inflation and asset prices in a time-varying framework for the euro area, by Ch. Baumeister, E. Durinck and G. Peersman, *Research series*, October 2008.
- 143. "The bond premium in a DSGE model with long-run real and nominal risks", by G. D. Rudebusch and E. T. Swanson, *Research series*, October 2008.
- 144. "Imperfect information, macroeconomic dynamics and the yield curve: An encompassing macro-finance model", by H. Dewachter, Research series, October 2008.
- 145. "Housing market spillovers: Evidence from an estimated DSGE model", by M. lacoviello and S. Neri, *Research series*, October 2008.
- 146. "Credit frictions and optimal monetary policy", by V. Cúrdia and M. Woodford, *Research series*, October 2008.
- 147. "Central Bank misperceptions and the role of money in interest rate rules", by G. Beck and V. Wieland, Research series, October 2008.
- 148. "Financial (in)stability, supervision and liquidity injections: A dynamic general equilibrium approach", by G. de Walque, O. Pierrard and A. Rouabah, *Research series*, October 2008.
- 149. "Monetary policy, asset prices and macroeconomic conditions: A panel-VAR study", by K. Assenmacher-Wesche and S. Gerlach, *Research series*, October 2008.
- 150. "Risk premiums and macroeconomic dynamics in a heterogeneous agent model", by F. De Graeve, M. Dossche, M. Emiris, H. Sneessens and R. Wouters, *Research series*, October 2008.
- 151. "Financial factors in economic fluctuations", by L. J. Christiano, R. Motto and M. Rotagno, *Research series*, to be published.
- 152. "Rent-sharing under different bargaining regimes: Evidence from linked employer-employee data", by M. Rusinek and F. Rycx, *Research series*, December 2008.
- 153. "Forecast with judgment and models", by F. Monti, Research series, December 2008.
- 154. "Institutional features of wage bargaining in 23 European countries, the US and Japan", by Ph. Du Caju, E. Gautier, D. Momferatou and M. Ward-Warmedinger, *Research series*, December 2008.
- 155. "Fiscal sustainability and policy implications for the euro area", by F. Balassone, J. Cunha, G. Langenus, B. Manzke, J Pavot, D. Prammer and P. Tommasino, *Research series*, January 2009.

- 156. "Understanding sectoral differences in downward real wage rigidity: Workforce composition, institutions, technology and competition", by Ph. Du Caju, C. Fuss and L. Wintr, *Research series*, February 2009.
- 157. "Sequential bargaining in a New Keynesian model with frictional unemployment and staggered wage negotiation", by G. de Walque, O. Pierrard, H. Sneessens and R. Wouters, *Research series*, February 2009.
- 158. "Economic importance of air transport and airport activities in Belgium", by F. Kupfer and F. Lagneaux, *Document series*, March 2009.
- 159. "Rigid labour compensation and flexible employment? Firm-Level evidence with regard to productivity for Belgium", by C. Fuss and L. Wintr, *Research series*, March 2009.
- 160. "The Belgian iron and steel industry in the international context", by F. Lagneaux and D. Vivet, *Document series*, March 2009.
- 161. "Trade, wages and productivity", by K. Behrens, G. Mion, Y. Murata and J. Südekum, *Research series*, March 2009.
- 162. "Labour flows in Belgium", by P. Heuse and Y. Saks, Research series, April 2009.
- 163. "The young Lamfalussy: An empirical and policy-oriented growth theorist", by I. Maes, *Research series*, April 2009.
- 164. "Inflation dynamics with labour market matching: Assessing alternative specifications", by K. Christoffel, J. Costain, G. de Walque, K. Kuester, T. Linzert, S. Millard and O. Pierrard, *Research series*, May 2009.
- 165. "Understanding inflation dynamics: Where do we stand?", by M. Dossche, Research series, June 2009.
- 166. "Input-output connections between sectors and optimal monetary policy", by E. Kara, *Research series*, June 2009.
- 167. "Back to the basics in banking? A micro-analysis of banking system stability", by O. De Jonghe, *Research series*, June 2009.
- 168. "Model misspecification, learning and the exchange rate disconnect puzzle", by V. Lewis and A. Markiewicz, *Research series*, July 2009.
- 169. "The use of fixed-term contracts and the labour adjustment in Belgium", by E. Dhyne and B. Mahy, Research series, July 2009.
- 170. "Analysis of business demography using markov chains An application to Belgian data", by F. Coppens and F. Verduyn, *Research series*, July 2009.
- 171. "A global assessment of the degree of price stickiness Results from the NBB business survey", by E. Dhyne, *Research series*, July 2009.
- 172. "Economic importance of the Belgian ports: Flemish maritime ports, Liège port complex and the port of Brussels Report 2007", by C. Mathys, *Document series*, July 2009.
- 173. "Evaluating a monetary business cycle model with unemployment for the euro area", by N. Groshenny, Research series, July 2009.
- 174. "How are firms' wages and prices linked: Survey evidence in Europe", by M. Druant, S. Fabiani and G. Kezdi, A. Lamo, F. Martins and R. Sabbatini, *Research series*, August 2009.
- 175. "Micro-data on nominal rigidity, inflation persistence and optimal monetary policy", by E. Kara, *Research series*, September 2009.
- 176. "On the origins of the BIS macro-prudential approach to financial stability: Alexandre Lamfalussy and financial fragility", by I. Maes, *Research series*, October 2009.
- 177. "Incentives and tranche retention in securitisation: A screening model", by I. Fender and J. Mitchell, Research series, October 2009.
- 178. "Optimal monetary policy and firm entry", by V. Lewis, Research series, October 2009.
- 179. "Staying, dropping, or switching: The impacts of bank mergers on small firms", by H. Degryse, N. Masschelein and J. Mitchell, *Research series*, October 2009.
- 180. "Inter-industry wage differentials: How much does rent sharing matter?", by Ph. Du Caju, F. Rycx and I. Tojerow, *Research series*, October 2009.
- 181. "Empirical evidence on the aggregate effects of anticipated and unanticipated US tax policy shocks", by K. Mertens and M. O. Ravn, *Research series*, November 2009.
- 182. "Downward nominal and real wage rigidity: Survey evidence from European firms", by J. Babecký, Ph. Du Caju, T. Kosma, M. Lawless, J. Messina and T. Rõõm, *Research series*, November 2009.
- 183. "The margins of labour cost adjustment: Survey evidence from European firms", by J. Babecký, Ph. Du Caju, T. Kosma, M. Lawless, J. Messina and T. Rõõm, *Research series*, November 2009.
- 184. "Discriminatory fees, coordination and investment in shared ATM networks" by S. Ferrari, *Research series*, January 2010.
- 185. "Self-fulfilling liquidity dry-ups", by F. Malherbe, Research series, March 2010.
- 186. "The development of monetary policy in the 20th century some reflections", by O. Issing, *Research series*, April 2010.

- 187. "Getting rid of Keynes? A survey of the history of macroeconomics from Keynes to Lucas and beyond", by M. De Vroey, *Research series*, April 2010.
- 188. "A century of macroeconomic and monetary thought at the National Bank of Belgium", by I. Maes, Research series, April 2010.
- 189. "Inter-industry wage differentials in EU countries: What do cross-country time-varying data add to the picture?", by Ph. Du Caju, G. Kátay, A. Lamo, D. Nicolitsas and S. Poelhekke, *Research series*, April 2010.
- 190. "What determines euro area bank CDS spreads?", by J. Annaert, M. De Ceuster, P. Van Roy and C. Vespro, *Research series*, May 2010.
- 191. "The incidence of nominal and real wage rigidity: An individual-based sectoral approach", by J. Messina, Ph. Du Caju, C. F. Duarte, N. L. Hansen, M. Izquierdo, *Research series*, June 2010.
- 192. "Economic importance of the Belgian ports: Flemish maritime ports, Liège port complex and the port of Brussels Report 2008", by C. Mathys, *Document series*, July 2010.
- 193. "Wages, labor or prices: how do firms react to shocks?", by E. Dhyne and M. Druant, *Research series*, July 2010.
- 194. "Trade with China and skill upgrading: Evidence from Belgian firm level data", by G. Mion, H. Vandenbussche, and L. Zhu, *Research series*, September 2010.
- 195. "Trade crisis? What trade crisis?", by K. Behrens, G. Corcos and G. Mion, *Research series*, September 2010.
- 196. "Trade and the global recession", by J. Eaton, S. Kortum, B. Neiman and J. Romalis, *Research series*, October 2010.
- 197. "Internationalization strategy and performance of small and medium sized enterprises", by J. Onkelinx and L. Sleuwaegen, *Research series*, October 2010.
- 198. "The internationalization process of firms: From exports to FDI?", by P. Conconi, A. Sapir and M. Zanardi, *Research series*, October 2010.
- 199. "Intermediaries in international trade: Direct versus indirect modes of export", by A. B. Bernard, M. Grazzi and C. Tomasi, *Research series*, October 2010.
- 200. "Trade in services: IT and task content", by A. Ariu and G. Mion, Research series, October 2010.
- 201. "The productivity and export spillovers of the internationalisation behaviour of Belgian firms", by M. Dumont, B. Merlevede, C. Piette and G. Rayp, *Research series*, October 2010.
- 202. "Market size, competition, and the product mix of exporters", by T. Mayer, M. J. Melitz and G. I. P. Ottaviano, *Research series*, October 2010.
- 203. "Multi-product exporters, carry-along trade and the margins of trade", by A. B. Bernard, I. Van Beveren and H. Vandenbussche, *Research series*, October 2010.
- 204. "Can Belgian firms cope with the Chinese dragon and the Asian tigers? The export performance of multiproduct firms on foreign markets" by F. Abraham and J. Van Hove, *Research series*, October 2010.
- 205. "Immigration, offshoring and American jobs", by G. I. P. Ottaviano, G. Peri and G. C. Wright, *Research series*, October 2010.
- 206. "The effects of internationalisation on domestic labour demand by skills: Firm-level evidence for Belgium", by L. Cuyvers, E. Dhyne, and R. Soeng, *Research series*, October 2010.
- 207. "Labour demand adjustment: Does foreign ownership matter?", by E. Dhyne, C. Fuss and C. Mathieu, *Research series*, October 2010.
- 208. "The Taylor principle and (in-)determinacy in a New Keynesian model with hiring frictions and skill loss", by A. Rannenberg, *Research series*, November 2010.